INSTRUCTIONS FOR COMPLETING THE MOTION FOR SERVICE BY PUBLICATION

HEADING

a. Choose the county in the drop down box below the first blank. This is where you are filing the Complaint or Petition.



b. Check the box next to what kind of case this is

NOTE: These checkboxes and names will NOT print on your completed form.




- i. In cases for Divorce:
 - Enter your name. You are the plaintiff.
 - 2. Enter your spouse's name. Your spouse is the defendant.

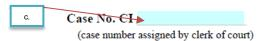


- ii. In cases for Emancipation:
- 1. Enter your name. You are the petitioner.

IN RE EMANCIPATION OF:




c. The clerk of the district court will give you a case number when you file the Complaint or Petition. You must include the case number on any papers you file.



BODY OF THE MOTION

i.

a. Print your name in each of the three blanks.



FINAL SIGNATURE

- a. Sign your name.
- b. Enter the date.
- c. Print your name.
- d. Enter your full street address.
- e. Enter your city, state, and ZIP code.
- f. Enter your telephone number, including the area code.
- g. Enter your email address, if any.

