

Problem-Solving Courts Quarterly Report:

Date Range: October 1 - December 31, 2022 (unless noted)

Race	# of Adults	# of Youths
American Indian or Alaskan Native	17	-
Asian or Pacific Islander	4	-
Black	80	-
Other	62	1
White	521	6
Unknown	-	-
Total	684	7

Current Population

December 31, 2022

In Referral Adults: 88 Youth: 0

Average Supervision Cost (FY22) In Program Adults: 684 Youth: 7

Adult - \$14.76 / day Youth - \$ 14.88 / day

Ethnicity	# of Adults	# of Youths
Hispanic Origin	88	1
Not of Hispanic Origin	596	6
Unknown	-	-
Total	684	7

18,382
Adult Drug Tests Collected

October-December 2022

69

Youth Drug Tests Collected

Access to Behavioral/Mental Health Services (Q4 2022)

Adult:

221 individuals accessed financial

assistance service dollars using

435 vouchers.

Total voucher amount:

\$ 530,354.47

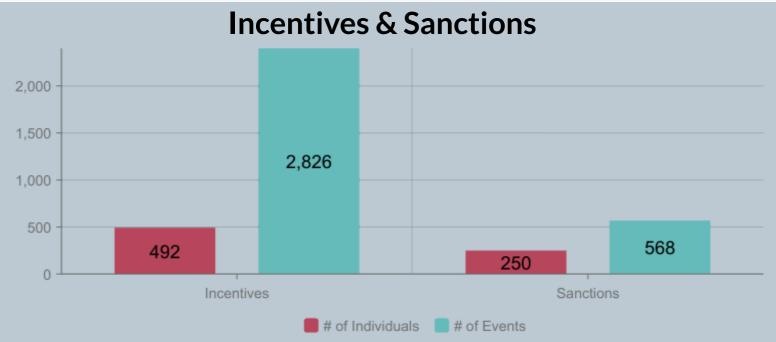
Youth:

6 individuals accessed financial assistance service dollars using

27 vouchers.

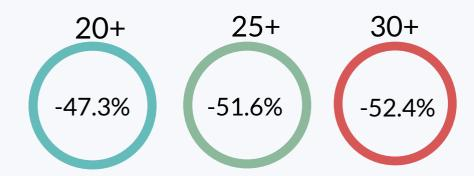
Total voucher amount:

\$42,683.64



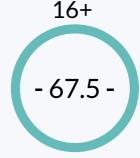
PSC Risk Reduction

Initial Risk score on 1st LS/CMI and decrease in the average LS/CMI score between a graduated adult's first and last assessment.






Initial Risk score on 1st YLS/CMI and decrease in the average YLS/CMI score between a graduated youth's first and last assessment.







Statewide Recidivism Rate - Adult Only



of individuals who were successfully released from Problem-Solving Court, were found responsible for another qualifying offense within 3 years of their release. This current recidivism rate is reported as of December 31, 2022.