NEBRASKA JUDICIAL BRANCH



Table of Contents

| Introduction | 1 |
|----------------------------------------------------------------------------------------------------------------------------|-----|
| Part (a) Juvenile Petitions and Adjudications | 2 |
| Part (b) Juveniles Prosecuted in Adult Criminal Court - Case Type | 4 |
| Part (b) Juveniles Prosecuted in Adult Criminal Court - Sentence | 6 |
| Part (c) Motions to Transfer Cases and Cases Transferred | 8 |
| Part (d) Juvenile Probation Activity - Youth | 12 |
| Part (d) Juvenile Probation - Risk Level and Length of Probation | 14 |
| Part (e) Juveniles Access to Counsel | 16 |
| Part (f) Juvenile Rates of Recidivism | 18 |
| District 1 | 23 |
| District 2 | 55 |
| District 3 | 85 |
| District 4 | 92 |
| District 5 | 99 |
| District 6 | 134 |
| District 7 | 165 |
| District 8 | 197 |
| District 9 | 230 |
| District 10 | 260 |
| District 11 | 293 |
| District 12 | 328 |
| Appendix I - Nebraska Revised Statute 24-1007 | 361 |
| Appendix II - Administrative Office of Probation | 362 |
| Appendix III - 8 1-1001 Uniform definitions of recidivism for Nebraska State Probation and Nebraska Problem-Solving Courts | 364 |

Introduction

The Nebraska Juvenile Justice System 2021 Statistical Annual Report meets the requirements of Nebraska Revised Statute § 24-1007 (2014). This report is compiled by the Administrative Office of the Courts and Probation (AOCP). The report contains statistics on juvenile justice (status offense and juvenile delinquency) cases and on juveniles prosecuted in the adult court system. A status offense is an act that is prohibited because of the juvenile status of the person, but is not illegal if committed by an adult. Juvenile delinquency cases involve a violation of a law applicable regardless of juvenile or adult status. This report provides statistical information on juveniles in the justice system. The data presented show caseload statistics by case type, geography and demographics.

The data in this report was extracted from the Supreme Court's Judicial User System to Improve Court Efficiency (JUSTICE), a case-based data storage system comprised of clerk entries of information from relevant court documents. Tables with court data report statistics on cases for youth ages 17 and under at the time of the offense. The Part (d) Juvenile Probation Activity tables are provided from the case management system, Nebraska Probation Application for Community Safety (NPACS). These tables report activity for juveniles ages 18 and under receiving probation supervision in the year.

The report contains a statewide section and 12 judicial district sections. Each district section has district summary tables followed by county data for that judicial district. If there is no data for a county, that county is not included in the table. All geographic tables include demographic statistics by age, sex and race/ethnicity if there is data for that group. If not expressly written on trial court forms, age, sex and/or race/ethnicity may be unknown to court personnel responsible for JUSTICE data entry and will be included as "Unknown" in this report.

For the majority of the report, age demographic groupings are based on the age of the juvenile at the time of the offense. Exceptions are noted in the report. Age groups used in this report are: 10 & Under; 11-13; 14-15; 16; and 17 and are based on Nebraska Revised Statutes 43-246.01 and 43-247 regarding allowable ages in juvenile court jurisdiction.

The number of "Unknown" demographics are not included in the percentage calculation in tables where percentages are calculated for demographic groups as a percentage of the total. This allows the "valid" percent to be displayed where demographics are known. In these instances, the percent column remains blank for the "Unknown" category. The "Unknown" group will have a percent value in tables where the percentage is calculated using the total cases for the demographic group.

Part (a) Juvenile Petitions and Adjudications

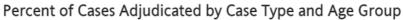
Nebraska Revised Statute 24-1007 (a) Juveniles prosecuted in juvenile court under subdivision (1), (2), (3)(b), or (4) of section 43-247, including the total number of filings and adjudications.

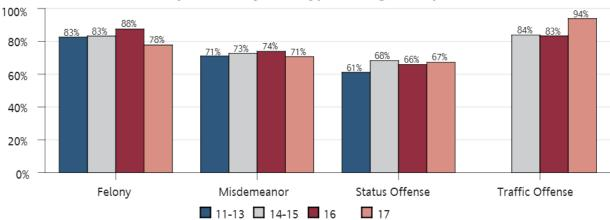
The Juvenile Petitions and Adjudications tables report the number of new juvenile filings and corresponding percent of adjudications by case type and demographic group for cases filed in 2021. The data consists of both county court and separate juvenile court cases. Only the most serious offense is counted for cases with multiple offenses, pleas or findings. Cases are counted petitions filed statewide, in the Adjudicated column if at least one offense was adjudicated. Supplemental petitions are not included in this data set. Age is reported as the age of the juvenile at the time of the offense. Cases filed in 2021 may not have reached the adjudication stage of proceedings. Juvenile cases where the age is unknown, if any, are included in the report.

Out of 3,190 juvenile there are 2,333 (73%) adjudications in 2021.

| | | | | Juven | ile Petit | tions and | d Adjudi | cation | by Case | Type Sta | atewide | <u>:</u> | | | | |
|--------------------|------------|---------|------------------|-----------------------|-----------|------------------|-----------------------|---------|------------------|-----------------------|---------|------------------|-----------------------|---------|------------------|-----------------------|
| Demo- | | Tra | affic Offe | ense | St | atus Offe | nse | М | isdemea | nor | | Felony | | | Total | |
| graphic | Cohort | Filings | Adjudi- cated | % Adjudi- cated | Filings | Adjudi- cated | % Adjudi- cated | Filings | Adjudi- cated | % Adjudi- cated | Filings | Adjudi- cated | % Adjudi- cated | Filings | Adjudi- cated | % Adjudi- cated |
| | 11-13 | 0 | 0 | 0% | 108 | 66 | 61% | 287 | 204 | 71% | 69 | 57 | 83% | 464 | 327 | 70% |
| Age | 14-15 | 31 | 26 | 84% | 211 | 144 | 68% | 705 | 512 | 73% | 173 | 144 | 83% | 1,120 | 826 | 74% |
| Group | 16 | 24 | 20 | 83% | 135 | 89 | 66% | 536 | 396 | 74% | 112 | 98 | 88% | 807 | 603 | 75% |
| | 17 | 33 | 31 | 94% | 64 | 43 | 67% | 603 | 426 | 71% | 99 | 77 | 78% | 799 | 577 | 72% |
| | Female | 24 | 19 | 79% | 251 | 162 | 65% | 667 | 479 | 72% | 88 | 69 | 78% | 1,030 | 729 | 71% |
| Sex | Male | 46 | 41 | 89% | 251 | 168 | 67% | 1,404 | 1,019 | 73% | 354 | 298 | 84% | 2,055 | 1,526 | 74% |
| | Unknown | 18 | 17 | 94% | 16 | 12 | 75% | 60 | 40 | 67% | 11 | 9 | 82% | 105 | 78 | 74% |
| | Am. Indian | 2 | 2 | 100% | 12 | 9 | 75% | 57 | 44 | 77% | 12 | 8 | 67% | 83 | 63 | 76% |
| | Asian/P.I. | 0 | 0 | 0% | 1 | 0 | 0% | 15 | 12 | 80% | 8 | 7 | 88% | 24 | 19 | 79% |
| | Black | 5 | 5 | 100% | 43 | 24 | 56% | 232 | 146 | 63% | 95 | 76 | 80% | 375 | 251 | 67% |
| Race/ Ethnicity | Hispanic | 15 | 15 | 100% | 69 | 50 | 72% | 246 | 190 | 77% | 47 | 37 | 79% | 377 | 292 | 77% |
| Lumenty | White | 50 | 41 | 82% | 182 | 115 | 63% | 890 | 638 | 72% | 144 | 124 | 86% | 1,266 | 918 | 73% |
| | Other | 0 | 0 | 0% | 2 | 1 | 50% | 7 | 4 | 57% | 4 | 3 | 75% | 13 | 8 | 62% |
| | Unknown | 16 | 14 | 88% | 209 | 143 | 68% | 684 | 504 | 74% | 143 | 121 | 85% | 1,052 | 782 | 74% |
| Total Cas | es | 88 | 77 | 88% | 518 | 342 | 66% | 2,131 | 1,538 | 72% | 453 | 376 | 83% | 3,190 | 2,333 | 73% |

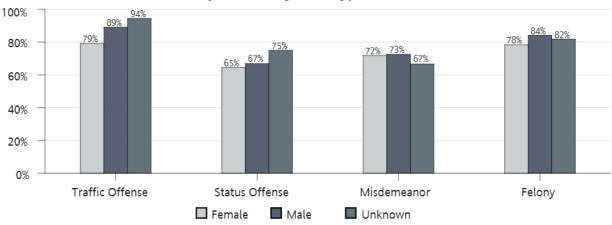
Age Group





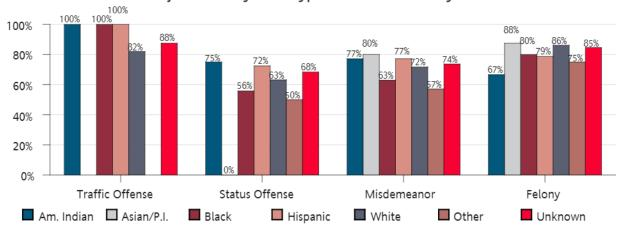
Sex

Percent of Cases Adjudicated by Case Type and Sex



Race/Ethnicity

Percent of Cases Adjudicated by Case Type and Race/Ethnicity



Part (b) Juveniles Prosecuted in Adult Criminal Court - Case Type

Nebraska Revised Statute 24-1007 (b) Juveniles prosecuted in adult criminal court for felonies, misdemeanors, and traffic offenses. The information shall include juveniles sentenced to terms in adult jails and prisons and juveniles placed on adult probation.

Juveniles Prosecuted in Adult Criminal Court tables include criminal and traffic cases in county court and criminal cases in district court that reached the point of sentencing in 2021. Cases with multiple charges are counted once per case and reported as the most severe offense. Cases for juveniles ages 13 and below must be filed and stay in juvenile court. Exceptions are some traffic case types where the county attorney has the option to file in criminal or juvenile court and

Of the 220 distinct cases of juveniles prosecuted in adult criminal court, 22% are traffic cases, 42% are misdemeanor cases, and 36% are felonies.

instances where the offense was discovered after the juvenile was an adult. Therefore, the vast majority of juvenile cases appearing in adult criminal court data are for ages 14 through 17 at the time of the offense.

| | | | Juveniles | Prosecuted in Ad St | lult Criminal C atewide | Court by Case Typ | e | | |
|----------------|---------------|-----------|-----------|------------------------|----------------------------|--------------------|-----------------|--------------------|-----------------|
| Demographic | Cohort | Number of | % of | Traff | ic | Misdeme | eanor | Felor | ny |
| | | Cases | Total | Number of Cases | % of Cohort* | Number of Cases | % of Cohort* | Number of Cases | % of Cohort* |
| Age Group | 14-15 | 24 | 10% | 9 | 38% | 2 | 8% | 13 | 54% |
| | 16 | 65 | 28% | 20 | 31% | 25 | 38% | 20 | 31% |
| | 17 | 143 | 62% | 20 | 14% | 73 | 51% | 50 | 35% |
| Race/Ethnicity | Am. Indian | 2 | 1% | 0 | - | 1 | 50% | 1 | 50% |
| | Asian/P.I. | 2 | 1% | 0 | - | 1 | 50% | 1 | 50% |
| | Black | 52 | 25% | 5 | 10% | 18 | 35% | 29 | 56% |
| | Hispanic | 55 | 27% | 13 | 24% | 18 | 33% | 24 | 44% |
| | White | 94 | 45% | 27 | 29% | 48 | 51% | 19 | 20% |
| | Other | 2 | 1% | 1 | 50% | 1 | 50% | 0 | - |
| | Unknown | 25 | - | 3 | - | 13 | - | 9 | - |
| Sex | Female | 52 | 23% | 25 | 48% | 25 | 48% | 2 | 4% |
| | Male | 174 | 77% | 24 | 14% | 71 | 41% | 79 | 45% |
| | Unknown | 6 | - | 0 | - | 4 | - | 2 | - |
| Total Cases | | 232 | 100% | 49 | 21% | 100 | 43% | 83 | 36% |

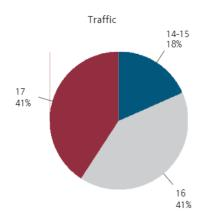
^{*}The percent of total cases by demographic is calculated using the valid percent (does not include cases with unknown sex or unknown race/ethnicity).

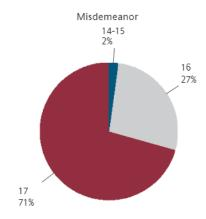
Age Group

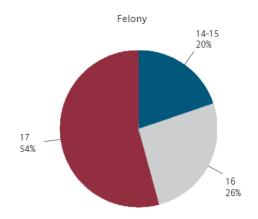
Juveniles in Adult Criminal Court by Age Group

Juveniles in Adult Criminal Court by Age Group

Juveniles in Adult Criminal Court by Age Group





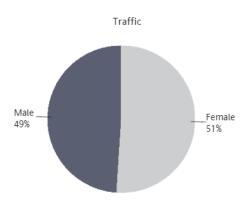


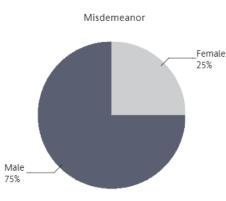
Sex

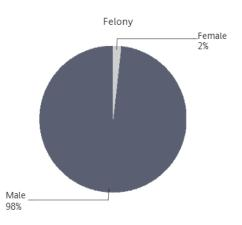
Juveniles in Adult Criminal Court by Sex

Juveniles in Adult Criminal Court by Sex

Juveniles in Adult Criminal Court by Sex

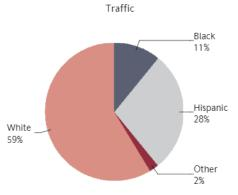


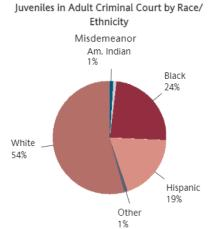


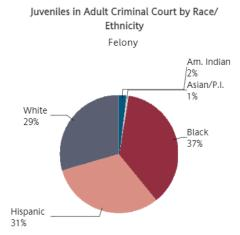


Race/Ethnicity

Juveniles in Adult Criminal Court by Race/ Ethnicity







Part (b) Juveniles Prosecuted in Adult Criminal Court - Sentence

Nebraska Revised Statute 24-1007 (b) Juveniles prosecuted in adult criminal court for felonies, misdemeanors, and traffic offenses. The information shall include juveniles sentenced to terms in adult jails and prisons and juveniles placed on adult probation.

Juveniles Prosecuted in Adult Criminal Court tables include criminal and traffic cases in county court and criminal cases in district court that reached the point of sentencing in 2021. All sentencing types are included where multiple sentencing types occur within a case (ex. probation/jail). Youth who are sentenced to probation in Adult Court are supervised by Adult Probation. Average age at judgment is the mean calculated for each cohort at the time of their judgment date.

Of the 220 distinct cases prosecuted in adult criminal court, 64% were sentenced to probation, 20% to jail and 21% to prison.

| | | | J | uveniles Pro | secuted in A | dult Crim Statewide | | y Sentencin _ę | 5 | | | |
|----------------|---------------|-----------|-------|--------------------------------|--------------------|------------------------|--------------------------------|--------------------------|-----------------|--------------------------------|--------------------|-----------------|
| Demographic | Cohort | Number of | % of | | Probation | | | Jail | | | Prison | |
| | | Cases | Total | Average Age at Judgement | Number of Cases | % of Cohort* | Average Age at Judgement | Number of Cases | % of Cohort* | Average Age at Judgement | Number of Cases | % of Cohort* |
| Age at Offense | 14-15 | 24 | 10% | 18 | 12 | 50% | 18 | 3 | 12% | 18 | 9 | 38% |
| | 16 | 65 | 28% | 17 | 46 | 71% | 17 | 5 | 8% | 17 | 14 | 22% |
| | 17 | 143 | 62% | 18 | 83 | 58% | 18 | 35 | 24% | 18 | 25 | 17% |
| Race/Ethnicity | Am. Indian | 2 | 1% | - | 0 | - | 19 | 1 | 50% | 19 | 1 | 50% |
| | Asian/P.I. | 2 | 1% | 17 | 1 | 50% | 17 | 1 | 50% | - | 0 | - |
| | Black | 52 | 25% | 18 | 21 | 40% | 18 | 14 | 27% | 18 | 17 | 33% |
| | Hispanic | 55 | 27% | 18 | 36 | 65% | 18 | 8 | 15% | 18 | 11 | 20% |
| | White | 94 | 45% | 17 | 68 | 72% | 17 | 12 | 13% | 17 | 14 | 15% |
| | Other | 2 | 1% | 16 | 2 | 100% | - | 0 | - | - | 0 | - |
| | Unknown | 25 | - | 18 | 13 | - | 18 | 7 | - | 18 | 5 | - |
| Sex | Female | 52 | 23% | 17 | 43 | 83% | 17 | 8 | 15% | 17 | 1 | 2% |
| | Male | 174 | 77% | 18 | 97 | 56% | 18 | 31 | 18% | 18 | 46 | 26% |
| | Unknown | 6 | - | 19 | 1 | - | 19 | 4 | - | 19 | 1 | - |
| | | | | | | | | | | | | |

^{*}The percent of total cases by demographic is calculated using the valid percent (does not include cases with unknown sex or unknown race/ethnicity).

61%

18

43

19%

18

48

21%

141

Total Cases

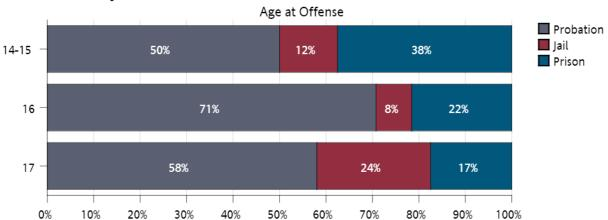
232

100%

18

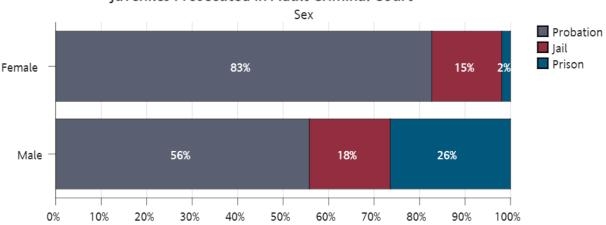
Age Group

Juveniles Prosecuted in Adult Criminal Court



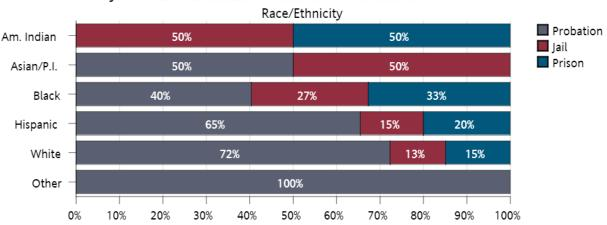
Sex

Juveniles Prosecuted in Adult Criminal Court



Race/Ethnicity

Juveniles Prosecuted in Adult Criminal Court



Part (c) Motions to Transfer Cases and Cases Transferred

Nebraska Revised Statute 24-1007 (c) The number of motions to transfer and the number of cases transferred to adult court from juvenile court and from adult criminal court to juvenile court.

The data represents motions to transfer filed in 2021 and transfers between court jurisdiction which occurred in 2021. Therefore, the exact same set of cases may not be represented in both columns. There can be multiple motions to transfer within a single case which, if filed in the same calendar year, would all be included in the counts below. Some cases may have a motion to transfer, but no transfer actually occurs or it occurs in a subsequent year. Transfers occur once per case.

| | Motio | ns to Tra | | Cases and tatewide | Cases | Transfer | red | | |
|----------------|-------------|---------------------------|---------------|-----------------------|---------------|---------------------------|---------------|-------------|---------------|
| | Juvenile Co | ourt to Adu | ılt Cour | t | | Adult (| Court to | Juvenile Co | ourt |
| Demographic | Age | Motions to Transfer | % of Total | Transfers | % of Total | Motions to Transfer | % of Total | Transfers | % of Total |
| | 11-13 | 0 | - | 0 | - | 2 | 2% | 0 | - |
| A == C == | 14-15 | 5 | 16% | 0 | - | 16 | 17% | 23 | 32% |
| Age Group | 16 | 6 | 19% | 0 | - | 26 | 28% | 17 | 24% |
| | 17 | 21 | 66% | 1 | 100% | 49 | 53% | 32 | 44% |
| | Female | 5 | 16% | 1 | 100% | 13 | 15% | 27 | 38% |
| Sex | Male | 27 | 84% | 0 | - | 75 | 85% | 44 | 62% |
| | Unknown | 0 | ı | 0 | - | 5 | - | 1 | - |
| | Am. Indian | 0 | ı | 0 | - | 2 | 2% | 3 | 5% |
| | Asian/P.I. | 1 | 6% | 0 | - | 2 | 2% | 0 | - |
| D /Ftl : - : t | Black | 5 | 28% | 0 | - | 29 | 35% | 5 | 8% |
| Race/Ethnicity | Hispanic | 4 | 22% | 0 | - | 23 | 28% | 16 | 25% |
| | White | 8 | 44% | 1 | 100% | 26 | 32% | 40 | 62% |
| | Unknown | 14 | - | 0 | - | 11 | - | 8 | - |
| Total Cases | | 32 | - | 1 | - | 93 | - | 72 | - |

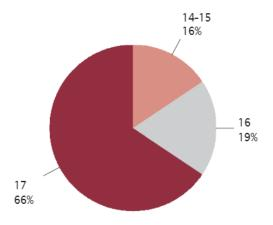
^{*}The percent of total cases by demographic is calculated using the valid percent within demographic (does not include cases with unknown sex or unknown race/ethnicity).

In juvenile court there were 32 motions to transfer to adult court filed in 2021, and 1 cases transferred to adult court. Adult court had 93 motions to transfer to juvenile court filed, and 72 transfers to juvenile court in the year.

Age Group

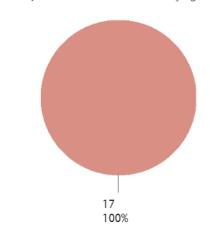
Motions to Transfer

From Juvenile Court to Adult Court by Age Group



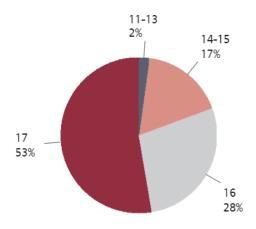
Transfers

From Juvenile Court to Adult Court by Age Group



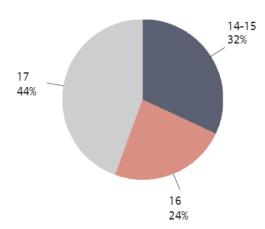
Motions to Transfer

From Adult Court to Juvenile Court by Age Group



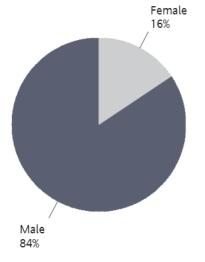
Transfers

From Adult Court to Juvenile Court by Age Group

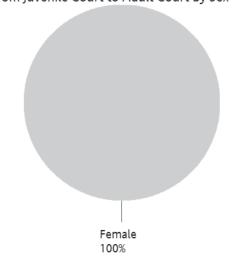


Motions to Transfer

From Juvenile Court to Adult Court by Sex

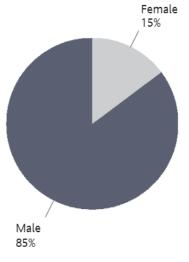


TransfersFrom Juvenile Court to Adult Court by Sex

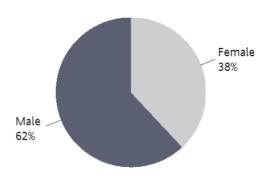


Motions to Transfer

From Adult Court to Juvenile Court by Sex



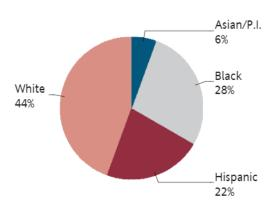
TransfersFrom Adult Court to Juvenile Court by Sex



Race/Ethnicity

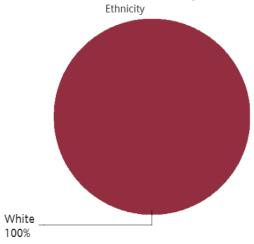
Motions to Transfer

From Juvenile Court to Adult Court by Race/ Ethnicity



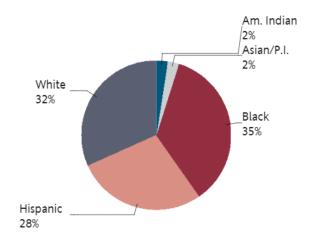
Transfer

From Juvenile Court to Adult Court by Race/



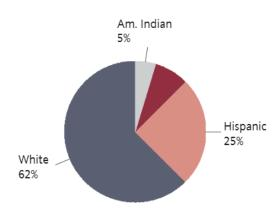
Motions to Transfer

From Adult Court to Juvenile Court by Race/ Ethnicity



Transfers

From Adult Court to Juvenile Court by Race/ Ethnicity



Part (d) Juvenile Probation Activity - Youth

Nebraska Revised Statute 24-1007 (d) Juveniles placed on juvenile probation, the number of juveniles on probation in out-of-home care, the number of juveniles completing probation, the number of motions to revoke probation and probation revocations, and the average length of time on probation.

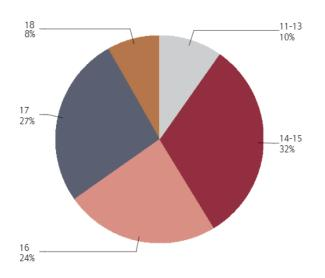
The Juvenile Probation Activity - Youth data is provided from the case management system, Nebraska Probation Application for Community Safety (NPACS). The table reports the number and percent of youth with various activity during the year. Youth are counted once in each category, regardless of the number of out-of-home placements, motions to revoke, or cases they may have in the year. Age groups are calculated specific to the activity as footnoted.

| | | | | | e Probatio atewide Y | | | | | | |
|-------------|-----------------|---------------|---------------|-----------------|-------------------------|---------------|---------------|---------------|---------------|-------|---------------|
| Demographic | Cohort | Place Prob | | Out-of Place | | Motions t | o Revoke | Probation | Revoked | Relea | |
| | | # of Youth | % of Total | # of Youth | % of Total | # of Youth | % of Total | # of Youth | % of Total | | % of Total |
| Age Group | 11-13 | 195 | 10% | 47 | 8% | 37 | 4% | 1 | 17% | 54 | 3% |
| | 14-15 | 630 | 32% | 191 | 34% | 249 | 27% | 1 | 17% | 300 | 19% |
| | 16 | 472 | 24% | 139 | 25% | 228 | 25% | 1 | 17% | 320 | 20% |
| | 17 | 522 | 26% | 143 | 25% | 263 | 29% | 2 | 33% | 460 | 29% |
| | 18 | 162 | 8% | 42 | 7% | 131 | 14% | 1 | 17% | 453 | 29% |
| Sex | Female | 625 | 32% | 165 | 29% | 285 | 31% | 3 | 50% | 515 | 32% |
| | Male | 1,356 | 68% | 397 | 71% | 623 | 69% | 3 | 50% | 1,072 | 68% |
| Race | Am. Indian | 113 | 6% | 47 | 8% | 56 | 6% | 2 | 33% | 73 | 5% |
| | Asian/P.I. | 25 | 1% | 13 | 2% | 15 | 2% | 0 | - | 14 | 1% |
| | Black | 325 | 16% | 160 | 28% | 150 | 17% | 0 | - | 240 | 15% |
| | White | 1,205 | 61% | 267 | 48% | 551 | 61% | 3 | 50% | 999 | 63% |
| | Other | 313 | 16% | 75 | 13% | 136 | 15% | 1 | 17% | 261 | 16% |
| Ethnicity | Hispanic | 526 | 27% | 120 | 21% | 276 | 30% | 0 | - | 414 | 26% |
| | Not Hispanic | 1,455 | 73% | 442 | 79% | 632 | 70% | 6 | 100% | 1,173 | 74% |
| Total Youth | | 1,981 | 100% | 562 | 100% | 908 | 100% | 6 | 100% | 1,587 | 100% |

^{1.} Age at which the probation term began. 2. Age at the first admission to out-of-home placement. 3. Age as of the file date for motion to revoke. 4. Age as of the disposition date for motion to revoke. 5. Age as of the disposition date for motion.

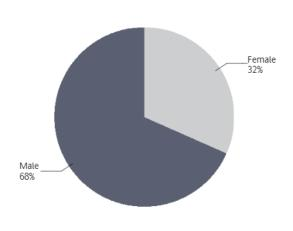
Age Group

Youth Placed on Probation by Age



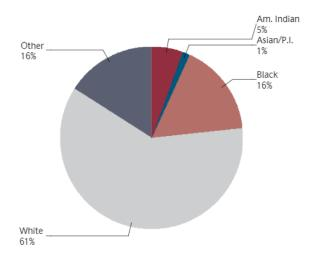
Sex

Youth Placed on Probation by Sex



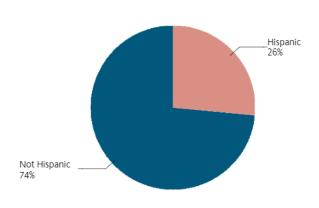
Race

Youth Placed on Probation by Race



Ethnicity

Youth Placed on Probation by Ethnicity



Part (d) Juvenile Probation - Risk Level and Length of Probation

Nebraska Revised Statute 24-1007 (d) Juveniles placed on juvenile probation, the number of juveniles on probation in out-of-home care, the number of juveniles completing probation, the number of motions to revoke probation and probation revocations, and the average length of time on probation.

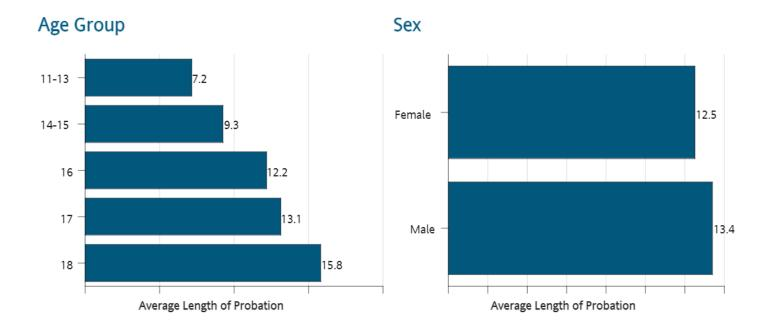
Youth Level of Service/Case Management Inventory (YLS/CMI) is an assessment tool used to systematically measure risk for recidivism and appropriate supervision intensity for youth on probation. The following table shows the classification results for two populations. The first is the classification for youth starting probation in 2021, the second population are youth discharged from probation in 2021. Average length of probation is only calculated for youth discharged from probation. Youth that are assessed at low or moderate low risk are matched to Juvenile Community-Based Resource (JCBR) supervision and those assessed at high or moderate high risk are matched to Juvenile Community-Based Intervention (JCBI) supervision intensity.

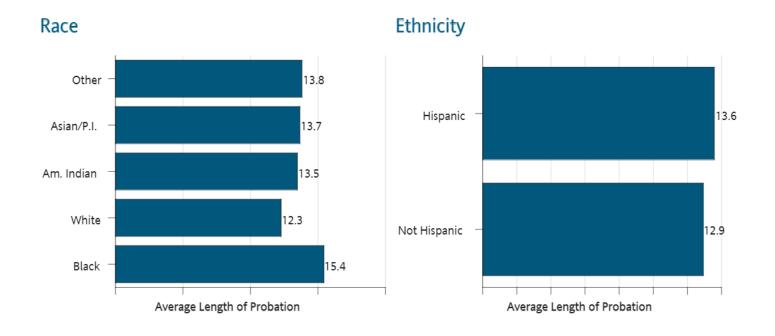
| | | Youth Ris | sk Leve | els and Ler | igth of | Probation | | |
|------------------|--------------|----------------------------------|---------------|----------------------------------|------------------|--------------------|----------------|---------------------|
| | | Youth Sta Probati | _ | Youth | Discha Probat | rged from ion | _ | e Length obation |
| Demo- graphic | Cohort | JCBR/ Low/ Moderate Low | JCBI/ High | JCBR/ Low/ Moderate Low | JCBI/ High | No Assessment** | Total Youth | Months |
| | 11-13 | 62 | 197 | 41 | 37 | 7 | 85 | 7.2 |
| | 14-15 | 166 | 509 | 214 | 178 | 11 | 403 | 9.3 |
| Age Group | 16 | 117 | 298 | 235 | 206 | 15 | 456 | 12.2 |
| | 17 | 121 | 269 | 378 | 334 | 28 | 740 | 13.1 |
| | 18 | 42 | 52 | 384 | 450 | 17 | 851 | 15.8 |
| Sex | Female | 130 | 474 | 379 | 361 | 34 | 774 | 12.5 |
| Sex | Male | 378 | 851 | 873 | 844 | 44 | 1,761 | 13.4 |
| | Am. Indian | 32 | 74 | 61 | 66 | 1 | 128 | 13.5 |
| | Black | 50 | 227 | 178 | 229 | 14 | 421 | 15.4 |
| Race | Other | 73 | 216 | 221 | 213 | 15 | 449 | 13.8 |
| | White | 348 | 791 | 782 | 687 | 45 | 1,514 | 12.3 |
| | Asian/P.I. | 5 | 17 | 10 | 10 | 3 | 23 | 13.7 |
| Falousi olia. | Hispanic | 135 | 361 | 355 | 332 | 23 | 710 | 13.6 |
| Ethnicity | Not Hispanic | 373 | 964 | 897 | 873 | 55 | 1,825 | 12.9 |
| Total | | 508 | 1,325 | 1,252 | 1,205 | 78 | 2,535 | 13.1 |

The Juvenile Court's jurisdicition terminates at the age of majority. The age group for 18 year olds average length of probation includes 18 and 19 year olds.

Of the 2,535 youth exiting probation in 2021, the average length of probation is 13.1 months.

^{**} No YLS/CMI assessment completed prior to termination of probation due to a brief probation term or successful completion of pre-dispositional services. 1 Age at which probation term began. 2 Age as of the disposition date for discharge from probation 3 Age as of the disposition date for discharge from probation





Part (e) Juveniles Access to Counsel

Nebraska Revised Statute 24-1007 (e) juveniles with and without access to counsel in juvenile and adult court, both appointed and retained.

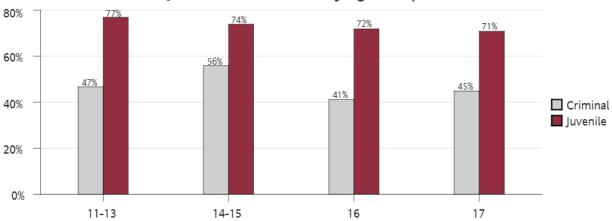
The Juveniles Access to Counsel table displays the percent of juveniles represented by an attorney in criminal cases from county court and district court and juvenile cases from county court and separate juvenile court. Data includes new cases filed and cases transfered from one county to another during calendar year 2021. Cases filed in 2021 may not have reached the sentencing/adjudication stage of proceedings. Cases for juveniles ages 13 and below must be filed and stay in juvenile court. Exceptions are some traffic case types where the county attorney has the option to file in criminal or juvenile court and instances where the offense was discovered after the juvenile was an adult. Therefore, the vast majority of juvenile cases appearing in adult criminal court data are for ages 14 through 17 at the time of the offense. Additionally, criminal court cases include traffic offenses. Age is reported as the age of the juvenile at the time of the offense.

Fewer than half (45%) of the juvenile cases in criminal court are represented by an attorney, while over three fourths (73%) of cases in juvenile court have representation.

| | | | Juvenile : | Access to Statewid | | el | | | |
|----------------|------------|-------------------------------------|-------------------------|-----------------------|-------------------|-------------------------------------|-------------------------|-------------------|-------------------|
| | | | Criminal C | ourt Cases | | | Juvenile C | ourt Cases | |
| Demographic | Cohort | Total Criminal Court Cases | # Without Counsel | # With Counsel | % With Counsel | Total Juvenile Court Cases | # Without Counsel | # With Counsel | % With Counsel |
| | 11-13 | 15 | 8 | 7 | 47% | 693 | 160 | 533 | 77% |
| A = 0 C = 0 | 14-15 | 93 | 41 | 52 | 56% | 1,728 | 451 | 1,277 | 74% |
| Age Group | 16 | 306 | 180 | 126 | 41% | 1,223 | 344 | 879 | 72% |
| | 17 | 593 | 327 | 266 | 45% | 1,161 | 339 | 822 | 71% |
| | Female | 219 | 136 | 83 | 38% | 1,494 | 462 | 1,032 | 69% |
| Sex | Male | 739 | 396 | 343 | 46% | 3,103 | 774 | 2,329 | 75% |
| | Unknown | 49 | 24 | 25 | 51% | 208 | 58 | 150 | 72% |
| | Am. Indian | 11 | 10 | 1 | 9% | 115 | 37 | 78 | 68% |
| | Asian/P.I. | 19 | 9 | 10 | 53% | 36 | 3 | 33 | 92% |
| | Black | 174 | 65 | 109 | 63% | 700 | 53 | 647 | 92% |
| Race/Ethnicity | Hispanic | 236 | 124 | 112 | 47% | 575 | 184 | 391 | 68% |
| | White | 460 | 293 | 167 | 36% | 1,715 | 573 | 1,142 | 67% |
| | Other | 4 | 2 | 2 | 50% | 22 | 5 | 17 | 77% |
| | Unknown | 103 | 53 | 50 | 49% | 1,642 | 439 | 1,203 | 73% |
| Total Cases | | 1,007 | 556 | 451 | 45% | 4,805 | 1,294 | 3,511 | 73% |

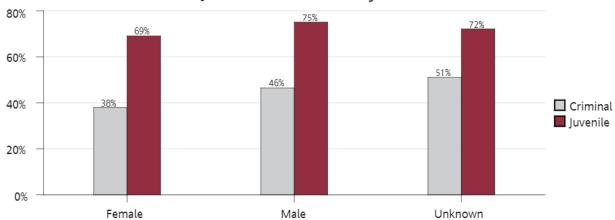
Age Group

Percent of Juveniles With Counsel by Age Group



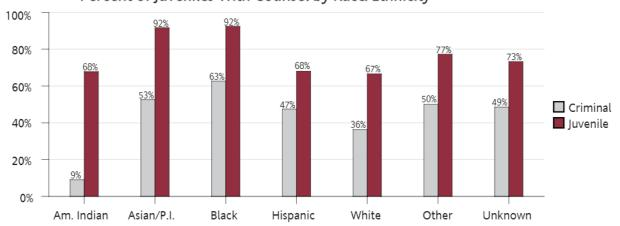
Sex

Percent of Juveniles With Counsel by Sex



Race/Ethnicity

Percent of Juveniles With Counsel by Race/Ethnicity



Part (f) Juvenile Rates of Recidivism

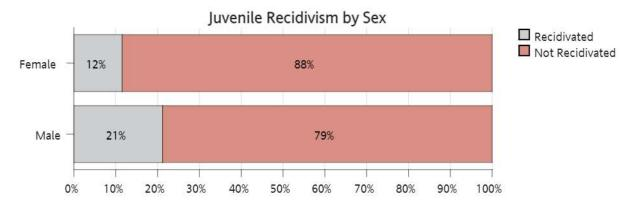
Nebraska Revised Statute 24-1007 (f) Rates of recidivism.

The recidivism table is based on probation youth that were successfully discharged in 2020 and whether or not the youth received a new adjudication and/or adult conviction within one year of their probation discharge date (2021). See Appendix III § 1-1001 for uniform definitions of recidivism for Nebraska State Probation and Nebraska Problem-Solving Courts. Probation youth recidivism is counted once per youth with the most serious offense reported.

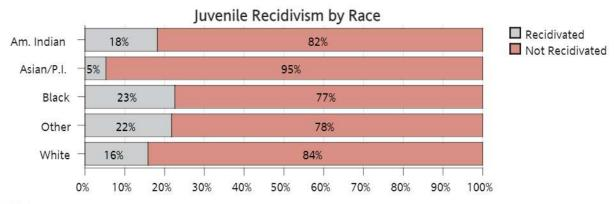
Juvenile Recidivism Rates

| Demographic | Cohort | Recidivated | Not Recidivated | Percent Recidivated |
|--------------------------|--------------|-------------|--------------------|------------------------|
| Sex | Female | 67 | 514 | 11.5% |
| | Male | 226 | 840 | 21.2% |
| Ethnicity | Not Hispanic | 202 | 1,018 | 16.6% |
| | Hispanic | 91 | 336 | 21.3% |
| Race | Asian/P.I. | 1 | 18 | 5.3% |
| | Other | 59 | 212 | 21.8% |
| | Black | 54 | 185 | 22.6% |
| | White | 165 | 876 | 15.9% |
| | Am. Indian | 14 | 63 | 18.2% |
| Overall State Recidivism | | 293 | 1,354 | 17.8% |

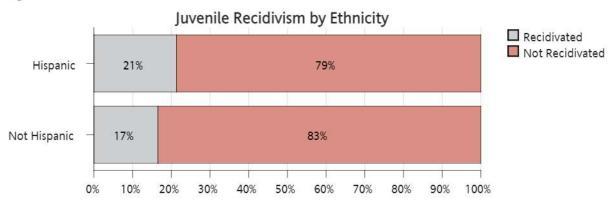
Sex



Race



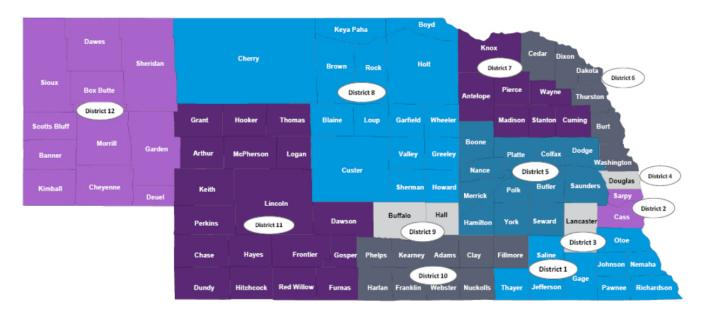
Ethnicity



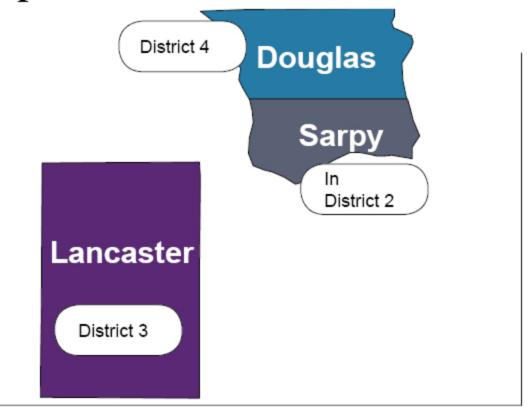
District Sections

The report includes data from both adult and juvenile case types, from all of the Nebraska county courts, district courts and separate juvenile courts statewide. Lancaster, Douglas and Sarpy counties hear juvenile cases in a separate juvenile court. All other counties hear juvenile cases in county courts. Where data in the report is broken out into districts, it is reported by districts as shown below.

Nebraska County Court Districts



Separate Juvenile Courts



Nebraska Revised Statute 43-2,111

Each county of this state having a population of seventy-five thousand or more inhabitants shall constitute a separate juvenile court judicial district. There shall be established in each such juvenile court judicial district of this state a separate juvenile court whenever the establishment thereof shall be authorized by a majority of the electors of any such county voting thereon. The court so established shall be a court of record.

District 1

Part (a) Juvenile Petitions and Adjudications

Nebraska Revised Statute 24-1007 (a) Juveniles prosecuted in juvenile court under subdivision (1), (2), (3)(b), or (4) of section 43-247, including the total number of filings and adjudications.

The Juvenile Petitions and Adjudications tables report the number of new juvenile cases and corresponding percent of adjudications by case type and demographic group for cases filed in 2021. The data consists of both county court and separate juvenile court cases. Only the most serious offense is counted for cases with multiple charges, pleas or findings. Cases are counted in the Admit column if at least one charge was admitted to in court. Supplemental petitions are not included in this data set. Cases filed in 2021 may not have reached the adjudication stage of proceedings. Juvenile cases where the age is unknown, if any, are included in the report.

| | | | Juven | ile Peti | tions a | nd Adju Distri | | n by C | ase Typ | e | | | |
|--------------------|----------|---------|------------------|-----------------------|---------|-------------------|-----------------------|---------|------------------|-----------------------|---------|------------------|-----------------------|
| | | Tra | affic Offe | nse | St | atus Offe | nse | M | isdemea | nor | | Felony | |
| Demo- graphic | Cohort | Filings | Adjudi- cated | % Adjudi- cated | Filings | Adjudi- cated | % Adjudi- cated | Filings | Adjudi- cated | % Adjudi- cated | Filings | Adjudi- cated | % Adjudi- cated |
| | 14-15 | 2 | 1 | 50% | 8 | 5 | 62% | 41 | 32 | 78% | 6 | 5 | 83% |
| Age Group | 16 | 1 | 0 | 0% | 13 | 8 | 62% | 20 | 17 | 85% | 4 | 4 | 100% |
| Croup | 17 | 4 | 3 | 75% | 6 | 3 | 50% | 17 | 15 | 88% | 3 | 3 | 100% |
| | Female | 5 | 3 | 60% | 13 | 9 | 69% | 24 | 20 | 83% | 2 | 2 | 100% |
| Sex | Male | 2 | 1 | 50% | 12 | 6 | 50% | 54 | 44 | 81% | 11 | 10 | 91% |
| | Unknown | 0 | 0 | 0% | 2 | 1 | 50% | 0 | 0 | 0% | 0 | 0 | 0% |
| | Black | 0 | 0 | 0% | 0 | 0 | 0% | 2 | 2 | 100% | 1 | 1 | 100% |
| | Hispanic | 3 | 3 | 100% | 5 | 2 | 40% | 14 | 12 | 86% | 0 | 0 | 0% |
| Race/ Ethnicity | White | 4 | 1 | 25% | 8 | 3 | 38% | 31 | 26 | 84% | 3 | 3 | 100% |
| zermierty | Other | 0 | 0 | 0% | 0 | 0 | 0% | 1 | 1 | 100% | 0 | 0 | 0% |
| | Unknown | 0 | 0 | 0% | 14 | 11 | 79% | 30 | 23 | 77% | 9 | 8 | 89% |
| District Tot | tal | 7 | 4 | 57% | 27 | 16 | 59% | 78 | 64 | 82% | 13 | 12 | 92% |

| | | | Ju | uvenile (| | nd Adju | | | e Type, | | | | |
|----------------|--------------|---------|------------------|-----------------------|---------|------------------|-----------------------|---------|------------------|-----------------------|---------|------------------|-----------------------|
| | | Tr | raffic Offe | nse | St | tatus Offe | nse | N | 1isdemear | nor | | Felony | |
| County | Age Group | Filings | Adjudi- cated | % Adjudi- cated |
| | 14-15 | 0 | 0 | 0% | 4 | 4 | 100% | 9 | 4 | 44% | 3 | 2 | 67% |
| Gage | 16 | 0 | 0 | 0% | 2 | 1 | 50% | 6 | 6 | 100% | 3 | 3 | 100% |
| | 17 | 0 | 0 | 0% | 3 | 2 | 67% | 5 | 4 | 80% | 2 | 2 | 100% |
| lefferes v | 14-15 | 0 | 0 | 0% | 1 | 0 | 0% | 1 | 1 | 100% | 1 | 1 | 100% |
| Jefferson | 16 | 0 | 0 | 0% | 2 | 2 | 100% | 0 | 0 | 0% | 0 | 0 | 0% |
| | 14-15 | 0 | 0 | 0% | 0 | 0 | 0% | 1 | 1 | 100% | 0 | 0 | 0% |
| Johnson | 16 | 0 | 0 | 0% | 1 | 1 | 100% | 1 | 1 | 100% | 0 | 0 | 0% |
| | 17 | 0 | 0 | 0% | 0 | 0 | 0% | 1 | 1 | 100% | 0 | 0 | 0% |
| Nemaha | 14-15 | 0 | 0 | 0% | 0 | 0 | 0% | 3 | 3 | 100% | 0 | 0 | 0% |
| Nemana | 17 | 0 | 0 | 0% | 0 | 0 | 0% | 2 | 2 | 100% | 0 | 0 | 0% |
| Pawnee | 17 | 0 | 0 | 0% | 0 | 0 | 0% | 1 | 0 | 0% | 0 | 0 | 0% |
| | 14-15 | 0 | 0 | 0% | 0 | 0 | 0% | 5 | 5 | 100% | 1 | 1 | 100% |
| Richardson | 16 | 0 | 0 | 0% | 1 | 1 | 100% | 2 | 2 | 100% | 0 | 0 | 0% |
| | 17 | 0 | 0 | 0% | 0 | 0 | 0% | 3 | 3 | 100% | 1 | 1 | 100% |
| | 14-15 | 2 | 1 | 50% | 3 | 1 | 33% | 22 | 18 | 82% | 1 | 1 | 100% |
| Saline | 16 | 1 | 0 | 0% | 7 | 3 | 43% | 11 | 8 | 73% | 1 | 1 | 100% |
| | 17 | 4 | 3 | 75% | 3 | 1 | 33% | 5 | 5 | 100% | 0 | 0 | 0% |
| District Total | | 7 | 4 | 57% | 27 | 16 | 59% | 78 | 64 | 82% | 13 | 12 | 92% |

| | | | Juve | nile Cas | | Adjudi unty an | | by Case | e Type, | | | | |
|----------------|---------|---------|------------------|-----------------------|---------|-------------------|-----------------------|---------|------------------|-----------------------|---------|------------------|-----------------------|
| | | Tı | affic Offe | nse | St | tatus Offe | nse | N | /lisdemear | or | | Felony | |
| County | Sex | Filings | Adjudi- cated | % Adjudi- cated | Filings | Adjudi- cated | % Adjudi- cated | Filings | Adjudi- cated | % Adjudi- cated | Filings | Adjudi- cated | % Adjudi- cated |
| Como | Female | 0 | 0 | 0% | 4 | 3 | 75% | 9 | 5 | 56% | 2 | 2 | 100% |
| Gage | Male | 0 | 0 | 0% | 5 | 4 | 80% | 11 | 9 | 82% | 6 | 5 | 83% |
| Jefferson | Female | 0 | 0 | 0% | 1 | 1 | 100% | 0 | 0 | 0% | 0 | 0 | 0% |
| Jerrerson | Male | 0 | 0 | 0% | 2 | 1 | 50% | 1 | 1 | 100% | 1 | 1 | 100% |
| Jahmaan | Male | 0 | 0 | 0% | 0 | 0 | 0% | 3 | 3 | 100% | 0 | 0 | 0% |
| Johnson | Unknown | 0 | 0 | 0% | 1 | 1 | 100% | 0 | 0 | 0% | 0 | 0 | 0% |
| Nemaha | Male | 0 | 0 | 0% | 0 | 0 | 0% | 5 | 5 | 100% | 0 | 0 | 0% |
| Pawnee | Male | 0 | 0 | 0% | 0 | 0 | 0% | 1 | 0 | 0% | 0 | 0 | 0% |
| Richardson | Female | 0 | 0 | 0% | 1 | 1 | 100% | 3 | 3 | 100% | 0 | 0 | 0% |
| Richardson | Male | 0 | 0 | 0% | 0 | 0 | 0% | 7 | 7 | 100% | 2 | 2 | 100% |
| | Female | 5 | 3 | 60% | 7 | 4 | 57% | 12 | 12 | 100% | 0 | 0 | 0% |
| Saline | Male | 2 | 1 | 50% | 5 | 1 | 20% | 26 | 19 | 73% | 2 | 2 | 100% |
| | Unknown | 0 | 0 | 0% | 1 | 0 | 0% | 0 | 0 | 0% | 0 | 0 | 0% |
| District Total | | 7 | 4 | 57% | 27 | 16 | 59% | 78 | 64 | 82% | 13 | 12 | 92% |

| | Juvenile Cases and Adjudication by Case Type, County and Race/Ethnicity | | | | | | | | | | | | |
|---------------|----------------------------------------------------------------------------|---------|------------------|-----------------------|----------------|------------------|-----------------------|-------------|------------------|-----------------------|---------|------------------|-----------------------|
| | | Tr | affic Offe | nse | Status Offense | | | Misdemeanor | | | Felony | | |
| County | Race | Filings | Adjudi- cated | % Adjudi- cated | Filings | Adjudi- cated | % Adjudi- cated | Filings | Adjudi- cated | % Adjudi- cated | Filings | Adjudi- cated | % Adjudi- cated |
| Gage | Unknown | 0 | 0 | 0% | 9 | 7 | 78% | 20 | 14 | 70% | 8 | 7 | 88% |
| Jefferson | Unknown | 0 | 0 | 0% | 3 | 2 | 67% | 1 | 1 | 100% | 1 | 1 | 100% |
| lahusan | White | 0 | 0 | 0% | 0 | 0 | 0% | 2 | 2 | 100% | 0 | 0 | 0% |
| Johnson | Unknown | 0 | 0 | 0% | 1 | 1 | 100% | 1 | 1 | 100% | 0 | 0 | 0% |
| | Black | 0 | 0 | 0% | 0 | 0 | 0% | 1 | 1 | 100% | 0 | 0 | 0% |
| Nemaha | White | 0 | 0 | 0% | 0 | 0 | 0% | 2 | 2 | 100% | 0 | 0 | 0% |
| | Unknown | 0 | 0 | 0% | 0 | 0 | 0% | 2 | 2 | 100% | 0 | 0 | 0% |
| Pawnee | White | 0 | 0 | 0% | 0 | 0 | 0% | 1 | 0 | 0% | 0 | 0 | 0% |
| | Black | 0 | 0 | 0% | 0 | 0 | 0% | 0 | 0 | 0% | 1 | 1 | 100% |
| Richardson | White | 0 | 0 | 0% | 0 | 0 | 0% | 6 | 6 | 100% | 1 | 1 | 100% |
| | Unknown | 0 | 0 | 0% | 1 | 1 | 100% | 4 | 4 | 100% | 0 | 0 | 0% |
| | Black | 0 | 0 | 0% | 0 | 0 | 0% | 1 | 1 | 100% | 0 | 0 | 0% |
| | Hispanic | 3 | 3 | 100% | 5 | 2 | 40% | 14 | 12 | 86% | 0 | 0 | 0% |
| Saline | White | 4 | 1 | 25% | 8 | 3 | 38% | 20 | 16 | 80% | 2 | 2 | 100% |
| | Other | 0 | 0 | 0% | 0 | 0 | 0% | 1 | 1 | 100% | 0 | 0 | 0% |
| | Unknown | 0 | 0 | 0% | 0 | 0 | 0% | 2 | 1 | 50% | 0 | 0 | 0% |
| District Tota | l | 7 | 4 | 57% | 27 | 16 | 59% | 78 | 64 | 82% | 13 | 12 | 92% |

District 1

Part (b) Juveniles Prosecuted in Adult Criminal Court - Case Type

Nebraska Revised Statute 24-1007 (b) Juveniles prosecuted in adult criminal court for felonies, misdemeanors, and traffic offenses. The information shall include juveniles sentenced to terms in adult jails and prisons and juveniles placed on adult probation.

Juveniles Prosecuted in Adult Criminal Court tables consist of criminal and traffic cases in county court and criminal cases in district court that reached the point of sentencing in 2021. Cases with multiple charges are counted once per case and reported as the most severe offense. Cases for juveniles ages 13 and below must be filed and stay in juvenile court; however, judges have the authority to allow these cases in criminal court. Therefore, only juveniles ages 14 through 17 at the time of the offense appear in adult criminal court data.

| Juveniles Prosecuted in Adult Criminal Court by Case Type District | | | | | | | | | | | | |
|--------------------------------------------------------------------------|--------|----------------|---------------|----------------|-----------------------------------------------|----------------|-----------------------------------------------|----------------|-----------------------------------------------|--|--|--|
| | | All C | Cases | Traffic | | Misde | meanor | Felony | | | | |
| Demographic | Cohort | Total Cases | % of Total | Total Cases | % of Total for Case Type Group | Total Cases | % of Total for Case Type Group | Total Cases | % of Total for Case Type Group | | | |
| Age Group | 14-15 | 1 | 17% | 1 | 100% | 0 | - | 0 | - | | | |
| | 17 | 5 | 83% | 0 | - | 4 | 100% | 1 | 100% | | | |
| Race/Ethnicity | Black | 1 | 17% | 0 | - | 0 | - | 1 | 100% | | | |
| | White | 5 | 83% | 1 | 100% | 4 | 100% | 0 | - | | | |
| Sex | Female | 1 | 17% | 1 | 100% | 0 | 1 | 0 | - | | | |
| | Male | 5 | 83% | 0 | - | 4 | 100% | 1 | 100% | | | |
| District Total | | 6 | 100% | 1 | 17% | 4 | 67% | 1 | 17% | | | |

| Juveniles Prosecuted in Adult Criminal Court by Case Type, County and Age Group | | | | | | | | | |
|---------------------------------------------------------------------------------------|-------|------------------------|---|-------------|--------|--|--|--|--|
| County | Age | Cuscs Trainic IVII | | Misdemeanor | Felony | | | | |
| | Group | # | # | # | # | | | | |
| Richardson | 14-15 | 1 | 1 | 0 | 0 | | | | |
| Richardson | 17 | 4 | 0 | 4 | 0 | | | | |
| Saline 17 | | 1 | 0 | 0 | 1 | | | | |
| District Tota | l | 6 | 1 | 4 | 1 | | | | |

| Juveniles Prosecuted in Adult Criminal Court by Case Type, County and Sex | | | | | | | | | | |
|---------------------------------------------------------------------------------|---------|--------------|---------|-------------|--------|--|--|--|--|--|
| County | Sex | All Cases | Traffic | Misdemeanor | Felony | | | | | |
| | | # | # | # | # | | | | | |
| Richardson | Female | 1 | 1 | 0 | 0 | | | | | |
| RICHARUSON | Male | 4 | 0 | 4 | 0 | | | | | |
| Saline | ne Male | | 0 | 0 | 1 | | | | | |
| District Tota | l | 6 | 1 | 4 | 1 | | | | | |

| Juveniles Prosecuted in Adult Criminal Court by Case Type, County and Race/Ethnicity | | | | | | | | | |
|--------------------------------------------------------------------------------------------|--------------|--------------|---------|-------------|--------|--|--|--|--|
| County | Race | All Cases | Traffic | Misdemeanor | Felony | | | | |
| | | # | # | # | # | | | | |
| Richardson | White | 5 | 1 | 4 | 0 | | | | |
| Saline | Saline Black | | 0 | 0 | 1 | | | | |
| District Tota | l | 6 | 1 | 4 | 1 | | | | |

District 1

Part (b) Juveniles Prosecuted in Adult Criminal Court - Sentence

Nebraska Revised Statute 24-1007 (b) Juveniles prosecuted in adult criminal court for felonies, misdemeanors, and traffic offenses. The information shall include juveniles sentenced to terms in adult jails and prisons and juveniles placed on adult probation.

Juveniles Prosecuted in Adult Criminal Court tables include criminal and traffic cases in county court and criminal cases in district court that reached the point of sentencing in 2021. All sentencing types are included where multiple sentencing types occur within a case (ex. probation/jail). Youth who are sentenced to probation in Adult Court are supervised by Adult Probation. Average age at judgment is the mean calculated for each cohort at the time of their judgment date.

| Juveniles Prosecuted in Adult Criminal Court by Sentencing District | | | | | | | | | | | | |
|---------------------------------------------------------------------|--------|--------------------|---------------|----------------------|--------------------|----------------|----------------------|--------------------|----------------|----------------------|--------------------|----------------|
| | | Total C | ases | Р | robation | | | Jail | | | Prison | |
| Demographic | Cohort | Number of Cases | % of Total | Age at Sentencing | Number of Cases | % of Cohort | Age at Sentencing | Number of Cases | % of Cohort | Age at Sentencing | Number of Cases | % of Cohort |
| A C | 14-15 | 1 | 17% | 15 | 1 | 100% | 15 | 0 | 0% | 15 | 0 | 0% |
| Age Group | 17 | 5 | 83% | 18 | 4 | 80% | 18 | 1 | 20% | 18 | 0 | 0% |
| | Female | 1 | 17% | 15 | 1 | 100% | 15 | 0 | 0% | 15 | 0 | 0% |
| Sex | Male | 5 | 83% | 18 | 4 | 80% | 18 | 1 | 20% | 18 | 0 | 0% |
| D /511 ' ' | White | 5 | 83% | 17 | 5 | 100% | 17 | 0 | 0% | 17 | 0 | 0% |
| Race/Ethnicity | Black | 1 | 17% | 18 | 0 | 80% | 18 | 1 | 20% | 18 | 0 | 0% |
| District Total | | 6 | 100% | 17 | 5 | 100% | 17 | 1 | 0% | 17 | 0 | 0% |

| Juveniles Prosecuted in Adult Criminal Court by Sentence, County and Age Group | | | | | | | | | | | |
|-----------------------------------------------------------------------------------|-------|-----------------|----------------------|-----------------|----------------------|-----------------|----------------------|--------------------|--|--|--|
| i County i - | Age | Total Cases | Probation | | Jai | l | Prison | | | | |
| | Group | Number of Cases | Age at Sentencing | Number of Cases | Age at Sentencing | Number of Cases | Age at Sentencing | Number of Cases | | | |
| Diales and see | 14-15 | 1 | 15 | 1 | 15 | 0 | 15 | 0 | | | |
| Richardson | 17 | 4 | 18 | 4 | 18 | 0 | 18 | 0 | | | |
| Saline | 17 | 1 | 18 | 0 | 18 | 1 | 18 | 0 | | | |
| District Tota | l | 6 | 17 | 5 | 17 | 1 | 17 | 0 | | | |

| | Juveniles Prosecuted in Adult Criminal Court by Sentence, County and Sex | | | | | | | | | | | |
|---------------|-----------------------------------------------------------------------------|-----------------|----------------------|-----------------|----------------------|-----------------|----------------------|--------------------|--|--|--|--|
| Country | Sex | Total Cases | Probation | | Jai | l | Prison | | | | | |
| County | Sex | Number of Cases | Age at Sentencing | Number of Cases | Age at Sentencing | Number of Cases | Age at Sentencing | Number of Cases | | | | |
| Richardson | Female | 1 | 15 | 1 | 15 | 0 | 15 | 0 | | | | |
| Richardson | Male | 4 | 18 | 4 | 18 | 0 | 18 | 0 | | | | |
| Saline | Male | 1 | 18 | 0 | 18 | 1 | 18 | 0 | | | | |
| District Tota | ıl | 6 | 17 | 5 | 17 | 1 | 17 | 0 | | | | |

| Juveniles Prosecuted in Adult Criminal Court by Sentence, County and Race/Ethnicity | | | | | | | | | | | |
|----------------------------------------------------------------------------------------|-------|-----------------|----------------------|--------------------|----------------------|-----------------|----------------------|--------------------|--|--|--|
| | | Total Cases | Probation | | Jai | l | Prison | | | | |
| County | Race | Number of Cases | Age at Sentencing | Number of Cases | Age at Sentencing | Number of Cases | Age at Sentencing | Number of Cases | | | |
| Richardson | White | 5 | 17 | 5 | 17 | 0 | 17 | 0 | | | |
| Saline | Black | 1 | 18 | 0 | 18 | 1 | 18 | 0 | | | |
| District Tota | l | 6 | 17 | 5 | 17 | 1 | 17 | 0 | | | |

Part (c) Motions to Transfer Cases and Cases Transferred

Nebraska Revised Statute 24-1007 (c) The number of motions to transfer and the number of cases transferred to adult court from juvenile court and from adult criminal court to juvenile court.

The data represents motions to transfer filed in 2021 and transfers between court types which occurred in 2021. Therefore, the exact same subset of cases may not be represented in both columns. There can be multiple motions to transfer within a single case which, if filed in the same calendar year, would all be included in the counts below. Some cases may have a motion to transfer, but no transfer actually occurs.

| | Motions to Transfer Courts and Transfers District | | | | | | | | | | | |
|------------------------|----------------------------------------------------|---------------------------------------------|---------------------|------------------------------|---------------|---------------------------------------------|---------------|---------------------------|---------------|--|--|--|
| | | Juveni | le Cour | t to Adult C | ourt | Adu | lt Court | to Juvenile Cour | t | | | |
| Demographic | Cohort | Motion to Transfer Juv to Adult | % of Total | Transfers Juv to Adult | % of Total | Motion to Transfer Adult to Juv | % of Total | Transfers Adult to Juv | % of Total | | | |
| A C | 16 | 0 | - | 0 | - | 1 | 100% | 0 | - | | | |
| Age Group | 17 | 1 | 100% | 0 | - | 0 | - | 0 | - | | | |
| Daga/Ethnicity | White | 0 | - | 0 | - | 1 | 100% | 0 | - | | | |
| Race/Ethnicity Unknown | | 1 | - | 0 | - | 0 | - | 0 | - | | | |
| Sex | Male | 1 | 1 100% 0 - 1 100% 0 | | | | | | | | | |
| District Total | | 1 | - | 0 | - | 1 | - | 0 | - | | | |

| ١ | Motions to Transfer Courts and Transfers, County and Age Group | | | | | | | | | | | |
|------------|-----------------------------------------------------------------|---|------------------------|----------------------------------|---------------------|--|--|--|--|--|--|--|
| | | _ | e Court to It Court | Adult Court to Juvenile Court | | | | | | | | |
| County | Age Group Motion to Transfer | | Cases Transfered | Motion to Transfer | Cases Transfered | | | | | | | |
| Johnson | 17 | 1 | 0 | 0 | 0 | | | | | | | |
| Otoe | 16 | 0 | 0 | 1 | 0 | | | | | | | |
| District T | otal | 1 | 0 | 1 | 0 | | | | | | | |

| N | Motions to Transfer Courts and Transfers, County and Sex | | | | | | | | | | | |
|------------|-----------------------------------------------------------|---|------------------------|----------------------------------|---------------------|--|--|--|--|--|--|--|
| | | _ | e Court to It Court | Adult Court to Juvenile Court | | | | | | | | |
| County | ty Sex Motion to Transfer | | Cases Transfered | Motion to Transfer | Cases Transfered | | | | | | | |
| Johnson | Male | 1 | 0 | 0 | 0 | | | | | | | |
| Otoe | Male | 0 | 0 | 1 | 0 | | | | | | | |
| District T | otal | 1 | 0 | 1 | 0 | | | | | | | |

| | Motions to Transfer Courts and Transfers, County and Race/Ethnicity | | | | | | | | | | | |
|------------|------------------------------------------------------------------------|---|----------------------------------------------|----------------------------------|---------------------|--|--|--|--|--|--|--|
| | | | e Court to It Court | Adult Court to Juvenile Court | | | | | | | | |
| County | County Race/ Ethnicity | | Motion to Transfer Cases Transfered | | Cases Transfered | | | | | | | |
| Johnson | Unknown | 1 | 0 | 0 | 0 | | | | | | | |
| Otoe | White | 0 | 0 | 1 | 0 | | | | | | | |
| District T | otal | 1 | 0 | 1 | 0 | | | | | | | |

Part (d) Juvenile Probation Activity

Nebraska Revised Statute 24-1007 (d) Juveniles placed on juvenile probation, the number of juveniles on probation in out-of-home care, the number of juveniles completing probation, the number of motions to revoke probation and probation revocations, and the average length of time on probation.

The Juvenile Probation Activity - Youth data is provided from the Administrative Office of Probation's case management system, Nebraska Probation Application for Community Safety (NPACS). The table reports the number and percent of youth with various activity during the year. Youth are counted once in each category, regardless of the number of out-of-home placements, motions to revoke, or cases they may have in the year. Age groups are calculated specific to the activity as footnoted.

| | Juvenile Probation Activity District | | | | | | | | | |
|----------------|--------------------------------------|---------------|------------------------|---------------|------------------------------|---------------|-------------------------|--|--|--|
| Demographic | Cohort | | Placed on Probation | | Out-of- home Placement | | Satisfactory Release | | | |
| | | # of Youth | % of Total | # of Youth | % of Total | # of Youth | % of Total | | | |
| | 11-13 | 23 | 17% | 7 | 19% | 10 | 8% | | | |
| | 14-15 | 43 | 31% | 13 | 35% | 52 | 41% | | | |
| Age Group | 16 | 25 | 18% | 6 | 16% | 14 | 11% | | | |
| | 17 | 35 | 25% | 11 | 30% | 36 | 29% | | | |
| | 18 | 13 | 9% | 0 | 0% | 14 | 11% | | | |
| Sex | Female | 31 | 22% | 9 | 24% | 36 | 29% | | | |
| Sex | Male | 108 | 78% | 28 | 76% | 90 | 71% | | | |
| | Black | 8 | 6% | 1 | 3% | 5 | 4% | | | |
| | Indian | 4 | 3% | 2 | 5% | 5 | 4% | | | |
| Race | Other | 22 | 16% | 6 | 16% | 12 | 10% | | | |
| | Pacific Islander | 1 | 1% | 0 | 0% | 2 | 2% | | | |
| | White | 104 | 75% | 28 | 76% | 102 | 81% | | | |
| Falousiaite / | Hispanic | 28 | 20% | 10 | 27% | 10 | 8% | | | |
| Ethnicity | Not Hispanic | 111 | 80% | 27 | 73% | 116 | 92% | | | |
| District Total | | 139 | 100% | 37 | 100% | 126 | 100% | | | |

^{1.} Age at which the probation term began. 2. Age at the first admission to out-of-home placement. 3. Age as of the file date for motion to revoke. 4. Age as of the disposition date for motion to revoke. 5. Age as of the disposition date for discharge from probation.

| | Juv | enile P | robati Distric | | ivity | | |
|------------|-------|----------------|-------------------|-----------------------|---------------|-----------------|---------------|
| County | Age | Place Proba | | Out- hor Placer | ne | Satisfa Rele | - |
| | Group | # of Youth | % of Total | # of Youth | % of Total | # of Youth | % of Total |
| | 11-13 | 1 | 1% | 1 | 3% | 0 | 0% |
| Fillmore | 14-15 | 0 | 0% | 0 | 0% | 2 | 2% |
| riumore | 17 | 0 | 0% | 1 | 3% | 1 | 1% |
| | 18 | 0 | 0% | 0 | 0% | 1 | 1% |
| | 11-13 | 12 | 9% | 4 | 11% | 4 | 3% |
| | 14-15 | 10 | 7% | 4 | 11% | 12 | 10% |
| Gage | 16 | 8 | 6% | 2 | 5% | 8 | 6% |
| | 17 | 18 | 13% | 8 | 22% | 12 | 10% |
| | 18 | 6 | 4% | 0 | 0% | 6 | 5% |
| | 14-15 | 4 | 3% | 0 | 0% | 8 | 6% |
| Jefferson | 16 | 2 | 1% | 0 | 0% | 0 | 0% |
| | 17 | 4 | 3% | 0 | 0% | 4 | 3% |
| | 11-13 | 4 | 3% | 0 | 0% | 2 | 2% |
| Johnson | 16 | 4 | 3% | 2 | 5% | 0 | 0% |
| | 18 | 2 | 1% | 0 | 0% | 2 | 2% |
| | 11-13 | 4 | 3% | 2 | 5% | 0 | 0% |
| | 14-15 | 8 | 6% | 2 | 5% | 6 | 5% |
| Nemaha | 16 | 0 | 0% | 0 | 0% | 2 | 2% |
| | 17 | 2 | 1% | 0 | 0% | 2 | 2% |
| | 18 | 0 | 0% | 0 | 0% | 2 | 2% |
| | 14-15 | 3 | 2% | 1 | 3% | 2 | 2% |
| Otas | 16 | 3 | 2% | 0 | 0% | 0 | 0% |
| Otoe | 17 | 1 | 1% | 0 | 0% | 3 | 2% |
| | 18 | 3 | 2% | 0 | 0% | 3 | 2% |
| | 11-13 | 0 | 0% | 0 | 0% | 4 | 3% |
| Pawnee | 14-15 | 0 | 0% | 0 | 0% | 8 | 6% |
| | 17 | 2 | 1% | 0 | 0% | 4 | 3% |
| Diebauden | 11-13 | 2 | 1% | 0 | 0% | 0 | 0% |
| Richardson | 14-15 | 4 | 3% | 2 | 5% | 6 | 5% |

| Juvenile Probation Activity District | | | | | | | | | | | |
|-----------------------------------------|-------|----------------|---------------|------------------------------|---------------|-------------------------|---------------|--|--|--|--|
| County | Age | Place Proba | | Out-of- home Placement | | Satisfactory Release | | | | | |
| | Group | # of Youth | % of Total | # of Youth | % of Total | # of Youth | % of Total | | | | |
| | 16 | 2 | 1% | 0 | 0% | 2 | 2% | | | | |
| Richardson | 17 | 2 | 1% | 0 | 0% | 0 | 0% | | | | |
| | 18 | 2 | 1% | 0 | 0% | 0 | 0% | | | | |
| | 14-15 | 14 | 10% | 4 | 11% | 2 | 2% | | | | |
| Saline | 16 | 6 | 4% | 2 | 5% | 2 | 2% | | | | |
| | 17 | 6 | 4% | 2 | 5% | 8 | 6% | | | | |
| Thaver | 14-15 | 0 | 0% | 0 | 0% | 6 | 5% | | | | |
| Thayer | 17 | 0 | 0% | 0 | 0% | 2 | 2% | | | | |
| District Tota | l | 139 | 100% | 37 | 100% | 126 | 100% | | | | |

| | Juvenile Probation Activity District | | | | | | | | | |
|---------------|--------------------------------------|------------------------|---------------|---------------------|---------------|-------------------------|---------------|--|--|--|
| County | Sex | Placed on Probation | | Out hor Place | ne | Satisfactory Release | | | | |
| | | # of Youth | % of Total | # of Youth | % of Total | # of Youth | % of Total | | | |
| E:11 | Female | 0 | 0% | 0 | 0% | 1 | 1% | | | |
| Fillmore | Male | 1 | 1% | 2 | 5% | 3 | 2% | | | |
| Como | Female | 18 | 13% | 8 | 22% | 24 | 19% | | | |
| Gage | Male | 36 | 26% | 10 | 27% | 18 | 14% | | | |
| leffere v | Female | 4 | 3% | 0 | 0% | 4 | 3% | | | |
| Jefferson | Male | 6 | 4% | 0 | 0% | 8 | 6% | | | |
| Johnson | Male | 10 | 7% | 2 | 5% | 4 | 3% | | | |
| Nemaha | Male | 14 | 10% | 4 | 11% | 12 | 10% | | | |
| Otas | Female | 1 | 1% | 1 | 3% | 1 | 1% | | | |
| Otoe | Male | 9 | 6% | 0 | 0% | 7 | 6% | | | |
| Davissa | Female | 0 | 0% | 0 | 0% | 2 | 2% | | | |
| Pawnee | Male | 2 | 1% | 0 | 0% | 14 | 11% | | | |
| D: 1 | Female | 2 | 1% | 0 | 0% | 2 | 2% | | | |
| Richardson | Male | 10 | 7% | 2 | 5% | 6 | 5% | | | |
| Caline | Female | 6 | 4% | 0 | 0% | 2 | 2% | | | |
| Saline | Male | 20 | 14% | 8 | 22% | 10 | 8% | | | |
| Thayer | Male | 0 | 0% | 0 | 0% | 8 | 6% | | | |
| District Tota | l | 139 | 100% | 37 | 100% | 126 | 100% | | | |

| | Juveni | | ation <i>i</i> trict | Activity | ′ | | |
|----------------|------------------|----------------|-------------------------|----------------------|---------------|-----------------|---------------|
| County | Race | Place Proba | | Out- hor Place | me | Satisfa Rele | - |
| | | # of Youth | % of Total | # of Youth | % of Total | # of Youth | % of Total |
| | Black | 1 | 1% | 1 | 3% | 0 | 0% |
| Fillmore | White | 0 | 0% | 1 | 3% | 3 | 2% |
| | Indian | 0 | 0% | 0 | 0% | 1 | 1% |
| | Other | 6 | 4% | 2 | 5% | 2 | 2% |
| | White | 46 | 33% | 16 | 43% | 32 | 25% |
| Gage | Black | 2 | 1% | 0 | 0% | 4 | 3% |
| | Indian | 0 | 0% | 0 | 0% | 2 | 2% |
| | Pacific Islander | 0 | 0% | 0 | 0% | 2 | 2% |
| Jefferson | White | 10 | 7% | 0 | 0% | 12 | 10% |
| I a la mana m | White | 8 | 6% | 2 | 5% | 4 | 3% |
| Johnson | Other | 2 | 1% | 0 | 0% | 0 | 0% |
| | White | 12 | 9% | 4 | 11% | 8 | 6% |
| Nemaha | Other | 0 | 0% | 0 | 0% | 4 | 3% |
| | Black | 2 | 1% | 0 | 0% | 0 | 0% |
| | White | 8 | 6% | 1 | 3% | 7 | 6% |
| Otoe | Black | 1 | 1% | 0 | 0% | 1 | 1% |
| | Pacific Islander | 1 | 1% | 0 | 0% | 0 | 0% |
| | Other | 0 | 0% | 0 | 0% | 2 | 2% |
| Pawnee | White | 2 | 1% | 0 | 0% | 14 | 11% |
| Diales and see | White | 10 | 7% | 2 | 5% | 8 | 6% |
| Richardson | Black | 2 | 1% | 0 | 0% | 0 | 0% |
| | Indian | 4 | 3% | 2 | 5% | 2 | 2% |
| Saline | Other | 14 | 10% | 4 | 11% | 4 | 3% |
| | White | 8 | 6% | 2 | 5% | 6 | 5% |
| Thayer | White | 0 | 0% | 0 | 0% | 8 | 6% |
| District Tota | l | 139 | 100% | 37 | 100% | 126 | 100% |

| | Juvenile Probation Activity District | | | | | | | | | | |
|----------------|-----------------------------------------|----------------|---------------|----------------------|---------------|-------------------------|---------------|--|--|--|--|
| County | Ethnicity | Place Proba | | Out- hor Place | ne | Satisfactory Release | | | | | |
| | | # of Youth | % of Total | # of Youth | % of Total | # of Youth | % of Total | | | | |
| Fillmore | Not Hispanic | 1 | 1% | 2 | 5% | 4 | 3% | | | | |
| C | Hispanic | 10 | 7% | 6 | 16% | 4 | 3% | | | | |
| Gage | Not Hispanic | 44 | 32% | 12 | 32% | 38 | 30% | | | | |
| Jefferson | Not Hispanic | 10 | 7% | 0 | 0% | 12 | 10% | | | | |
| Jahanan | Hispanic | 2 | 1% | 0 | 0% | 2 | 2% | | | | |
| Johnson | Not Hispanic | 8 | 6% | 2 | 5% | 2 | 2% | | | | |
| Nemaha | Not Hispanic | 14 | 10% | 4 | 11% | 12 | 10% | | | | |
| Otoe | Not Hispanic | 10 | 7% | 1 | 3% | 8 | 6% | | | | |
| Pawnee | Not Hispanic | 2 | 1% | 0 | 0% | 16 | 13% | | | | |
| Diele and a se | Hispanic | 2 | 1% | 0 | 0% | 0 | 0% | | | | |
| Richardson | Not Hispanic | 10 | 7% | 2 | 5% | 8 | 6% | | | | |
| Saline | Hispanic | 14 | 10% | 4 | 11% | 4 | 3% | | | | |
| Saline | Not Hispanic | 12 | 9% | 4 | 11% | 8 | 6% | | | | |
| Thayer | Not Hispanic | 0 | 0% | 0 | 0% | 8 | 6% | | | | |
| District Tota | l | 139 | 100% | 37 | 100% | 126 | 100% | | | | |

Part (d) Juvenile Probation - Youth Risk Level and Length of Probation

Nebraska Revised Statute 24-1007 (d) Juveniles placed on juvenile probation, the number of juveniles on probation in out-of-home care, the number of juveniles completing probation, the number of motions to revoke probation and probation revocations, and the average length of time on probation.

Youth Level of Service/Case Management Inventory (YLS/CMI) is an assessment tool used to systematically measure risk for recidivism and appropriate supervision intensity for youth on probation. The following table shows the classification results of youth that entered into Probation in 2021, and another set of youth that discharged from Probation in 2021. Youth that are assessed at low or moderate low risk are matched to JCBR supervision and those assessed at high or moderate high risk are matched to JCBI supervision intensity

| | Youth Risk Levels and Length of Probation District | | | | | | | | | | | |
|------------------------|-------------------------------------------------------|----------------------------------|---------------|--------------|------------------------------------|-----------------------------|----------------|-------------------------------|--|--|--|--|
| | | Youth Sta Probati | _ | Youth | Discharged t | Average Length of Probation | | | | | | |
| Demo- graphic | Cohort | JCBR/ Low/ Moderate Low | JCBI/ High | JCBR/ Low | JCBI/ High/ Moderate High | No Assessment** | Total Youth | Avg Length of Probation | | | | |
| | 11-13 | 12 | 11 | 6 | - | - | 6 | 9.0 | | | | |
| | 14-15 | 19 | 24 | 22 | 8 | - | 30 | 11.3 | | | | |
| Age Group | 16 | 6 | 19 | 12 | 10 | - | 22 | 14.4 | | | | |
| | 17 | 12 | 23 | 13 | 15 | - | 28 | 16.6 | | | | |
| | 18 | 7 | 6 | 26 | 25 | 2 | 53 | 10.8 | | | | |
| Cav | Female | 11 | 20 | 24 | 20 | - | 44 | 12.9 | | | | |
| Sex | Male | 45 | 63 | 55 | 38 | 2 | 95 | 12.4 | | | | |
| | Am. Indian | - | 4 | 2 | 3 | - | 5 | 8.2 | | | | |
| | Asian/P.I. | - | 1 | 2 | - | - | 2 | 15.0 | | | | |
| Race | Black | 2 | 6 | 2 | 7 | - | 9 | 10.6 | | | | |
| | White | 42 | 62 | 65 | 44 | 2 | 111 | 13.1 | | | | |
| | Other | 12 | 10 | 8 | 4 | - | 12 | 10.0 | | | | |
| Ethaiait. | Hispanic | 14 | 14 | 6 | 4 | - | 10 | 9.2 | | | | |
| Ethnicity Not Hispanic | | 42 | 69 | 73 | 54 | 2 | 129 | 12.8 | | | | |
| District Tota | ıl | 56 | 83 | 79 | 58 | 2 | 139 | 12.6 | | | | |

| | | | | | l Length o | f Probation oup | | |
|------------|--------------|----------------------------------|---------------|--------------|------------------------------------|--------------------|----------------|-------------------------------|
| | | Youth Sta Probati | _ | Youth | Discharged t | from Probation | | ge Length robation |
| County | Age Group | JCBR/ Low/ Moderate Low | JCBI/ High | JCBR/ Low | JCBI/ High/ Moderate High | No Assessment** | Total Youth | Avg Length of Probation |
| | 11-13 | - | 1 | - | - | - | 0 | - |
| Fillmore | 14-15 | - | - | - | 1 | - | 1 | 9.0 |
| rittillore | 16 | - | - | - | 1 | - | 1 | 18.0 |
| | 18 | - | - | 1 | 2 | - | 3 | 8.0 |
| | 11-13 | 8 | 4 | 2 | - | - | 2 | 6.0 |
| | 14-15 | 6 | 4 | 8 | - | - | 8 | 12.2 |
| Gage | 16 | - | 8 | - | - | - | 0 | - |
| | 17 | 6 | 12 | 8 | 4 | - | 12 | 18.2 |
| | 18 | 4 | 2 | 8 | 10 | 2 | 20 | 12.4 |
| | 14-15 | 2 | 2 | 4 | 2 | - | 6 | 11.7 |
| 1-55 | 16 | 2 | - | - | 4 | - | 4 | 18.0 |
| Jefferson | 17 | - | 4 | - | 4 | - | 4 | 24.5 |
| | 18 | - | - | - | 2 | - | 2 | 8.0 |
| | 11-13 | 2 | 2 | 2 | - | - | 2 | 9.0 |
| Johnson | 16 | 2 | 2 | - | - | - | 0 | - |
| | 18 | 2 | - | - | 2 | - | 2 | 12.0 |
| | 11-13 | - | 4 | - | - | - | 0 | - |
| | 14-15 | 2 | 6 | 4 | 2 | - | 6 | 10.0 |
| Nemaha | 16 | - | - | 4 | - | - | 4 | 7.0 |
| | 17 | - | 2 | - | 4 | - | 4 | 16.0 |
| | 18 | - | - | 4 | 2 | - | 6 | 7.0 |
| | 14-15 | 1 | 2 | - | 1 | - | 1 | 6.0 |
| 04. | 16 | - | 3 | - | 1 | - | 1 | 10.0 |
| Otoe | 17 | - | 1 | 1 | 1 | - | 2 | 5.5 |
| | 18 | 1 | 2 | 1 | 3 | - | 4 | 4.2 |
| | 11-13 | - | - | 2 | - | - | 2 | 12.0 |
| _ | 14-15 | - | - | 2 | - | - | 2 | 7.0 |
| Pawnee | 16 | - | - | 2 | 2 | - | 4 | 25.5 |
| | 17 | 2 | - | - | - | - | 0 | - |

| | | | | | l Length o | f Probation oup | | |
|---------------|--------------|----------------------------------|---------------|--------------|------------------------------------|--------------------|----------------|-------------------------------|
| | | Youth Sta Probati | _ | Youth | Discharged t | from Probation | 1 | ge Length robation |
| County | Age Group | JCBR/ Low/ Moderate Low | JCBI/ High | JCBR/ Low | JCBI/ High/ Moderate High | No Assessment** | Total Youth | Avg Length of Probation |
| Pawnee | 18 | - | - | 4 | - | - | 4 | 11.0 |
| | 11-13 | 2 | - | - | - | - | 0 | - |
| | 14-15 | - | 4 | 2 | - | - | 2 | 5.0 |
| Richardson | 16 | - | 2 | 4 | - | - | 4 | 6.5 |
| | 17 | - | 2 | - | - | - | 0 | - |
| | 18 | - | 2 | 2 | 2 | - | 4 | 17.5 |
| | 14-15 | 8 | 6 | - | 2 | - | 2 | 16.0 |
| Saline | 16 | 2 | 4 | - | - | - | 0 | - |
| Saune | 17 | 4 | 2 | 4 | 2 | - | 6 | 12.3 |
| | 18 | - | - | 4 | 4 | - | 8 | 9.5 |
| | 14-15 | - | - | 2 | - | - | 2 | 20.0 |
| Thayer | 16 | - | - | 2 | 2 | - | 4 | 15.0 |
| | 18 | - | - | 2 | - | - | 2 | 17.0 |
| District Tota | ıl | 56 | 83 | 79 | 60 | 2 | 141 | 12.5 |

| | | Youth | | els and County | Length of Pr and Sex | obation | | |
|----------------|--------|------------------------------|---------------|----------------|--------------------------------|--------------------|----------------|-------------------------------|
| | | Youth Sta Probati | | Youth | n Discharged fr | om Probation | | e Length of obation |
| County | Sex | JCBR/Low/ Moderate Low | JCBI/ High | JCBR/ Low | JCBI/High/ Moderate High | No Assessment** | Total Youth | Avg Length of Probation |
| Fillmore | Female | - | - | - | 1 | - | 1 | 9.0 |
| rillinore | Male | - | 1 | 1 | 2 | - | 3 | 10.0 |
| Cara | Female | 6 | 12 | 14 | 8 | - | 22 | 13.7 |
| Gage | Male | 18 | 18 | 12 | 4 | 2 | 18 | 13.9 |
| Jefferson | Female | 2 | 2 | - | 6 | - | 6 | 21.3 |
| Jenerson | Male | 2 | 4 | 4 | 6 | - | 10 | 12.8 |
| Johnson | Male | 6 | 4 | 2 | 2 | - | 4 | 10.5 |
| Nemaha | Female | - | - | 2 | - | - | 2 | 8.0 |
| ivemana | Male | 2 | 12 | 10 | 8 | - | 18 | 9.9 |
| Otoe | Female | 1 | - | - | 1 | • | 1 | 10.0 |
| Otoe | Male | 1 | 8 | 2 | 5 | • | 7 | 4.9 |
| Pawnee | Female | - | - | 2 | - | - | 2 | 7.0 |
| Pawnee | Male | 2 | - | 8 | 2 | - | 10 | 17.0 |
| Richardson | Female | - | 2 | 2 | - | - | 2 | 6.0 |
| Kicharuson | Male | 2 | 8 | 6 | 2 | - | 8 | 11.8 |
| Saline | Female | 2 | 4 | 4 | 4 | - | 8 | 9.5 |
| Saline | Male | 12 | 8 | 4 | 4 | - | 8 | 13.2 |
| Thayer | Male | - | - | 6 | 2 | - | 8 | 16.8 |
| District Total | | 56 | 83 | 79 | 57 | 2 | 138 | 12.6 |

| | Y | outh Risk | | | ength of F nd Race | Probation | | |
|---------------|------------|----------------------------------|---------------|--------------|------------------------------------|--------------------|----------------|-------------------------------|
| | | Youth Sta Probati | _ | Youth | Discharged 1 | from Probation | | ge Length robation |
| County | Race | JCBR/ Low/ Moderate Low | JCBI/ High | JCBR/ Low | JCBI/ High/ Moderate High | No Assessment** | Total Youth | Avg Length of Probation |
| | Am. Indian | - | - | - | 1 | - | 1 | 9.0 |
| Fillmore | Black | - | 1 | - | - | - | 0 | - |
| | White | - | - | 1 | 2 | - | 3 | 10.0 |
| | Am. Indian | - | - | 2 | - | - | 2 | 7.0 |
| | Asian/P.I. | - | - | 2 | - | - | 2 | 15.0 |
| Gage | Black | 2 | - | 2 | 2 | - | 4 | 17.5 |
| | White | 18 | 28 | 18 | 10 | 2 | 30 | 14.3 |
| | Other | 4 | 2 | 2 | - | - | 2 | 4.0 |
| Jefferson | White | 4 | 6 | 4 | 12 | - | 16 | 16.0 |
| Jahnson | White | 6 | 2 | 2 | 2 | - | 4 | 10.5 |
| Johnson | Other | - | 2 | - | - | - | 0 | - |
| | Black | - | 2 | - | 2 | - | 2 | 6.0 |
| Nemaha | White | 2 | 10 | 10 | 4 | - | 14 | 9.3 |
| | Other | - | - | 2 | 2 | - | 4 | 13.0 |
| | Asian/P.I. | - | 1 | - | - | - | 0 | - |
| Otoe | Black | 1 | 1 | 1 | 1 | - | 1 | 3.0 |
| | White | 2 | 6 | 2 | 5 | - | 7 | 5.9 |
| Pawnee | White | 2 | - | 8 | 2 | - | 10 | 17.0 |
| rawilee | Other | - | - | 2 | - | - | 2 | 7.0 |
| Richardson | Black | - | 2 | - | 2 | - | 2 | 5.0 |
| RICHAIUSOII | White | 2 | 8 | 8 | - | - | 8 | 12.0 |
| | Am. Indian | - | 4 | - | 2 | - | 2 | 9.0 |
| Saline | White | 6 | 2 | 6 | 4 | - | 10 | 11.8 |
| | Other | 8 | 6 | 2 | 2 | - | 4 | 11.5 |
| Thayer | White | - | - | 6 | 2 | - | 8 | 16.8 |
| District Tota | l | 56 | 83 | 79 | 57 | 2 | 138 | 12.6 |

| | | | | | ngth of Pro Ethnicity | bation | | |
|----------------|--------------|------------------------------|---------------|--------------|--------------------------------|--------------------|----------------|-------------------------------|
| | | Youth Sta Probati | _ | Youth | n Discharged f | rom Probation | _ | e Length of obation |
| County | Ethnicity | JCBR/Low/ Moderate Low | JCBI/ High | JCBR/ Low | JCBI/High/ Moderate High | No Assessment** | Total Youth | Avg Length of Probation |
| Fillmore | Not Hispanic | - | 1 | 1 | 3 | - | 4 | 9.8 |
| Como | Hispanic | 6 | 4 | 4 | - | - | 4 | 5.5 |
| Gage | Not Hispanic | 18 | 26 | 22 | 14 | 2 | 38 | 14.6 |
| Jefferson | Not Hispanic | 4 | 6 | 4 | 12 | - | 16 | 16.0 |
| Jahmaan | Hispanic | - | 2 | - | 2 | - | 2 | 12.0 |
| Johnson | Not Hispanic | 6 | 2 | 2 | - | - | 2 | 9.0 |
| Nemaha | Not Hispanic | 2 | 12 | 12 | 8 | - | 20 | 9.7 |
| Otoe | Not Hispanic | 2 | 8 | 2 | 6 | - | 8 | 5.5 |
| Pawnee | Not Hispanic | 2 | - | 10 | 2 | - | 12 | 15.3 |
| Dishaudaan | Hispanic | - | 2 | - | - | - | 0 | - |
| Richardson | Not Hispanic | 2 | 8 | 8 | 2 | - | 10 | 10.6 |
| Calina | Hispanic | 8 | 6 | 2 | 2 | - | 4 | 11.5 |
| Saline | Not Hispanic | 6 | 6 | 6 | 6 | - | 12 | 11.3 |
| Thayer | Not Hispanic | - | - | 6 | 2 | - | 8 | 16.8 |
| District Total | | 56 | 83 | 79 | 59 | 2 | 140 | 12.6 |

Part (e) Juveniles Access to Counsel

Nebraska Revised Statute 24-1007 (e) juveniles with and without access to counsel in juvenile and adult court, both appointed and retained.

The Juveniles Access to Counsel table displays the percent of juveniles represented by an attorney in criminal cases from county court and district court and juvenile cases from county court and separate juvenile court. Data includes new cases filed and cases transferred from one county to another during calendar year 2021. Cases filed in 2021 may not have reached the sentencing/adjudication stage of proceedings. Cases for juveniles ages 13 and below must be filed and stay in juvenile court.

| | | | Juvenile . | Access to District | | el | | | |
|-------------------|------------|-------------------------------------|-------------------------|-----------------------|-------------------|-------------------------------------|-------------------------|-------------------|-------------------|
| | | | Criminal C | ourt Cases | | | Juvenile C | ourt Cases | |
| Demographic | Cohort | Total Criminal Court Cases | # Without Counsel | # With Counsel | % With Counsel | Total Juvenile Court Cases | # Without Counsel | # With Counsel | % With Counsel |
| | 11-13 | - | - | 1 | 1 | 40 | 20 | 20 | 50% |
| Aga Graup | 14-15 | 2 | 2 | 0 | 0% | 77 | 31 | 46 | 60% |
| Age Group | 16 | 7 | 6 | 1 | 14% | 53 | 25 | 28 | 53% |
| | 17 | 18 | 15 | 3 | 17% | 42 | 26 | 16 | 38% |
| | Female | - | - | 1 | 1 | 67 | 39 | 28 | 42% |
| Sex | Male | 23 | 20 | 3 | 13% | 141 | 59 | 82 | 58% |
| | Unknown | 4 | 3 | 1 | 25% | 4 | 4 | 0 | 0% |
| | Am. Indian | - | - | • | - | 1 | 0 | 1 | 100% |
| | Black | 2 | 2 | 0 | 0% | 4 | 2 | 2 | 50% |
| Daga (Ethaniaita) | Hispanic | - | - | - | - | 34 | 15 | 19 | 56% |
| Race/Ethnicity | White | 18 | 15 | 3 | 17% | 66 | 38 | 28 | 42% |
| | Other | - | - | - | - | 1 | 1 | 0 | 0% |
| | Unknown | 7 | 6 | 1 | 14% | 106 | 46 | 60 | 57% |
| District Total | | 27 | 23 | 4 | 15% | 212 | 102 | 110 | 52% |

| | | | | ile Acces ounty an | | | | | |
|---------------|--------------|-------------------------------------|-------------------------|-----------------------|-------------------|-------------------------------------|-------------------------|-------------------|-------------------|
| | | | Criminal C | ourt Cases | | | Juvenile C | ourt Cases | |
| County | Age Group | Total Criminal Court Cases | # Without Counsel | # With Counsel | % With Counsel | Total Juvenile Court Cases | # Without Counsel | # With Counsel | % With Counsel |
| | 11-13 | - | 1 | - | - | 24 | 11 | 13 | 54% |
| Cara | 14-15 | - | ı | - | - | 22 | 7 | 15 | 68% |
| Gage | 16 | 2 | 2 | 0 | 0% | 17 | 5 | 12 | 71% |
| | 17 | 6 | 5 | 1 | 17% | 15 | 6 | 9 | 60% |
| | 14-15 | 1 | 1 | 0 | 0% | 5 | 2 | 3 | 60% |
| Jefferson | 16 | - | 1 | - | - | 5 | 3 | 2 | 40% |
| | 17 | 4 | 3 | 1 | 25% | 2 | 1 | 1 | 50% |
| | 11-13 | - | - | - | - | 3 | 3 | 0 | 0% |
| Johnson | 14-15 | - | - | - | - | 1 | 1 | 0 | 0% |
| Johnson | 16 | - | - | - | - | 2 | 2 | 0 | 0% |
| | 17 | - | - | - | - | 2 | 1 | 1 | 50% |
| | 11-13 | - | - | - | - | 2 | 1 | 1 | 50% |
| Nemaha | 14-15 | - | - | - | - | 3 | 2 | 1 | 33% |
| | 17 | - | - | - | - | 3 | 2 | 1 | 33% |
| Otoe | 16 | 1 | 0 | 1 | 100% | - | - | - | - |
| Pawnee | 16 | 3 | 3 | 0 | 0% | - | - | - | - |
| Pawnee | 17 | 1 | 1 | 0 | 0% | 1 | 1 | 0 | 0% |
| | 11-13 | - | - | - | - | 6 | 4 | 2 | 33% |
| Richardson | 14-15 | 1 | 1 | 0 | 0% | 9 | 3 | 6 | 67% |
| Richardson | 16 | 1 | 1 | 0 | 0% | 3 | 2 | 1 | 33% |
| | 17 | 7 | 6 | 1 | 14% | 5 | 3 | 2 | 40% |
| | 11-13 | - | - | - | - | 4 | 1 | 3 | 75% |
| Caline | 14-15 | - | 1 | - | - | 37 | 16 | 21 | 57% |
| Saline | 16 | - | 1 | - | - | 26 | 13 | 13 | 50% |
| | 17 | - | - | - | - | 14 | 12 | 2 | 14% |
| Thayer | 11-13 | - | - | - | - | 1 | 0 | 1 | 100% |
| District Tota | l | 27 | 23 | 4 | 15% | 212 | 102 | 110 | 52% |

| | | | | e Access County a | | sel | | | |
|---------------|---------|-------------------------------------|-------------------------|----------------------|-------------------|-------------------------------------|-------------------------|-------------------|-------------------|
| | | | Criminal C | ourt Cases | | | Juvenile C | ourt Cases | |
| County | Sex | Total Criminal Court Cases | # Without Counsel | # With Counsel | % With Counsel | Total Juvenile Court Cases | # Without Counsel | # With Counsel | % With Counsel |
| | Female | - | - | - | - | 32 | 13 | 19 | 59% |
| Gage | Male | 6 | 5 | 1 | 17% | 46 | 16 | 30 | 65% |
| | Unknown | 2 | 2 | 0 | 0% | - | - | - | - |
| | Female | - | - | - | - | 2 | 1 | 1 | 50% |
| Jefferson | Male | 3 | 3 | 0 | 0% | 8 | 3 | 5 | 62% |
| | Unknown | 2 | 1 | 1 | 50% | 2 | 2 | 0 | 0% |
| lahuaau | Male | - | - | - | - | 7 | 6 | 1 | 14% |
| Johnson | Unknown | - | - | - | - | 1 | 1 | 0 | 0% |
| Nemaha | Male | - | - | - | - | 8 | 5 | 3 | 38% |
| Otoe | Male | 1 | 0 | 1 | 100% | - | - | - | - |
| Pawnee | Male | 4 | 4 | 0 | 0% | 1 | 1 | 0 | 0% |
| Richardson | Female | - | - | - | - | 5 | 4 | 1 | 20% |
| Richardson | Male | 9 | 8 | 1 | 11% | 18 | 8 | 10 | 56% |
| | Female | - | - | - | - | 28 | 21 | 7 | 25% |
| Saline | Male | 1 | - | - | - | 52 | 20 | 32 | 62% |
| | Unknown | - | - | - | - | 1 | 1 | 0 | 0% |
| Thayer | Male | - | - | - | - | 1 | 0 | 1 | 100% |
| District Tota | l | 27 | 23 | 4 | 15% | 212 | 102 | 110 | 52% |

| | | ı | Juvenile by Count | e Access ty and Ra | | | | | |
|---------------|--------------------|-------------------------------------|-------------------------|-----------------------|-------------------|-------------------------------------|-------------------------|-------------------|-------------------|
| | | | Criminal C | ourt Cases | | | Juvenile C | ourt Cases | |
| County | Race/ Ethnicity | Total Criminal Court Cases | # Without Counsel | # With Counsel | % With Counsel | Total Juvenile Court Cases | # Without Counsel | # With Counsel | % With Counsel |
| | Black | 1 | 1 | 0 | 0% | 1 | 0 | 1 | 100% |
| Gage | White | 4 | 3 | 1 | 25% | - | - | - | - |
| | Unknown | 3 | 3 | 0 | 0% | 77 | 29 | 48 | 62% |
| leffee. | White | 3 | 3 | 0 | 0% | - | - | - | - |
| Jefferson | Unknown | 2 | 1 | 1 | 50% | 12 | 6 | 6 | 50% |
| lahuaan | White | - | - | - | - | 4 | 4 | 0 | 0% |
| Johnson | Unknown | - | - | - | - | 4 | 3 | 1 | 25% |
| | Black | - | - | - | - | 1 | 1 | 0 | 0% |
| Nemaha | White | - | - | - | - | 4 | 3 | 1 | 25% |
| | Unknown | - | - | - | - | 3 | 1 | 2 | 67% |
| Otoe | White | 1 | 0 | 1 | 100% | - | - | - | - |
| | Black | 1 | 1 | 0 | 0% | - | - | - | - |
| Pawnee | White | 1 | 1 | 0 | 0% | 1 | 1 | 0 | 0% |
| | Unknown | 2 | 2 | 0 | 0% | - | - | - | - |
| | Black | - | - | - | - | 1 | 0 | 1 | 100% |
| Richardson | White | 9 | 8 | 1 | 11% | 15 | 7 | 8 | 53% |
| | Unknown | - | - | - | - | 7 | 5 | 2 | 29% |
| | Am. Indian | - | - | - | - | 1 | 0 | 1 | 100% |
| | Black | - | - | - | - | 1 | 1 | 0 | 0% |
| | Hispanic | - | - | - | - | 34 | 15 | 19 | 56% |
| Saline | White | - | - | - | - | 41 | 23 | 18 | 44% |
| | Other | - | - | - | - | 1 | 1 | 0 | 0% |
| | Unknown | - | - | - | - | 3 | 2 | 1 | 33% |
| Thayer | White | - | - | - | - | 1 | 0 | 1 | 100% |
| District Tota | l | 27 | 23 | 4 | 15% | 212 | 102 | 110 | 52% |

Part (a) Juvenile Petitions and Adjudications

Nebraska Revised Statute 24-1007 (a) Juveniles prosecuted in juvenile court under subdivision (1), (2), (3)(b), or (4) of section 43-247, including the total number of filings and adjudications.

The Juvenile Petitions and Adjudications tables report the number of new juvenile cases and corresponding percent of adjudications by case type and demographic group for cases filed in 2021. The data consists of both county court and separate juvenile court cases. Only the most serious offense is counted for cases with multiple charges, pleas or findings. Cases are counted in the Admit column if at least one charge was admitted to in court. Supplemental petitions are not included in this data set. Cases filed in 2021 may not have reached the adjudication stage of proceedings. Juvenile cases where the age is unknown, if any, are included in the report.

| | | | Juven | ile Peti | tions a | nd Adju Distri | | n by C | ase Typ | е | | | |
|------------------|------------|---------|------------------|-----------------------|---------|-------------------|-----------------------|---------|------------------|-----------------------|---------|------------------|-----------------------|
| | | Tra | affic Offe | ense | St | atus Offe | nse | M | isdemea | nor | | Felony | |
| Demo- graphic | Cohort | Filings | Adjudi- cated | % Adjudi- cated | Filings | Adjudi- cated | % Adjudi- cated | Filings | Adjudi- cated | % Adjudi- cated | Filings | Adjudi- cated | % Adjudi- cated |
| | 14-15 | 0 | 0 | 0% | 20 | 7 | 35% | 55 | 22 | 40% | 12 | 6 | 50% |
| Age Group | 16 | 1 | 0 | 0% | 18 | 7 | 39% | 58 | 23 | 40% | 6 | 5 | 83% |
| | 17 | 1 | 1 | 100% | 7 | 1 | 14% | 65 | 20 | 31% | 8 | 5 | 62% |
| | Female | 0 | 0 | 0% | 22 | 5 | 23% | 50 | 17 | 34% | 6 | 4 | 67% |
| Sex | Male | 2 | 1 | 50% | 23 | 10 | 43% | 124 | 47 | 38% | 20 | 12 | 60% |
| | Unknown | 0 | 0 | 0% | 0 | 0 | 0% | 4 | 1 | 25% | 0 | 0 | 0% |
| | Asian/P.I. | 0 | 0 | 0% | 0 | 0 | 0% | 1 | 0 | 0% | 0 | 0 | 0% |
| | Black | 0 | 0 | 0% | 4 | 0 | 0% | 34 | 10 | 29% | 11 | 5 | 45% |
| Race/ | Hispanic | 0 | 0 | 0% | 1 | 0 | 0% | 5 | 1 | 20% | 1 | 1 | 100% |
| Ethnicity | White | 0 | 0 | 0% | 18 | 8 | 44% | 111 | 42 | 38% | 5 | 2 | 40% |
| | Other | 0 | 0 | 0% | 0 | 0 | 0% | 2 | 0 | 0% | 2 | 2 | 100% |
| | Unknown | 2 | 1 | 50% | 22 | 7 | 32% | 25 | 12 | 48% | 7 | 6 | 86% |
| District Tot | tal | 2 | 1 | 50% | 45 | 15 | 33% | 178 | 65 | 37% | 26 | 16 | 62% |

| | | | | Juvenile | | • | udicatio d Age Gr | | ase Type | , | | | |
|------------|--------------|---------|------------------|-----------------------|---------|------------------|-----------------------|---------|------------------|-----------------------|---------|------------------|-----------------------|
| | | Tr | affic Offe | nse | St | atus Offe | nse | N | 1 is demear | nor | | Felony | |
| County | Age Group | Filings | Adjudi- cated | % Adjudi- cated |
| | 14-15 | 0 | 0 | 0% | 1 | 0 | 0% | 1 | 0 | 0% | 2 | 2 | 100% |
| Cass | 16 | 0 | 0 | 0% | 2 | 2 | 100% | 6 | 4 | 67% | 0 | 0 | 0% |
| | 17 | 0 | 0 | 0% | 0 | 0 | 0% | 3 | 2 | 67% | 0 | 0 | 0% |
| | 14-15 | 0 | 0 | 0% | 6 | 2 | 33% | 2 | 0 | 0% | 1 | 1 | 100% |
| Otoe | 16 | 1 | 0 | 0% | 1 | 0 | 0% | 7 | 3 | 43% | 1 | 1 | 100% |
| | 17 | 1 | 1 | 100% | 1 | 0 | 0% | 6 | 3 | 50% | 1 | 0 | 0% |
| | 14-15 | 0 | 0 | 0% | 13 | 5 | 38% | 52 | 22 | 42% | 9 | 3 | 33% |
| Sarpy | 16 | 0 | 0 | 0% | 15 | 5 | 33% | 45 | 16 | 36% | 5 | 4 | 80% |
| | 17 | 0 | 0 | 0% | 6 | 1 | 17% | 56 | 15 | 27% | 7 | 5 | 71% |
| District T | otal | 2 | 1 | 50% | 45 | 15 | 33% | 178 | 65 | 37% | 26 | 16 | 62% |

| | | | Ju | venile C | | * | dication and Sex | _ | ase Type | е, | | | |
|------------|---------|---------|------------------|-----------------------|---------|------------------|-----------------------|---------|------------------|-----------------------|---------|------------------|-----------------------|
| | | Tı | raffic Offe | nse | St | tatus Offe | nse | N | /lisdemear | nor | | Felony | |
| County | Sex | Filings | Adjudi- cated | % Adjudi- cated |
| | Female | 0 | 0 | 0% | 0 | 0 | 0% | 5 | 3 | 60% | 0 | 0 | 0% |
| Cass | Male | 0 | 0 | 0% | 3 | 2 | 67% | 5 | 3 | 60% | 2 | 2 | 100% |
| 04 | Female | 0 | 0 | 0% | 4 | 0 | 0% | 1 | 1 | 100% | 0 | 0 | 0% |
| Otoe | Male | 2 | 1 | 50% | 4 | 2 | 50% | 14 | 5 | 36% | 3 | 2 | 67% |
| | Female | 0 | 0 | 0% | 18 | 5 | 28% | 44 | 13 | 30% | 6 | 4 | 67% |
| Sarpy | Male | 0 | 0 | 0% | 16 | 6 | 38% | 105 | 39 | 37% | 15 | 8 | 53% |
| | Unknown | 0 | 0 | 0% | 0 | 0 | 0% | 4 | 1 | 25% | 0 | 0 | 0% |
| District 7 | Total | 2 | 1 | 50% | 45 | 15 | 33% | 178 | 65 | 37% | 26 | 16 | 62% |

| | | | Juv | | | d Adju | | _ | se Type | ÷, | | | |
|------------|------------|---------|------------------|-----------------------|---------|------------------|-----------------------|---------|------------------|-----------------------|---------|------------------|-----------------------|
| | | Tı | raffic Offe | nse | St | tatus Offe | nse | N | ⁄lisdemear | nor | | Felony | |
| County | Race | Filings | Adjudi- cated | % Adjudi- cated |
| Cass | White | 0 | 0 | 0% | 2 | 2 | 100% | 3 | 2 | 67% | 0 | 0 | 0% |
| Cass | Unknown | 0 | 0 | 0% | 1 | 0 | 0% | 7 | 4 | 57% | 2 | 2 | 100% |
| Otoe | Unknown | 2 | 1 | 50% | 8 | 2 | 25% | 15 | 6 | 40% | 3 | 2 | 67% |
| | Asian/P.I. | 0 | 0 | 0% | 0 | 0 | 0% | 1 | 0 | 0% | 0 | 0 | 0% |
| | Black | 0 | 0 | 0% | 4 | 0 | 0% | 34 | 10 | 29% | 11 | 5 | 45% |
| C | Hispanic | 0 | 0 | 0% | 1 | 0 | 0% | 5 | 1 | 20% | 1 | 1 | 100% |
| Sarpy | White | 0 | 0 | 0% | 16 | 6 | 38% | 108 | 40 | 37% | 5 | 2 | 40% |
| | Other | 0 | 0 | 0% | 0 | 0 | 0% | 2 | 0 | 0% | 2 | 2 | 100% |
| | Unknown | 0 | 0 | 0% | 13 | 5 | 38% | 3 | 2 | 67% | 2 | 2 | 100% |
| District 7 | Total | 2 | 1 | 50% | 45 | 15 | 33% | 178 | 65 | 37% | 26 | 16 | 62% |

Part (b) Juveniles Prosecuted in Adult Criminal Court - Case Type

Nebraska Revised Statute 24-1007 (b) Juveniles prosecuted in adult criminal court for felonies, misdemeanors, and traffic offenses. The information shall include juveniles sentenced to terms in adult jails and prisons and juveniles placed on adult probation.

Juveniles Prosecuted in Adult Criminal Court tables consist of criminal and traffic cases in county court and criminal cases in district court that reached the point of sentencing in 2021. Cases with multiple charges are counted once per case and reported as the most severe offense. Cases for juveniles ages 13 and below must be filed and stay in juvenile court; however, judges have the authority to allow these cases in criminal court. Therefore, only juveniles ages 14 through 17 at the time of the offense appear in adult criminal court data.

| Juveniles Prosecuted in Adult Criminal Court by Case Type District | | | | | | | | |
|--------------------------------------------------------------------------|--------|----------------|---------------|----------------|-----------------------------------------------|--|--|--|
| All Cases Felony | | | | | | | | |
| Demographic | Cohort | Total Cases | % of Total | Total Cases | % of Total for Case Type Group | | | |
| Age Group | 16 | 2 | 100% | 2 | 100% | | | |
| Race/Ethnicity | Black | 1 | 50% | 1 | 50% | | | |
| | White | 1 | 50% | 1 | 50% | | | |
| Sex | Male | 2 | 100% | 2 | 100% | | | |
| District Total | | 2 | 100% | 2 | 100% | | | |

| Juveniles Prosecuted in Adult Criminal Court by Case Type, County and Age Group | | | | | | | |
|---------------------------------------------------------------------------------------|--------------|--------------|---------|-------------|--------|--|--|
| County | Age Group | All Cases | Traffic | Misdemeanor | Felony | | |
| | Croup | # | # | # | # | | |
| Sarpy | 16 | 2 | 0 | 0 | 2 | | |
| District 7 | Total | 2 | 0 | 0 | 2 | | |

| Juveniles Prosecuted in Adult Criminal Court by Case Type, County and Sex | | | | | | | |
|---------------------------------------------------------------------------------|-------|-------------------|--------------|------------------|-------------|--|--|
| County | Sex | All Cases # | Traffic # | Misdemeanor # | Felony # | | |
| Sarpy | Male | 2 | 0 | 0 | 2 | | |
| District 7 | Total | 2 | 0 | 0 | 2 | | |

| Juveniles Prosecuted in Adult Criminal Court by Case Type, County and Race/Ethnicity | | | | | | |
|--------------------------------------------------------------------------------------------------|-------|--------------|--------|--|--|--|
| County | Race | All Cases | Felony | | | |
| | | # | # | | | |
| Carmy | Black | 1 | 1 | | | |
| Sarpy | White | 1 | 1 | | | |
| District 7 | Total | 2 | 2 | | | |

Part (b) Juveniles Prosecuted in Adult Criminal Court - Sentence

Nebraska Revised Statute 24-1007 (b) Juveniles prosecuted in adult criminal court for felonies, misdemeanors, and traffic offenses. The information shall include juveniles sentenced to terms in adult jails and prisons and juveniles placed on adult probation.

Juveniles Prosecuted in Adult Criminal Court tables include criminal and traffic cases in county court and criminal cases in district court that reached the point of sentencing in 2021. All sentencing types are included where multiple sentencing types occur within a case (ex. probation/jail). Youth who are sentenced to probation in Adult Court are supervised by Adult Probation. Average age at judgment is the mean calculated for each cohort at the time of their judgment date.

| Juveniles Prosecuted in Adult Criminal Court by Sentencing District | | | | | | | | | | | | |
|---------------------------------------------------------------------|--------|--------------------|---------------|--------------------------------|--------------------|----------------|--------------------------------|--------------------|----------------|--------------------------------|--------------------|----------------|
| | | Total C | ases | Probation | | | Jail | | Prison | | | |
| Demographic | Cohort | Number of Cases | % of Total | Average Age at Judgement | Number of Cases | % of Cohort | Average Age at Judgement | Number of Cases | % of Cohort | Average Age at Judgement | Number of Cases | % of Cohort |
| Age Group | 16 | 2 | 100% | 18 | 1 | 50% | 18 | 0 | 0% | 18 | 1 | 50% |
| Sex | Male | 2 | 100% | 18 | 1 | 50% | 18 | 0 | 0% | 18 | 1 | 50% |
| D /EII ' 'I | Black | 1 | 50% | 18 | 1 | 50% | 18 | 0 | 0% | 18 | 0 | 50% |
| Race/Ethnicity | White | 1 | 50% | 18 | 0 | 50% | 18 | 0 | 0% | 18 | 1 | 50% |
| District Total | | 2 | 100% | 18 | 1 | 50% | 18 | 0 | 0% | 18 | 1 | 50% |

Juveniles Prosecuted in Adult Criminal Court by Sentence, County and Age Group Total Probation Jail Prison Cases Age County Average Average Average Group Number Number Number Number Age at Age at Age at of Cases of Cases of Cases of Cases Judgement Judgement Judgement 16 1 18 18 1 Sarpy 2 18 0 2 18 0 18 District Total 18 1 1

Juveniles Prosecuted in Adult Criminal Court by Sentence, **County and Sex** Total Probation Jail Prison Cases County Sex Average Average Average Number Number Number Number Age at Age at Age at of Cases of Cases of Cases of Cases Judgement Judgement Judgement 18 18 0 18 1 Sarpy Male 2 1 2 18 0 District Total 18 1 18 1

Juveniles Prosecuted in Adult Criminal Court by Sentence, County and Race/Ethnicity Total Probation Jail Prison Cases County Race Average Average Average Number Number Number Number Age at Age at Age at of Cases of Cases of Cases of Cases Judgement Judgement Judgement 18 18 18 0 Black 1 1 0 Sarpy White 0 1 18 18 0 18 1 2 0 District Total 18 1 18 18 1

Part (c) Motions to Transfer Cases and Cases Transferred

Nebraska Revised Statute 24-1007 (c) The number of motions to transfer and the number of cases transferred to adult court from juvenile court and from adult criminal court to juvenile court.

The data represents motions to transfer filed in 2021 and transfers between court types which occurred in 2021. Therefore, the exact same subset of cases may not be represented in both columns. There can be multiple motions to transfer within a single case which, if filed in the same calendar year, would all be included in the counts below. Some cases may have a motion to transfer, but no transfer actually occurs.

| Motions to Transfer Courts and Transfers District | | | | | | | | | | |
|---------------------------------------------------|---------|---------------------------------------------|---------------|------------------------------|---------------|---------------------------------------------|-------------------------------|---------------------------|---------------|--|
| | | Juvenile Court to Adult Court | | | | Adu | Adult Court to Juvenile Court | | | |
| Demographic | Cohort | Motion to Transfer Juv to Adult | % of Total | Transfers Juv to Adult | % of Total | Motion to Transfer Adult to Juv | % of Total | Transfers Adult to Juv | % of Total | |
| | 14-15 | 0 | - | 0 | - | 1 | 12% | 0 | - | |
| Age Group | 16 | 0 | - | 0 | - | 4 | 50% | 1 | 50% | |
| | 17 | 1 | 100% | 0 | - | 3 | 38% | 1 | 50% | |
| | Black | 0 | - | 0 | - | 1 | 17% | 0 | - | |
| Race/Ethnicity | White | 1 | 100% | 0 | - | 5 | 83% | 2 | 100% | |
| | Unknown | 0 | - | 0 | - | 2 | - | 0 | - | |
| | Female | 0 | - | 0 | - | 1 | 14% | 1 | 50% | |
| Sex | Male | 1 | 100% | 0 | - | 6 | 86% | 1 | 50% | |
| | Unknown | 0 | - | 0 | - | 1 | - | 0 | - | |
| District Total | | 1 | - | 0 | - | 8 | - | 2 | - | |

| Motions to Transfer Courts and Transfers, County and Age Group | | | | | | | | | |
|-------------------------------------------------------------------|-------|--------------------------|------------------------|----------------------------------|---------------------|--|--|--|--|
| | | _ | e Court to It Court | Adult Court to Juvenile Court | | | | | |
| County Age Group | | Motion to Transfer | Cases Transfered | Motion to Transfer | Cases Transfered | | | | |
| Cass | 17 | 0 | 0 | 0 | 1 | | | | |
| Otoe | 16 | 0 | 0 | 1 | 0 | | | | |
| | 14-15 | 0 | 0 | 1 | 0 | | | | |
| Sarpy | 16 | 0 | 0 | 3 | 1 | | | | |
| | 17 | 1 | 0 | 3 | 0 | | | | |
| District 7 | Total | 1 | 0 | 8 | 2 | | | | |

| Motions to Transfer Courts and Transfers, County and Sex | | | | | | | | |
|-------------------------------------------------------------|---------|------------------------------|------------------------|----------------------------------|---------------------|--|--|--|
| | | | e Court to It Court | Adult Court to Juvenile Court | | | | |
| County | Sex | Sex Motion to Cases Transfer | | Motion to Transfer | Cases Transfered | | | |
| Cass | Female | 0 | 0 | 0 | 1 | | | |
| Otoe | Male | 0 | 0 | 1 | 0 | | | |
| | Female | 0 | 0 | 1 | 0 | | | |
| Sarpy | Male | 1 | 0 | 5 | 1 | | | |
| | Unknown | 0 | 0 | 1 | 0 | | | |
| District 7 | Total | 1 | 0 | 8 | 2 | | | |

| Motions to Transfer Courts and Transfers, County and Race/Ethnicity | | | | | | | | |
|------------------------------------------------------------------------|--------------------|--------------------------|------------------------|----------------------------------|---------------------|--|--|--|
| | | - | e Court to It Court | Adult Court to Juvenile Court | | | | |
| County | Race/ Ethnicity | Motion to Transfer | Cases Transfered | Motion to Transfer | Cases Transfered | | | |
| Cass | White | 0 | 0 | 0 | 1 | | | |
| Otoe | White | 0 | 0 | 1 | 0 | | | |
| | Black | 0 | 0 | 1 | 0 | | | |
| Sarpy | White | 1 | 0 | 4 | 1 | | | |
| | Unknown | 0 | 0 | 2 | 0 | | | |
| District 7 | Total | 1 | 0 | 8 | 2 | | | |

Part (d) Juvenile Probation Activity

Nebraska Revised Statute 24-1007 (d) Juveniles placed on juvenile probation, the number of juveniles on probation in out-of-home care, the number of juveniles completing probation, the number of motions to revoke probation and probation revocations, and the average length of time on probation.

The Juvenile Probation Activity - Youth data is provided from the Administrative Office of Probation's case management system, Nebraska Probation Application for Community Safety (NPACS). The table reports the number and percent of youth with various activity during the year. Youth are counted once in each category, regardless of the number of out-of-home placements, motions to revoke, or cases they may have in the year. Age groups are calculated specific to the activity as footnoted.

| | Juvenile Probation Activity District | | | | | | | | | | |
|----------------|--------------------------------------|---------------|------------------------|---------------|-------------------|-------------------------|---------------|--|--|--|--|
| Demographic | Cohort | | Placed on Probation | | of- ne ment | Satisfactory Release | | | | | |
| | | # of Youth | % of Total | # of Youth | % of Total | # of Youth | % of Total | | | | |
| | 11-13 | 22 | 9% | 12 | 10% | 14 | 6% | | | | |
| | 14-15 | 83 | 33% | 51 | 42% | 68 | 27% | | | | |
| Age Group | 16 | 57 | 23% | 12 | 10% | 58 | 23% | | | | |
| | 17 | 73 | 29% | 32 | 26% | 91 | 36% | | | | |
| | 18 | 15 | 6% | 14 | 12% | 21 | 8% | | | | |
| Cav | Female | 71 | 28% | 33 | 27% | 77 | 31% | | | | |
| Sex | Male | 179 | 72% | 88 | 73% | 175 | 69% | | | | |
| | Black | 43 | 17% | 12 | 10% | 29 | 12% | | | | |
| | Indian | 4 | 2% | 6 | 5% | 2 | 1% | | | | |
| Race | Other | 38 | 15% | 34 | 28% | 40 | 16% | | | | |
| | Pacific Islander | 1 | 0% | 0 | 0% | 0 | 0% | | | | |
| | White | 164 | 66% | 69 | 57% | 181 | 72% | | | | |
| Ethnicity | Hispanic | 34 | 14% | 26 | 21% | 42 | 17% | | | | |
| Ethnicity | Not Hispanic | 216 | 86% | 95 | 79% | 210 | 83% | | | | |
| District Total | | 250 | 100% | 121 | 100% | 252 | 100% | | | | |

^{1.} Age at which the probation term began. 2. Age at the first admission to out-of-home placement. 3. Age as of the file date for motion to revoke. 4. Age as of the disposition date for motion to revoke. 5. Age as of the disposition date for discharge from probation.

| | Ju | ıvenile | Proba Distr | | ctivity | | | |
|------------|-------|----------------|----------------|----------------------|---------------|-------------------------|---------------|--|
| County | Age | Place Proba | | Out- hor Place | ne | Satisfactory Release | | |
| | Group | # of Youth | % of Total | # of Youth | % of Total | # of Youth | % of Total | |
| | 11-13 | 6 | 2% | 2 | 2% | 0 | 0% | |
| | 14-15 | 6 | 2% | 4 | 3% | 0 | 0% | |
| Cass | 16 | 12 | 5% | 0 | 0% | 0 | 0% | |
| | 17 | 14 | 6% | 2 | 2% | 8 | 3% | |
| | 18 | 4 | 2% | 0 | 0% | 4 | 2% | |
| | 14-15 | 3 | 1% | 1 | 1% | 2 | 1% | |
| Otoe | 16 | 3 | 1% | 0 | 0% | 0 | 0% | |
| Otoe | 17 | 1 | 0% | 0 | 0% | 3 | 1% | |
| | 18 | 3 | 1% | 0 | 0% | 3 | 1% | |
| | 11-13 | 16 | 6% | 10 | 8% | 14 | 6% | |
| | 14-15 | 74 | 30% | 46 | 38% | 66 | 26% | |
| Sarpy | 16 | 42 | 17% | 12 | 10% | 58 | 23% | |
| | 17 | 58 | 23% | 30 | 25% | 80 | 32% | |
| | 18 | | 3% | 14 | 12% | 14 | 6% | |
| District 7 | Total | 250 | 100% | 121 | 100% | 252 | 100% | |

| Juvenile Probation Activity District | | | | | | | | | | |
|-----------------------------------------|------------|----------------|---------------|---------------------|---------------|-------------------------|---------------|--|--|--|
| County | Sex | Place Proba | | Out hor Place | me | Satisfactory Release | | | | |
| | | # of Youth | % of Total | # of Youth | % of Total | # of Youth | % of Total | | | |
| Cana | Female | 12 | 5% | 2 | 2% | 4 | 2% | | | |
| Cass | Male | 30 | 12% | 6 | 5% | 8 | 3% | | | |
| Otto | Female | 1 | 0% | 1 | 1% | 1 | 0% | | | |
| Otoe | Male | 9 | 4% | 0 | 0% | 7 | 3% | | | |
| Carny | Female | 58 | 23% | 30 | 25% | 72 | 29% | | | |
| загру | Sarpy Male | | 56% | 82 | 68% | 160 | 63% | | | |
| District Total | | 250 | 100% | 121 | 100% | 252 | 100% | | | |

| | Juvenile Probation Activity District | | | | | | | | | | |
|-----------------------|--------------------------------------|------------------------|---------------|----------------------|---------------|-------------------------|---------------|--|--|--|--|
| County | Race | Placed on Probation | | Out- hor Place | ne | Satisfactory Release | | | | | |
| | | # of Youth | % of Total | # of Youth | % of Total | # of Youth | % of Total | | | | |
| | White | 36 | 14% | 6 | 5% | 12 | 5% | | | | |
| Cass | Indian | 4 | 2% | 2 | 2% | 0 | 0% | | | | |
| | Black | 2 | 1% | 0 | 0% | 0 | 0% | | | | |
| | Black | 1 | 0% | 0 | 0% | 1 | 0% | | | | |
| Otoe | White | 8 | 3% | 1 | 1% | 7 | 3% | | | | |
| | Pacific Islander | 1 | 0% | 0 | 0% | 0 | 0% | | | | |
| | Black | 40 | 16% | 12 | 10% | 28 | 11% | | | | |
| Carmi | Indian | | 0% | 4 | 3% | 2 | 1% | | | | |
| Sarpy | Other | 38 | 15% | 34 | 28% | 40 | 16% | | | | |
| | White | | 48% | 62 | 51% | 162 | 64% | | | | |
| District ⁻ | Total | 250 | 100% | 121 | 100% | 252 | 100% | | | | |

| Juvenile Probation Activity District | | | | | | | | | |
|--------------------------------------|--------------|------------------------|---------------|----------------------|---------------|-------------------------|---------------|--|--|
| County | Ethnicity | Placed on Probation | | Out- hor Place | ne | Satisfactory Release | | | |
| | | # of Youth | % of Total | # of Youth | % of Total | # of Youth | % of Total | | |
| Cass | Hispanic | 0 | 0% | 0 | 0% | 2 | 1% | | |
| Cass | Not Hispanic | 42 | 17% | 8 | 7% | 10 | 4% | | |
| Otoe | Not Hispanic | 10 | 4% | 1 | 1% | 8 | 3% | | |
| Carry | Hispanic | | 14% | 26 | 21% | 40 | 16% | | |
| Sarpy | Not Hispanic | | 66% | 86 | 71% | 192 | 76% | | |
| District Total | | 250 | 100% | 121 | 100% | 252 | 100% | | |

Part (d) Juvenile Probation - Youth Risk Level and Length of Probation

Nebraska Revised Statute 24-1007 (d) Juveniles placed on juvenile probation, the number of juveniles on probation in out-of-home care, the number of juveniles completing probation, the number of motions to revoke probation and probation revocations, and the average length of time on probation.

Youth Level of Service/Case Management Inventory (YLS/CMI) is an assessment tool used to systematically measure risk for recidivism and appropriate supervision intensity for youth on probation. The following table shows the classification results of youth that entered into Probation in 2021, and another set of youth that discharged from Probation in 2021. Youth that are assessed at low or moderate low risk are matched to JCBR supervision and those assessed at high or moderate high risk are matched to JCBI supervision intensity

| | Youth Risk Levels and Length of Probation District | | | | | | | | | | |
|------------------|----------------------------------------------------|----------------------------------|---------------|--------------------|--------------|------------------------------------|--------------------|-----------------------------|-------------------------------|--|--|
| | | Youth | Starting | g Probation | Youth | Discharged t | from Probation | Average Length of Probation | | | |
| Demo- graphic | Cohort | JCBR/ Low/ Moderate Low | JCBI/ High | No Assessment** | JCBR/ Low | JCBI/ High/ Moderate High | No Assessment** | Total Youth | Avg Length of Probation | | |
| | 11-13 | 10 | 12 | - | 6 | - | - | 6.0 | 5.0 | | |
| | 14-15 | 23 | 60 | - | 24 | 9 | - | 33.0 | 7.1 | | |
| Age Group | 16 | 18 | 39 | - | 20 | 21 | - | 41.0 | 9.9 | | |
| | 17 | 28 | 41 | 4 | 47 | 37 | 4 | 88.0 | 9.2 | | |
| | 18 | 7 | 8 | - | 51 | 69 | - | 120.0 | 15.9 | | |
| Sav | Female | 15 | 52 | 4 | 48 | 35 | 4 | 87 | 8.6 | | |
| Sex | Male | 71 | 108 | - | 100 | 101 | 1 | 201 | 13.1 | | |
| | Am. Indian | - | 4 | - | - | 4 | - | 4.0 | 9.0 | | |
| | Asian/P.I. | - | 1 | - | - | - | - | 0.0 | - | | |
| Race | Black | 14 | 29 | - | 16 | 15 | - | 31.0 | 12.4 | | |
| | White | 66 | 98 | - | 98 | 103 | - | 201.0 | 12.0 | | |
| | Other | 6 | 28 | 4 | 34 | 14 | 4 | 52.0 | 10.7 | | |
| Filouinit | Hispanic | 8 | 26 | - | 30 | 22 | - | 52.0 | 11.5 | | |
| Ethnicity | Not Hispanic | 78 | 134 | 4 | 118 | 114 | 4 | 236.0 | 11.8 | | |
| District Tota | al | 86 | 160 | 4 | 148 | 136 | 4 | 288 | 11.8 | | |

| | Youth Risk Levels and Length of Probation by County and Age Group | | | | | | | | | | | |
|----------|-------------------------------------------------------------------|----------------------------------|---------------|--------------------|--------------|------------------------------------|-----------------------------|----------------|-------------------------------|--|--|--|
| | | Youth | Starting | g Probation | Youth | Discharged 1 | Average Length of Probation | | | | | |
| County | Age Group | JCBR/ Low/ Moderate Low | JCBI/ High | No Assessment** | JCBR/ Low | JCBI/ High/ Moderate High | No Assessment** | Total Youth | Avg Length of Probation | | | |
| | 11-13 | 2 | 4 | - | - | - | - | 0 | - | | | |
| | 14-15 | 2 | 4 | - | - | - | - | 0 | - | | | |
| Cass | 16 | 6 | 6 | - | - | - | - | 0 | - | | | |
| | 17 | 8 | 6 | - | 2 | 4 | - | 6 | 7.3 | | | |
| | 18 | 4 | - | - | 8 | - | - | 8 | 6.0 | | | |
| | 14-15 | 1 | 2 | - | - | 1 | - | 1 | 6.0 | | | |
| Otoe | 16 | - | 3 | - | - | 1 | - | 1 | 10.0 | | | |
| Otoe | 17 | - | 1 | - | 1 | 1 | - | 2 | 5.5 | | | |
| | 18 | 1 | 2 | - | 1 | 3 | - | 4 | 4.2 | | | |
| | 11-13 | 8 | 8 | - | 6 | - | - | 6 | 5.0 | | | |
| | 14-15 | 20 | 54 | - | 24 | 10 | - | 34 | 8.6 | | | |
| Sarpy | 16 | 12 | 30 | - | 20 | 18 | - | 38 | 8.7 | | | |
| | 17 | 20 | 34 | 4 | 44 | 32 | 4 | 80 | 9.4 | | | |
| | 18 | 2 | 6 | - | 42 | 66 | - | 108 | 17.0 | | | |
| District | District Total 86 160 4 148 136 | | | | | | | | | | | |

| | Youth Risk Levels and Length of Probation by County and Sex | | | | | | | | | | |
|--------------------------|-------------------------------------------------------------|------------------------------|---------------|--------------------|--------------|--------------------------------|--------------------|--------------------------------|-------------------------------|--|--|
| Youth Starting Probation | | | | | | Discharged f | rom Probation | Average Length of Probation | | | |
| County | Sex | JCBR/Low/ Moderate Low | JCBI/ High | No Assessment** | JCBR/ Low | JCBI/High/ Moderate High | No Assessment** | Total Youth | Avg Length of Probation | | |
| C | Female | 6 | 6 | - | 2 | 2 | - | 4 | 3.5 | | |
| Cass | Male | 16 | 14 | - | 8 | 2 | - | 10 | 7.8 | | |
| Ohere | Female | 1 | - | - | - | 1 | - | 1 | 10.0 | | |
| Otoe | Male | 1 | 8 | - | 2 | 5 | - | 7 | 4.9 | | |
| Carmy | Female | 8 | 46 | 4 | 46 | 32 | 4 | 82 | 8.9 | | |
| Sarpy Male 54 86 - | | - | 90 | 94 | - | 184 | 13.7 | | | | |
| District T | otal | 86 | 160 | 4 | 148 | 136 | 4 | 288 | 11.8 | | |

| | Youth Risk Levels and Length of Probation by County and Race | | | | | | | | | | |
|----------|--------------------------------------------------------------|----------------------------------|---------------|--------------------|--------------|------------------------------------|--------------------|-----------------------------|-------------------------------|--|--|
| | | Youth | Starting | ; Probation | Youth | Discharged f | from Probation | Average Length of Probation | | | |
| County | Race | JCBR/ Low/ Moderate Low | JCBI/ High | No Assessment** | JCBR/ Low | JCBI/ High/ Moderate High | No Assessment** | Total Youth | Avg Length of Probation | | |
| | Am. Indian | - | 4 | - | - | - | - | 0 | - | | |
| Cass | Black | 2 | - | - | - | - | - | 0 | - | | |
| | White | 20 | 16 | - | 10 | 4 | - | 14 | 6.6 | | |
| | Asian/P.I. | 1 | 1 | - | - | - | - | 0 | - | | |
| Otoe | Black | - | 1 | - | - | 1 | - | 1 | 3.0 | | |
| | White | 2 | 6 | - | 2 | 5 | - | 7 | 5.9 | | |
| | Am. Indian | - | - | - | - | 4 | - | 4 | 9.0 | | |
| Carny | Black | 12 | 28 | - | 16 | 14 | - | 30 | 12.7 | | |
| Sarpy | White | 44 | 76 | - | 86 | 94 | - | 180 | 12.7 | | |
| | Other | 6 | 28 | 4 | 34 | 14 | 4 | 52 | 10.7 | | |
| District | Total | 86 | 160 | 4 | 148 | 136 | 4 | 288 | 11.8 | | |

| | Youth Risk Levels and Length of Probation by County and Ethnicity | | | | | | | | | | |
|--------------------------|-------------------------------------------------------------------|---------------------------------------------------------|----|--------------------|--------------|------------------------------------|--------------------------------|----------------|-------------------------------|--|--|
| | | Youth Starting Probation | | | | Discharged f | Average Length of Probation | | | | |
| County | Ethnicity | JCBR/ JCBI/ No Low/ High Assessme Moderate Low | | No Assessment** | JCBR/ Low | JCBI/ High/ Moderate High | No Assessment** | Total Youth | Avg Length of Probation | | |
| C | Hispanic | - | - | - | 2 | - | - | 2 | 8.0 | | |
| Cass | Not Hispanic | 22 | 20 | - | 8 | 4 | - | 12 | 6.3 | | |
| Otoe | Not Hispanic | 2 | 8 | - | 2 | 6 | - | 8 | 5.5 | | |
| C | Hispanic | panic 8 26 | | - | 28 | 22 | - | 50 | 11.6 | | |
| Sarpy Not Hispanic 54 10 | | 106 | 4 | 108 | 104 | 4 | 216 | 12.4 | | | |
| District 7 | District Total 86 160 4 | | | | 148 | 136 | 4 | 288 | 11.8 | | |

Part (e) Juveniles Access to Counsel

Nebraska Revised Statute 24-1007 (e) juveniles with and without access to counsel in juvenile and adult court, both appointed and retained.

The Juveniles Access to Counsel table displays the percent of juveniles represented by an attorney in criminal cases from county court and district court and juvenile cases from county court and separate juvenile court. Data includes new cases filed and cases transferred from one county to another during calendar year 2021. Cases filed in 2021 may not have reached the sentencing/adjudication stage of proceedings. Cases for juveniles ages 13 and below must be filed and stay in juvenile court.

| | Juvenile Access to Counsel District | | | | | | | | | | |
|-----------------|-------------------------------------|-------------------------------------|-------------------------|-------------------|-------------------|-------------------------------------|-------------------------|-------------------|-------------------|--|--|
| | | | Criminal C | ourt Cases | | Juvenile Court Cases | | | | | |
| Demographic | Cohort | Total Criminal Court Cases | # Without Counsel | # With Counsel | % With Counsel | Total Juvenile Court Cases | # Without Counsel | # With Counsel | % With Counsel | | |
| | 11-13 | 1 | 0 | 1 | 100% | 52 | 0 | 52 | 100% | | |
| Ago Group | 14-15 | 8 | 2 | 6 | 75% | 138 | 0 | 138 | 100% | | |
| Age Group | 16 | 45 | 33 | 12 | 27% | 133 | 2 | 131 | 98% | | |
| | 17 | 73 | 50 | 23 | 32% | 98 | 1 | 97 | 99% | | |
| | Female | 25 | 20 | 5 | 20% | 135 | 0 | 135 | 100% | | |
| Sex | Male | 97 | 64 | 33 | 34% | 281 | 3 | 278 | 99% | | |
| | Unknown | 5 | 1 | 4 | 80% | 5 | 0 | 5 | 100% | | |
| | Asian/P.I. | - | - | - | - | 1 | 0 | 1 | 100% | | |
| | Black | 12 | 8 | 4 | 33% | 70 | 0 | 70 | 100% | | |
| Daga (Ethniait) | Hispanic | 24 | 22 | 2 | 8 % | 11 | 0 | 11 | 100% | | |
| Race/Ethnicity | White | 83 | 52 | 31 | 37% | 209 | 0 | 209 | 100% | | |
| | Other | 1 | 1 | 0 | 0% | 4 | 0 | 4 | 100% | | |
| | Unknown | 7 | 2 | 5 | 71% | 126 | 3 | 123 | 98% | | |
| District Total | | 127 | 85 | 42 | 33% | 421 | 3 | 418 | 99% | | |

| | Juvenile Access to Counsel by County and Age Group | | | | | | | | | | |
|------------------------------------|-----------------------------------------------------|-------------------------------------|-------------------------|-------------------|-------------------|-------------------------------------|-------------------------|-------------------|-------------------|--|--|
| | | | Criminal C | ourt Cases | | | Juvenile C | ourt Cases | | | |
| County | Age Group | Total Criminal Court Cases | # Without Counsel | # With Counsel | % With Counsel | Total Juvenile Court Cases | # Without Counsel | # With Counsel | % With Counsel | | |
| | 11-13 | - | - | - | - | 5 | 0 | 5 | 100% | | |
| Cass | 14-15 | - | - | - | - | 6 | 0 | 6 | 100% | | |
| Cass | 16 | 2 | 2 | 0 | 0% | 17 | 0 | 17 | 100% | | |
| | 17 | 4 | 4 | 0 | 0% | 6 | 0 | 6 | 100% | | |
| | 11-13 | - | - | - | - | 3 | 0 | 3 | 100% | | |
| Otoe | 14-15 | - | - | 1 | - | 16 | 0 | 16 | 100% | | |
| Otoe | 16 | 13 | 9 | 4 | 31% | 17 | 2 | 15 | 88% | | |
| | 17 | 4 | 4 | 0 | 0% | 10 | 1 | 9 | 90% | | |
| | 11-13 | 1 | 0 | 1 | 100% | 44 | 0 | 44 | 100% | | |
| Sarny | 14-15 | 8 | 2 | 6 | 75% | 116 | 0 | 116 | 100% | | |
| Sarpy | 16 | 30 | 22 | 8 | 27% | 99 | 0 | 99 | 100% | | |
| | 17 | 65 | 42 | 23 | 35% | 82 | 0 | 82 | 100% | | |
| District Total 127 85 42 33% 421 3 | | | | | | | | | 99% | | |

| | Juvenile Access to Counsel by County and Sex | | | | | | | | | | | | | |
|------------|----------------------------------------------|-------------------------------------|-------------------------|-------------------|-------------------|-------------------------------------|-------------------------|-------------------|-------------------|--|--|--|--|--|
| | | | Criminal C | ourt Cases | | Juvenile Court Cases | | | | | | | | |
| County | Sex | Total Criminal Court Cases | # Without Counsel | # With Counsel | % With Counsel | Total Juvenile Court Cases | # Without Counsel | # With Counsel | % With Counsel | | | | | |
| Cass | Female | 3 | 3 | 0 | 0% | 14 | 0 | 14 | 100% | | | | | |
| Cass | Male | 3 | 3 | 0 | 0% | 20 | 0 | 20 | 100% | | | | | |
| | Female | 3 | 3 | 0 | 0% | 10 | 0 | 10 | 100% | | | | | |
| Otoe | Male | 12 | 9 | 3 | 25% | 36 | 3 | 33 | 92% | | | | | |
| | Unknown | 2 | 1 | 1 | 50% | - | - | - | - | | | | | |
| | Female | 19 | 14 | 5 | 26% | 111 | 0 | 111 | 100% | | | | | |
| Sarpy | Male | 82 | 52 | 30 | 37% | 225 | 0 | 225 | 100% | | | | | |
| | Unknown | 3 | 0 | 3 | 100% | 5 | 0 | 5 | 100% | | | | | |
| District 7 | Γotal | 127 | 85 | 42 | 33% | 421 | 3 | 418 | 99% | | | | | |

| | Juvenile Access to Counsel by County and Race/Ethnicity | | | | | | | | | | | | | |
|------------|------------------------------------------------------------|-------------------------------------|-------------------------|-------------------|-------------------|-------------------------------------|-------------------------|-------------------|-------------------|--|--|--|--|--|
| | | | Juvenile C | ourt Cases | | | Criminal C | ourt Cases | | | | | | |
| County | Race/ Ethnicity | Total Juvenile Court Cases | # Without Counsel | # With Counsel | % With Counsel | Total Criminal Court Cases | # Without Counsel | # With Counsel | % With Counsel | | | | | |
| | Black | 1 | 0 | 1 | 100% | - | - | - | - | | | | | |
| Cass | White | 9 | 0 | 100% | 6 | 6 | 0 | 0% | | | | | | |
| | Unknown | 24 | 0 | 24 | 100% | - | - | - | 1 | | | | | |
| | Hispanic | - | - | - | - | 3 | 3 | 0 | 0% | | | | | |
| Otoe | White | - | - | - | - | 12 | 9 | 3 | 25% | | | | | |
| | Unknown | 46 | 3 | 43 | 93% | 2 | 1 | 1 | 50% | | | | | |
| | Asian/P.I. | 1 | 0 | 1 | 100% | - | - | - | 1 | | | | | |
| | Black | 69 | 0 | 69 | 100% | 12 | 8 | 4 | 33% | | | | | |
| Sarny | Hispanic | 11 | 0 | 11 | 100% | 21 | 19 | 2 | 10% | | | | | |
| Sarpy | White | 200 | 0 | 200 | 100% | 65 | 37 | 28 | 43% | | | | | |
| | Other | 4 | 0 | 4 | 100% | 1 | 1 | 0 | 0% | | | | | |
| | Unknown | 56 | 0 | 56 | 100% | 5 | 1 | 4 | 80% | | | | | |
| District 7 | Total | 421 | 3 | 418 | 99% | 127 | 85 | 42 | 33% | | | | | |

Part (a) Juvenile Petitions and Adjudications

Nebraska Revised Statute 24-1007 (a) Juveniles prosecuted in juvenile court under subdivision (1), (2), (3)(b), or (4) of section 43-247, including the total number of filings and adjudications.

The Juvenile Petitions and Adjudications tables report the number of new juvenile cases and corresponding percent of adjudications by case type and demographic group for cases filed in 2021. The data consists of both county court and separate juvenile court cases. Only the most serious offense is counted for cases with multiple charges, pleas or findings. Cases are counted in the Admit column if at least one charge was admitted to in court. Supplemental petitions are not included in this data set. Cases filed in 2021 may not have reached the adjudication stage of proceedings. Juvenile cases where the age is unknown, if any, are included in the report.

| | Juvenile Petitions and Adjudication by Case Type District | | | | | | | | | | | | | |
|--------------------|-----------------------------------------------------------|---------|------------------|-----------------------|---------|------------------|-----------------------|---------|------------------|-----------------------|--|--|--|--|
| | | St | atus Offe | nse | М | lisdemea | nor | Felony | | | | | | |
| Demo- graphic | Cohort | Filings | Adjudi- cated | % Adjudi- cated | Filings | Adjudi- cated | % Adjudi- cated | Filings | Adjudi- cated | % Adjudi- cated | | | | |
| | 14-15 | 77 | 39 | 51% | 53 | 43 | 81% | 21 | 20 | 95% | | | | |
| Age Group | 16 | 31 | 16 | 52% | 24 | 18 | 75% | 5 | 5 | 100% | | | | |
| 0.004 | 17 | 0 | 0 | 0% | 39 | 31 | 79% | 8 | 6 | 75% | | | | |
| | Female | 50 | 25 | 50% | 48 | 37 | 77% | 2 | 1 | 50% | | | | |
| Sex | Male | 58 | 30 | 52% | 68 | 55 | 81% | 31 | 29 | 94% | | | | |
| | Unknown | 0 | 0 | 0% | 0 | 0 | 0% | 1 | 1 | 100% | | | | |
| | Am. Indian | 2 | 0 | 0% | 8 | 7 | 88% | 2 | 2 | 100% | | | | |
| | Asian/P.I. | 1 | 0 | 0% | 2 | 2 | 100% | 3 | 3 | 100% | | | | |
| | Black | 21 | 9 | 43% | 32 | 22 | 69% | 5 | 4 | 80% | | | | |
| Race/ Ethnicity | Hispanic | 24 | 14 | 58% | 16 | 11 | 69% | 2 | 2 | 100% | | | | |
| Lamilerty | White | 53 | 31 | 58% | 52 | 44 | 85% | 20 | 19 | 95% | | | | |
| | Other | 2 | 1 | 50% | 0 | 0 | 0% | 0 | 0 | 0% | | | | |
| | Unknown | | 0 | 0% | 6 | 6 | 100% | 2 | 1 | 50% | | | | |
| District Tot | tal | 108 | 55 | 51% | 116 | 92 | 79% | 34 | 31 | 91% | | | | |

Part (b) Juveniles Prosecuted in Adult Criminal Court - Case Type

Nebraska Revised Statute 24-1007 (b) Juveniles prosecuted in adult criminal court for felonies, misdemeanors, and traffic offenses. The information shall include juveniles sentenced to terms in adult jails and prisons and juveniles placed on adult probation.

Juveniles Prosecuted in Adult Criminal Court tables consist of criminal and traffic cases in county court and criminal cases in district court that reached the point of sentencing in 2021. Cases with multiple charges are counted once per case and reported as the most severe offense. Cases for juveniles ages 13 and below must be filed and stay in juvenile court; however, judges have the authority to allow these cases in criminal court. Therefore, only juveniles ages 14 through 17 at the time of the offense appear in adult criminal court data.

| Juv | Juveniles Prosecuted in Adult Criminal Court by Case Type District | | | | | | | | | | | | | |
|----------------|--------------------------------------------------------------------------|----------------|---------------|----------------|-----------------------------------------------|----------------|-----------------------------------------------|--|--|--|--|--|--|--|
| | | All C | Cases | Misde | meanor | Felony | | | | | | | | |
| Demographic | Cohort | Total Cases | % of Total | Total Cases | % of Total for Case Type Group | Total Cases | % of Total for Case Type Group | | | | | | | |
| Age Group | 16 | 2 | 20% | 0 | - | 2 | 25% | | | | | | | |
| | 17 | 8 | 80% | 2 | 100% | 6 | 75% | | | | | | | |
| Race/Ethnicity | Black | 2 | 29% | 0 | - | 2 | 40% | | | | | | | |
| | Hispanic | 1 | 14% | 1 | 50% | 0 | - | | | | | | | |
| | White | 4 | 57% | 1 | 50% | 3 | 60% | | | | | | | |
| | Unknown | 3 | - | 0 | - | 3 | - | | | | | | | |
| Sex | Female | 1 | 10% | 1 | 50% | 0 | - | | | | | | | |
| | Male | 9 | 90% | 1 | 50% | 8 | 100% | | | | | | | |
| District Total | | 10 | 100% | 2 | 20% | 8 | 80% | | | | | | | |

Part (b) Juveniles Prosecuted in Adult Criminal Court - Sentence

Nebraska Revised Statute 24-1007 (b) Juveniles prosecuted in adult criminal court for felonies, misdemeanors, and traffic offenses. The information shall include juveniles sentenced to terms in adult jails and prisons and juveniles placed on adult probation.

Juveniles Prosecuted in Adult Criminal Court tables include criminal and traffic cases in county court and criminal cases in district court that reached the point of sentencing in 2021. All sentencing types are included where multiple sentencing types occur within a case (ex. probation/jail). Youth who are sentenced to probation in Adult Court are supervised by Adult Probation. Average age at judgment is the mean calculated for each cohort at the time of their judgment date.

| | Juveniles Prosecuted in Adult Criminal Court by Sentencing District | | | | | | | | | | | | | | |
|----------------|---------------------------------------------------------------------|--------------------|---------------|--------------------------------|--------------------|----------------|--------------------------------|--------------------|----------------|--------------------------------|--------------------|----------------|--|--|--|
| | | Total C | ases | Probation | | | | Jail | | | Prison | | | | |
| Demographic | Cohort | Number of Cases | % of Total | Average Age at Judgement | Number of Cases | % of Cohort | Average Age at Judgement | Number of Cases | % of Cohort | Average Age at Judgement | Number of Cases | % of Cohort | | | |
| Ago Croup | 16 | 2 | 20% | 18 | 0 | 0% | 18 | 0 | 0% | 18 | 2 | 100% | | | |
| Age Group | 17 | 8 | 80% | 18 | 2 | 25% | 18 | 1 | 12% | 18 | 5 | 62% | | | |
| 6 | Male | 9 | 90% | 18 | 2 | 0% | 18 | 0 | 0% | 18 | 7 | 100% | | | |
| Sex | Female | 1 | 10% | 18 | 0 | 25% | 18 | 1 | 12% | 18 | 0 | 62% | | | |
| | White | 4 | 57% | 18 | 1 | 0% | 18 | 0 | 0% | 18 | 3 | 100% | | | |
| D /511'-'1 | Hispanic | 1 | 14% | 18 | 0 | 25% | 18 | 1 | 12% | 18 | 0 | 62% | | | |
| Race/Ethnicity | Black | 2 | 29% | 18 | 0 | 25% | 18 | 0 | 12% | 18 | 2 | 62% | | | |
| | Unknown | 3 | 0% | 17 | 1 | 25% | 17 | 0 | 12% | 17 | 2 | 62% | | | |
| District Total | District Total 10 100% 18 2 0% 18 1 0% 18 7 1009 | | | | | | | | | | | 100% | | | |

Part (c) Motions to Transfer Cases and Cases Transferred

Nebraska Revised Statute 24-1007 (c) The number of motions to transfer and the number of cases transferred to adult court from juvenile court and from adult criminal court to juvenile court.

The data represents motions to transfer filed in 2021 and transfers between court types which occurred in 2021. Therefore, the exact same subset of cases may not be represented in both columns. There can be multiple motions to transfer within a single case which, if filed in the same calendar year, would all be included in the counts below. Some cases may have a motion to transfer, but no transfer actually occurs.

| | Motions to Transfer Courts and Transfers District | | | | | | | | | | | | | |
|----------------|---------------------------------------------------|---------------------------------------------|---------------|------------------------------|---------------|---------------------------------------------|---------------|---------------------------|---------------|--|--|--|--|--|
| | | Juveni | le Court | t to Adult C | ourt | Adu | lt Court | to Juvenile Cour | t | | | | | |
| Demographic | Cohort | Motion to Transfer Juv to Adult | % of Total | Transfers Juv to Adult | % of Total | Motion to Transfer Adult to Juv | % of Total | Transfers Adult to Juv | % of Total | | | | | |
| | 11-13 | 0 | - | 0 | - | 1 | 14% | 0 | - | | | | | |
| Age Group | 14-15 | 1 | 25% | 0 | - | 0 | - | 0 | - | | | | | |
| Age Group | 16 | 0 | - | 0 | - | 1 | 14% | 0 | - | | | | | |
| | 17 | 3 | 75% | 1 | 100% | 5 | 71% | 0 | - | | | | | |
| | Black | 1 | 25% | 0 | - | 3 | 60% | 0 | - | | | | | |
| D /Ftl : - : t | Hispanic | 1 | 25% | 0 | - | 0 | - | 0 | - | | | | | |
| Race/Ethnicity | White | 2 | 50% | 1 | 100% | 2 | 40% | 0 | - | | | | | |
| | Unknown | 0 | - | 0 | - | 2 | - | 0 | - | | | | | |
| Sav | Female | 2 | 50% | 1 | 100% | 1 | 14% | 0 | - | | | | | |
| Sex | Male | 2 | 50% | 0 | - | 6 | 86% | 0 | - | | | | | |
| District Total | | 4 | - | 1 | - | 7 | - | 0 | - | | | | | |

Part (d) Juvenile Probation Activity

Nebraska Revised Statute 24-1007 (d) Juveniles placed on juvenile probation, the number of juveniles on probation in out-of-home care, the number of juveniles completing probation, the number of motions to revoke probation and probation revocations, and the average length of time on probation.

The Juvenile Probation Activity - Youth data is provided from the Administrative Office of Probation's case management system, Nebraska Probation Application for Community Safety (NPACS). The table reports the number and percent of youth with various activity during the year. Youth are counted once in each category, regardless of the number of out-of-home placements, motions to revoke, or cases they may have in the year. Age groups are calculated specific to the activity as footnoted.

| | Juvenile Probation Activity District | | | | | | | | | | | | |
|------------------------|--------------------------------------|----------------|---------------|-----------------------|---------------|-------------------------|---------------|--|--|--|--|--|--|
| Demographic | Cohort | Place Proba | | Out- hor Placer | ne | Satisfactory Release | | | | | | | |
| | | # of Youth | % of Total | # of Youth | % of Total | # of Youth | % of Total | | | | | | |
| | 11-13 | 26 | 5% | 14 | 4% | 30 | 7% | | | | | | |
| | 14-15 | 176 | 36% | 126 | 34% | 178 | 40% | | | | | | |
| Age Group | 16 | 112 | 23% | 76 | 20% | 102 | 23% | | | | | | |
| | 17 | 140 | 29% | 100 | 27% | 108 | 24% | | | | | | |
| | 18 | 36 | 7% | 60 | 16% | 26 | 6% | | | | | | |
| C | Female | 188 | 38% | 138 | 37% | 166 | 37% | | | | | | |
| Sex | Male | 302 | 62% | 238 | 63% | 278 | 63% | | | | | | |
| | Black | 126 | 26% | 98 | 26% | 118 | 27% | | | | | | |
| | Indian | 44 | 9% | 52 | 14% | 28 | 6% | | | | | | |
| Race | Other | 22 | 4% | 30 | 8% | 12 | 3% | | | | | | |
| | Pacific Islander | 14 | 3% | 8 | 2% | 4 | 1% | | | | | | |
| | White | 284 | 58% | 188 | 50% | 282 | 64% | | | | | | |
| Cthuisit. | Hispanic | 114 | 23% | 88 | 23% | 94 | 21% | | | | | | |
| Ethnicity Not Hispanic | | 376 | 77% | 288 | 77% | 350 | 79% | | | | | | |
| District Total | | 490 | 100% | 376 | 100% | 444 | 100% | | | | | | |

^{1.} Age at which the probation term began. 2. Age at the first admission to out-of-home placement. 3. Age as of the file date for motion to revoke. 4. Age as of the disposition date for motion to revoke. 5. Age as of the disposition date for discharge from probation.

Part (d) Juvenile Probation - Youth Risk Level and Length of Probation

Nebraska Revised Statute 24-1007 (d) Juveniles placed on juvenile probation, the number of juveniles on probation in out-of-home care, the number of juveniles completing probation, the number of motions to revoke probation and probation revocations, and the average length of time on probation.

Youth Level of Service/Case Management Inventory (YLS/CMI) is an assessment tool used to systematically measure risk for recidivism and appropriate supervision intensity for youth on probation. The following table shows the classification results of youth that entered into Probation in 2021, and another set of youth that discharged from Probation in 2021. Youth that are assessed at low or moderate low risk are matched to JCBR supervision and those assessed at high or moderate high risk are matched to JCBI supervision intensity

| | Youth R | | and Le Distric | | of Probatio | on | | |
|------------------|------------------------|----------------------------------|-------------------|--------------|------------------------------------|-----------------------------|-------------------------------|--|
| | | Youth Sta Probati | _ | | Discharged Probation | Average Length of Probation | | |
| Demo- graphic | Cohort | JCBR/ Low/ Moderate Low | JCBI/ High | JCBR/ Low | JCBI/ High/ Moderate High | Total Youth | Avg Length of Probation | |
| | 11-13 | 6 | 20 | - | - | 0 | - | |
| | 14-15 | 72 | 104 | 64 | 18 | 82 | 7.9 | |
| Age Group | 16 | 38 | 74 | 40 | 42 | 82 | 11.1 | |
| | 17 | 60 | 80 | 86 | 70 | 156 | 13.9 | |
| | 18 | 22 | 14 | 106 | 148 | 254 | 20.6 | |
| Sex | Female | 70 | 118 | 100 | 100 | 200 | 15.3 | |
| Sex | Male | 128 | 174 | 196 | 178 | 374 | 15.8 | |
| | Am. Indian | 12 | 32 | 16 | 20 | 36 | 23.4 | |
| | Asian/P.I. | 6 | 8 | 8 | - | 8 | 8.8 | |
| Race | Black | 52 | 74 | 74 | 98 | 172 | 14.5 | |
| | White | 118 | 166 | 188 | 150 | 338 | 15.2 | |
| | Other | 10 | 12 | 10 | 10 | 20 | 20.6 | |
| Ethnicity | Hispanic | | 66 | 68 | 58 | 126 | 16.7 | |
| Ethinicity | Ethnicity Not Hispanic | | 226 | 228 | 220 | 448 | 15.3 | |
| District Tota | al | 198 | 292 | 296 | 278 | 574 | 15.6 | |

Part (e) Juveniles Access to Counsel

Nebraska Revised Statute 24-1007 (e) juveniles with and without access to counsel in juvenile and adult court, both appointed and retained.

The Juveniles Access to Counsel table displays the percent of juveniles represented by an attorney in criminal cases from county court and district court and juvenile cases from county court and separate juvenile court. Data includes new cases filed and cases transferred from one county to another during calendar year 2021. Cases filed in 2021 may not have reached the sentencing/adjudication stage of proceedings. Cases for juveniles ages 13 and below must be filed and stay in juvenile court.

| | Juvenile Access to Counsel District | | | | | | | | | | | | | |
|----------------|--------------------------------------|-------------------------------------|-------------------------|-------------------|-------------------|-------------------------------------|-------------------------|-------------------|-------------------|--|--|--|--|--|
| | | | Criminal C | ourt Cases | | | Juvenile C | ourt Cases | | | | | | |
| Demographic | Cohort | Total Criminal Court Cases | # Without Counsel | # With Counsel | % With Counsel | Total Juvenile Court Cases | # Without Counsel | # With Counsel | % With Counsel | | | | | |
| | 11-13 | 2 | 0 | 2 | 100% | 87 | 22 | 65 | 75% | | | | | |
| Aga Graup | 14-15 | 8 | 5 | 3 | 38% | 204 | 61 | 143 | 70% | | | | | |
| Age Group | 16 | 46 | 32 | 14 | 30% | 79 | 30 | 49 | 62% | | | | | |
| | 17 | 87 | 56 | 31 | 36% | 69 | 22 | 47 | 68% | | | | | |
| | Female | 49 | 33 | 16 | 33% | 175 | 57 | 118 | 67% | | | | | |
| Sex | Male | 94 | 60 | 34 | 36% | 263 | 78 | 185 | 70% | | | | | |
| | Unknown | - | - | - | - | 1 | 0 | 1 | 100% | | | | | |
| | Am. Indian | 1 | 0 | 1 | 100% | 19 | 5 | 14 | 74% | | | | | |
| | Asian/P.I. | 4 | 4 | 0 | 0% | 8 | 1 | 7 | 88% | | | | | |
| | Black | 36 | 23 | 13 | 36% | 114 | 31 | 83 | 73% | | | | | |
| Race/Ethnicity | Hispanic | 24 | 14 | 10 | 42% | 70 | 20 | 50 | 71% | | | | | |
| | White | 65 | 44 | 21 | 32% | 207 | 71 | 136 | 66% | | | | | |
| | Other | 1 | 0 | 1 | 100% | 2 | 1 | 1 | 50% | | | | | |
| | Unknown | 12 | 8 | 4 | 33% | 19 | 6 | 13 | 68% | | | | | |
| District Total | | 143 | 93 | 50 | 35% | 439 | 135 | 304 | 69% | | | | | |

Part (a) Juvenile Petitions and Adjudications

Nebraska Revised Statute 24-1007 (a) Juveniles prosecuted in juvenile court under subdivision (1), (2), (3)(b), or (4) of section 43-247, including the total number of filings and adjudications.

The Juvenile Petitions and Adjudications tables report the number of new juvenile cases and corresponding percent of adjudications by case type and demographic group for cases filed in 2021. The data consists of both county court and separate juvenile court cases. Only the most serious offense is counted for cases with multiple charges, pleas or findings. Cases are counted in the Admit column if at least one charge was admitted to in court. Supplemental petitions are not included in this data set. Cases filed in 2021 may not have reached the adjudication stage of proceedings. Juvenile cases where the age is unknown, if any, are included in the report.

| | Juvenile Petitions and Adjudication by Case Type District | | | | | | | | | | | | | |
|--------------------|-----------------------------------------------------------|---------|------------------|--------------------|---------|------------------|--------------------|---------|------------------|--------------------|--|--|--|--|
| Demo- | | | Status Offen | se | | Misdemeand | or | Felony | | | | | | |
| graphic | Cohort | Filings | Adjudi- cated | % Adjudi- cated | Filings | Adjudi- cated | % Adjudi- cated | Filings | Adjudi- cated | % Adjudi- cated | | | | |
| | 14-15 | 21 | 19 | 90% | 87 | 58 | 67% | 45 | 36 | 80% | | | | |
| Age Group | 16 | 16 | 13 | 81% | 51 | 37 | 73% | 35 | 29 | 83% | | | | |
| огоар | 17 | 3 | 2 | 67% | 62 | 40 | 65% | 23 | 20 | 87% | | | | |
| C | Female | 18 | 15 | 83% | 57 | 38 | 67% | 22 | 18 | 82% | | | | |
| Sex | Male | 22 | 19 | 86% | 143 | 97 | 68% | 81 | 67 | 83% | | | | |
| | Am. Indian | 0 | 0 | 0% | 1 | 0 | 0% | 0 | 0 | 0% | | | | |
| | Asian/P.I. | 0 | 0 | 0% | 8 | 7 | 88% | 4 | 3 | 75% | | | | |
| | Black | 9 | 9 | 100% | 110 | 72 | 65% | 58 | 49 | 84% | | | | |
| Race/ Ethnicity | Hispanic | 14 | 12 | 86% | 29 | 18 | 62% | 17 | 12 | 71% | | | | |
| 23,,,,,,, | White | 3 | 2 | 67% | 51 | 37 | 73% | 23 | 20 | 87% | | | | |
| | Other | 0 | 0 | 0% | 1 | 1 | 100% | 0 | 0 | 0% | | | | |
| | Unknown | 14 | 11 | 79% | 0 | 0 | 0% | 1 | 1 | 100% | | | | |
| District Total | | 40 | 34 | 85% | 200 | 135 | 68% | 103 | 85 | 83% | | | | |

Part (b) Juveniles Prosecuted in Adult Criminal Court - Case Type

Nebraska Revised Statute 24-1007 (b) Juveniles prosecuted in adult criminal court for felonies, misdemeanors, and traffic offenses. The information shall include juveniles sentenced to terms in adult jails and prisons and juveniles placed on adult probation.

Juveniles Prosecuted in Adult Criminal Court tables consist of criminal and traffic cases in county court and criminal cases in district court that reached the point of sentencing in 2021. Cases with multiple charges are counted once per case and reported as the most severe offense. Cases for juveniles ages 13 and below must be filed and stay in juvenile court; however, judges have the authority to allow these cases in criminal court. Therefore, only juveniles ages 14 through 17 at the time of the offense appear in adult criminal court data.

| | Juveniles Prosecuted in Adult Criminal Court by Case Type District | | | | | | | | | | | | | |
|----------------|--------------------------------------------------------------------------|----------------|---------------|----------------|-----------------------------------------------|----------------|-----------------------------------------------|----------------|-----------------------------------------------|--|--|--|--|--|
| | | All C | Cases Tra | | affic | Misde | meanor | Fel | ony | | | | | |
| Demographic | Cohort | Total Cases | % of Total | Total Cases | % of Total for Case Type Group | Total Cases | % of Total for Case Type Group | Total Cases | % of Total for Case Type Group | | | | | |
| Age Group | 14-15 | 11 | 8% | 0 | - | 0 | - | 11 | 22% | | | | | |
| | 16 | 43 | 32% | 11 | 44% | 20 | 34% | 12 | 24% | | | | | |
| | 17 | 80 | 60% | 14 | 56% | 38 | 66% | 28 | 55% | | | | | |
| Race/Ethnicity | Am. Indian | 1 | 1% | 0 | - | 0 | - | 1 | 2% | | | | | |
| | Asian/P.I. | 1 | 1% | 0 | - | 0 | - | 1 | 2% | | | | | |
| | Black | 41 | 31% | 4 | 16% | 13 | 23% | 24 | 47% | | | | | |
| | Hispanic | 37 | 28% | 8 | 32% | 13 | 23% | 16 | 31% | | | | | |
| | White | 51 | 38% | 12 | 48% | 30 | 53% | 9 | 18% | | | | | |
| | Other | 2 | 2% | 1 | 4% | 1 | 2% | 0 | - | | | | | |
| | Unknown | 1 | - | 0 | - | 1 | - | 0 | - | | | | | |
| Sex | Female | 33 | 25% | 12 | 48% | 20 | 34% | 1 | 2% | | | | | |
| | Male | 101 | 75% | 13 | 52% | 38 | 66% | 50 | 98% | | | | | |
| District Total | | 134 | 100% | 25 | 19% | 58 | 43% | 51 | 38% | | | | | |

Part (b) Juveniles Prosecuted in Adult Criminal Court - Sentence

Nebraska Revised Statute 24-1007 (b) Juveniles prosecuted in adult criminal court for felonies, misdemeanors, and traffic offenses. The information shall include juveniles sentenced to terms in adult jails and prisons and juveniles placed on adult probation.

Juveniles Prosecuted in Adult Criminal Court tables include criminal and traffic cases in county court and criminal cases in district court that reached the point of sentencing in 2021. All sentencing types are included where multiple sentencing types occur within a case (ex. probation/jail). Youth who are sentenced to probation in Adult Court are supervised by Adult Probation. Average age at judgment is the mean calculated for each cohort at the time of their judgment date.

| | | | Juveni | les Prosecut | | ult Crimi District | inal Court b | y Senten | cing | | | | |
|----------------|------------|--------------------|---------------|--------------------------------|--------------------|-----------------------|--------------------------------|--------------------|----------------|--------------------------------|--------------------|----------------|--|
| | | Total C | ases | Probation | | | | Jail | | | Prison | | |
| Demographic | Cohort | Number of Cases | % of Total | Average Age at Judgement | Number of Cases | % of Cohort | Average Age at Judgement | Number of Cases | % of Cohort | Average Age at Judgement | Number of Cases | % of Cohort | |
| | 14-15 | 11 | 8% | 19 | 1 | 9% | 19 | 3 | 27% | 19 | 7 | 64% | |
| Age Group | 16 | 43 | 32% | 17 | 33 | 77% | 17 | 3 | 7% | 17 | 7 | 16% | |
| | 17 | 80 | 60% | 18 | 51 | 64% | 18 | 13 | 16% | 18 | 16 | 20% | |
| Sav | Male | 101 | 75% | 18 | 57 | 9% | 18 | 15 | 27% | 18 | 29 | 64% | |
| Sex | Female | 33 | 25% | 17 | 28 | 77% | 17 | 4 | 7% | 17 | 1 | 16% | |
| | Black | 41 | 31% | 18 | 17 | 9% | 18 | 9 | 27% | 18 | 15 | 64% | |
| | Hispanic | 37 | 28% | 17 | 26 | 9% | 17 | 3 | 27% | 17 | 8 | 64% | |
| | White | 51 | 38% | 18 | 39 | 9% | 18 | 6 | 27% | 18 | 6 | 64% | |
| Race/Ethnicity | Other | 2 | 2% | 16 | 2 | 77% | 16 | 0 | 7% | 16 | 0 | 16% | |
| | Unknown | 1 | 0% | 16 | 1 | 77% | 16 | 0 | 7% | 16 | 0 | 16% | |
| | Am. Indian | 1 | 1% | 18 | 0 | 64% | 18 | 0 | 16% | 18 | 1 | 20% | |
| | Asian/P.I. | 1 | 1% | 18 | 0 | 64% | 18 | 1 | 16% | 18 | 0 | 20% | |
| District Total | | 134 | 100% | 18 | 85 | 9% | 18 | 19 | 27% | 18 | 30 | 64% | |

Part (c) Motions to Transfer Cases and Cases Transferred

Nebraska Revised Statute 24-1007 (c) The number of motions to transfer and the number of cases transferred to adult court from juvenile court and from adult criminal court to juvenile court.

The data represents motions to transfer filed in 2021 and transfers between court types which occurred in 2021. Therefore, the exact same subset of cases may not be represented in both columns. There can be multiple motions to transfer within a single case which, if filed in the same calendar year, would all be included in the counts below. Some cases may have a motion to transfer, but no transfer actually occurs.

| Motions to Transfer Courts and Transfers District | | | | | | | | | | | |
|---------------------------------------------------|------------|---------------------------------------------|---------------|------------------------------|---------------|---------------------------------------------|---------------|---------------------------|---------------|--|--|
| | | Juveni | le Court | t to Adult C | ourt | Adu | lt Court | to Juvenile Cour | t | | |
| Demographic | Cohort | Motion to Transfer Juv to Adult | % of Total | Transfers Juv to Adult | % of Total | Motion to Transfer Adult to Juv | % of Total | Transfers Adult to Juv | % of Total | | |
| | 14-15 | 1 | 14% | 0 | - | 10 | 20% | 0 | - | | |
| Age Group | 16 | 3 | 43% | 0 | - | 15 | 29% | 0 | - | | |
| | 17 | 3 | 43% | 0 | - | 26 | 51% | 0 | - | | |
| | Am. Indian | 0 | ı | 0 | - | 1 | 2% | 0 | - | | |
| | Asian/P.I. | 1 | 14% | 0 | - | 2 | 4% | 0 | - | | |
| Race/Ethnicity | Black | 3 | 43% | 0 | - | 22 | 43% | 0 | - | | |
| | Hispanic | 2 | 29% | 0 | - | 16 | 31% | 0 | - | | |
| | White | 1 | 14% | 0 | - | 10 | 20% | 0 | - | | |
| Cay | Female | 0 | - | 0 | - | 7 | 14% | 0 | - | | |
| Sex | Male | 7 | 100% | 0 | - | 44 | 86% | 0 | - | | |
| District Total | | 7 | - | 0 | - | 51 | - | 0 | - | | |

Part (d) Juvenile Probation Activity

Nebraska Revised Statute 24-1007 (d) Juveniles placed on juvenile probation, the number of juveniles on probation in out-of-home care, the number of juveniles completing probation, the number of motions to revoke probation and probation revocations, and the average length of time on probation.

The Juvenile Probation Activity - Youth data is provided from the Administrative Office of Probation's case management system, Nebraska Probation Application for Community Safety (NPACS). The table reports the number and percent of youth with various activity during the year. Youth are counted once in each category, regardless of the number of out-of-home placements, motions to revoke, or cases they may have in the year. Age groups are calculated specific to the activity as footnoted.

| Juvenile Probation Activity District | | | | | | | | | | |
|--------------------------------------|--------------------|----------------|---------------|----------------------|---------------|-------------------------|---------------|--|--|--|
| Demographic | Cohort | Place Proba | | Out- hor Place | ne | Satisfactory Release | | | | |
| | | # of Youth | % of Total | # of Youth | % of Total | # of Youth | % of Total | | | |
| | 11-13 | 30 | 4% | 30 | 4% | 52 | 6% | | | |
| | 14-15 | 226 | 32% | 254 | 37% | 328 | 40% | | | |
| Age Group | 16 | 180 | 26% | 198 | 29% | 218 | 27% | | | |
| | 17 | 188 | 27% | 154 | 22% | 174 | 21% | | | |
| | 18 | 74 | 11% | 58 | 8% | 40 | 5% | | | |
| Sex | Female | 194 | 28% | 172 | 25% | 218 | 27% | | | |
| Sex | Male | 504 | 72% | 522 | 75% | 594 | 73% | | | |
| | Black | 340 | 49% | 382 | 55% | 356 | 44% | | | |
| | Indian | 16 | 2% | 18 | 3% | 10 | 1% | | | |
| Race | Other | 130 | 19% | 100 | 14% | 186 | 23% | | | |
| | Pacific Islander | 20 | 3% | 26 | 4% | 6 | 1% | | | |
| White | | 192 | 28% | 168 | 24% | 254 | 31% | | | |
| Ethnicity | Ethnicity Hispanic | | 22% | 130 | 19% | 244 | 30% | | | |
| Ethnicity | Not Hispanic | | | 564 | 81% | 568 | 70% | | | |
| District Total | | 698 | 100% | 694 | 100% | 812 | 100% | | | |

^{1.} Age at which the probation term began. 2. Age at the first admission to out-of-home placement. 3. Age as of the file date for motion to revoke. 4. Age as of the disposition date for motion to revoke. 5. Age as of the disposition date for discharge from probation.

Part (d) Juvenile Probation - Youth Risk Level and Length of Probation

Nebraska Revised Statute 24-1007 (d) Juveniles placed on juvenile probation, the number of juveniles on probation in out-of-home care, the number of juveniles completing probation, the number of motions to revoke probation and probation revocations, and the average length of time on probation.

Youth Level of Service/Case Management Inventory (YLS/CMI) is an assessment tool used to systematically measure risk for recidivism and appropriate supervision intensity for youth on probation. The following table shows the classification results of youth that entered into Probation in 2021, and another set of youth that discharged from Probation in 2021. Youth that are assessed at low or moderate low risk are matched to JCBR supervision and those assessed at high or moderate high risk are matched to JCBI supervision intensity

| | | Yout | h Risk | Levels and Le Distric | | of Probatio | on | | | |
|------------------|--------------|----------------------------------|---------------|--------------------------|--------------|------------------------------------|--------------------|-----------------------------|-------------------------------|--|
| | | Youth | Starting | g Probation | Youth | Discharged 1 | from Probation | Average Length of Probation | | |
| Demo- graphic | Cohort | JCBR/ Low/ Moderate Low | JCBI/ High | No Assessment** | JCBR/ Low | JCBI/ High/ Moderate High | No Assessment** | Total Youth | Avg Length of Probation | |
| | 11-13 | 8 | 22 | - | 2 | 2 | - | 4 | 4.0 | |
| | 14-15 | 28 | 198 | - | 42 | 46 | 2 | 90 | 10.4 | |
| Age Group | 16 | 24 | 154 | 2 | 68 | 102 | 2 | 172 | 15.1 | |
| | 17 | 40 | 144 | 4 | 74 | 152 | - | 226 | 16.1 | |
| | 18 | 14 | 60 | - | 92 | 228 | - | 320 | 18.0 | |
| Sav | Female | 18 | 174 | 2 | 72 | 150 | - | 222 | 15.5 | |
| Sex | Male | 96 | 404 | 4 | 206 | 380 | 4 | 590 | 16.1 | |
| | Am. Indian | 2 | 14 | - | 4 | 10 | - | 14 | 10.9 | |
| | Asian/P.I. | 2 | 18 | - | 4 | 4 | - | 8 | 27.5 | |
| Race | Black | 32 | 304 | 4 | 90 | 246 | 2 | 338 | 17.9 | |
| | White | 46 | 146 | - | 98 | 158 | 2 | 258 | 14.3 | |
| | Other | 32 | 96 | 2 | 82 | 112 | - | 194 | 14.8 | |
| Filouinit | Hispanic | 34 | 120 | 2 | 108 | 136 | - | 244 | 14.7 | |
| Ethnicity | Not Hispanic | 80 | 458 | 4 | 170 | 394 | 4 | 568 | 16.5 | |
| District Tota | al | 114 | 578 | 6 | 278 | 530 | 4 | 812 | 15.9 | |

Part (e) Juveniles Access to Counsel

Nebraska Revised Statute 24-1007 (e) juveniles with and without access to counsel in juvenile and adult court, both appointed and retained.

The Juveniles Access to Counsel table displays the percent of juveniles represented by an attorney in criminal cases from county court and district court and juvenile cases from county court and separate juvenile court. Data includes new cases filed and cases transferred from one county to another during calendar year 2021. Cases filed in 2021 may not have reached the sentencing/adjudication stage of proceedings. Cases for juveniles ages 13 and below must be filed and stay in juvenile court.

| Juvenile Access to Counsel District | | | | | | | | | | |
|--------------------------------------|------------|-------------------------------------|-------------------------|-------------------|-------------------|-------------------------------------|-------------------------|-------------------|-------------------|--|
| | | | Criminal C | ourt Cases | | | Juvenile C | ourt Cases | | |
| Demographic | Cohort | Total Criminal Court Cases | # Without Counsel | # With Counsel | % With Counsel | Total Juvenile Court Cases | # Without Counsel | # With Counsel | % With Counsel | |
| | 11-13 | - | - | - | - | 80 | 0 | 80 | 100% | |
| Age Group | 14-15 | 27 | 0 | 27 | 100% | 346 | 0 | 346 | 100% | |
| Age Group | 16 | 102 | 34 | 68 | 67% | 217 | 2 | 215 | 99% | |
| | 17 | 174 | 52 | 122 | 70% | 215 | 1 | 214 | 100% | |
| | Female | 67 | 24 | 43 | 64% | 246 | 2 | 244 | 99% | |
| Sex | Male | 236 | 62 | 174 | 74% | 602 | 1 | 601 | 100% | |
| | Unknown | - | - | - | - | 10 | 0 | 10 | 100% | |
| | Am. Indian | 1 | 1 | 0 | 0% | 6 | 0 | 6 | 100% | |
| | Asian/P.I. | 10 | 0 | 10 | 100% | 22 | 0 | 22 | 100% | |
| | Black | 109 | 24 | 85 | 78% | 458 | 1 | 457 | 100% | |
| Race/Ethnicity | Hispanic | 76 | 19 | 57 | 75% | 134 | 1 | 133 | 99% | |
| | White | 103 | 40 | 63 | 61% | 198 | 1 | 197 | 99% | |
| | Other | 2 | 1 | 1 | 50% | 5 | 0 | 5 | 100% | |
| | Unknown | 2 | 1 | 1 | 50% | 35 | 0 | 35 | 100% | |
| District Total | | 303 | 86 | 217 | 72% | 858 | 3 | 855 | 100% | |

Part (a) Juvenile Petitions and Adjudications

Nebraska Revised Statute 24-1007 (a) Juveniles prosecuted in juvenile court under subdivision (1), (2), (3)(b), or (4) of section 43-247, including the total number of filings and adjudications.

The Juvenile Petitions and Adjudications tables report the number of new juvenile cases and corresponding percent of adjudications by case type and demographic group for cases filed in 2021. The data consists of both county court and separate juvenile court cases. Only the most serious offense is counted for cases with multiple charges, pleas or findings. Cases are counted in the Admit column if at least one charge was admitted to in court. Supplemental petitions are not included in this data set. Cases filed in 2021 may not have reached the adjudication stage of proceedings. Juvenile cases where the age is unknown, if any, are included in the report.

| | Juvenile Petitions and Adjudication by Case Type District | | | | | | | | | | | | |
|--------------------|--------------------------------------------------------------|-----------------|------------------|-----------------------|----------------|------------------|-----------------------|---------|------------------|-----------------------|---------|------------------|-----------------------|
| | | Traffic Offense | | | Status Offense | | | М | lisdemea | nor | Felony | | |
| Demo- graphic | Cohort | Filings | Adjudi- cated | % Adjudi- cated | Filings | Adjudi- cated | % Adjudi- cated | Filings | Adjudi- cated | % Adjudi- cated | Filings | Adjudi- cated | % Adjudi- cated |
| | 14-15 | 3 | 2 | 67% | 8 | 8 | 100% | 45 | 41 | 91% | 15 | 14 | 93% |
| Age Group | 16 | 1 | 0 | 0% | 6 | 5 | 83% | 46 | 44 | 96% | 11 | 11 | 100% |
| | 17 | 3 | 3 | 100% | 8 | 8 | 100% | 68 | 61 | 90% | 10 | 10 | 100% |
| | Female | 1 | 0 | 0% | 7 | 6 | 86% | 47 | 45 | 96% | 8 | 7 | 88% |
| Sex | Male | 6 | 5 | 83% | 12 | 12 | 100% | 96 | 87 | 91% | 25 | 25 | 100% |
| | Unknown | 0 | 0 | 0% | 3 | 3 | 100% | 16 | 14 | 88% | 3 | 3 | 100% |
| | Am. Indian | 0 | 0 | 0% | 2 | 2 | 100% | 0 | 0 | 0% | 0 | 0 | 0% |
| | Black | 0 | 0 | 0% | 0 | 0 | 0% | 3 | 3 | 100% | 2 | 2 | 100% |
| Race/ Ethnicity | Hispanic | 2 | 2 | 100% | 5 | 5 | 100% | 67 | 66 | 99% | 10 | 10 | 100% |
| | White | 5 | 3 | 60% | 10 | 9 | 90% | 70 | 63 | 90% | 18 | 18 | 100% |
| | Unknown | 0 | 0 | 0% | 5 | 5 | 100% | 19 | 14 | 74% | 6 | 5 | 83% |
| District Tot | District Total 7 5 71% 22 21 95% 159 146 92% 36 35 9 | | | | | | | | 97% | | | | |

| Juvenile Cases and Adjudication by Case Type, County and Age Group | | | | | | | | | | | | | |
|-----------------------------------------------------------------------|--------------|---------|------------------|-----------------------|---------|------------------|-----------------------|---------|------------------|-----------------------|---------|------------------|-----------------------|
| | | Tr | affic Offe | nse | St | atus Offe | nse | N | 1isdemear | nor | | Felony | |
| County | Age Group | Filings | Adjudi- cated | % Adjudi- cated |
| | 14-15 | 2 | 1 | 50% | 1 | 1 | 100% | 0 | 0 | 0% | 0 | 0 | 0% |
| Boone | 16 | 1 | 0 | 0% | 0 | 0 | 0% | 0 | 0 | 0% | 0 | 0 | 0% |
| | 17 | 0 | 0 | 0% | 0 | 0 | 0% | 0 | 0 | 0% | 1 | 1 | 100% |
| | 14-15 | 1 | 1 | 100% | 0 | 0 | 0% | 1 | 1 | 100% | 1 | 1 | 100% |
| Butler | 16 | 0 | 0 | 0% | 1 | 1 | 100% | 2 | 2 | 100% | 1 | 1 | 100% |
| | 17 | 0 | 0 | 0% | 0 | 0 | 0% | 5 | 5 | 100% | 0 | 0 | 0% |
| | 14-15 | 0 | 0 | 0% | 1 | 1 | 100% | 20 | 20 | 100% | 2 | 2 | 100% |
| Colfax | 16 | 0 | 0 | 0% | 1 | 1 | 100% | 17 | 17 | 100% | 0 | 0 | 0% |
| | 17 | 0 | 0 | 0% | 2 | 2 | 100% | 23 | 23 | 100% | 4 | 4 | 100% |
| | 14-15 | 0 | 0 | 0% | 1 | 1 | 100% | 1 | 1 | 100% | 0 | 0 | 0% |
| Hamilton | 16 | 0 | 0 | 0% | 0 | 0 | 0% | 4 | 4 | 100% | 2 | 2 | 100% |
| | 17 | 0 | 0 | 0% | 0 | 0 | 0% | 3 | 3 | 100% | 0 | 0 | 0% |
| | 14-15 | 0 | 0 | 0% | 0 | 0 | 0% | 2 | 2 | 100% | 0 | 0 | 0% |
| Merrick | 16 | 0 | 0 | 0% | 0 | 0 | 0% | 6 | 4 | 67% | 0 | 0 | 0% |
| | 17 | 0 | 0 | 0% | 0 | 0 | 0% | 3 | 3 | 100% | 0 | 0 | 0% |
| | 14-15 | 0 | 0 | 0% | 0 | 0 | 0% | 1 | 1 | 100% | 0 | 0 | 0% |
| Nance | 16 | 0 | 0 | 0% | 0 | 0 | 0% | 2 | 2 | 100% | 0 | 0 | 0% |
| | 14-15 | 0 | 0 | 0% | 4 | 4 | 100% | 12 | 10 | 83% | 6 | 6 | 100% |
| Platte | 16 | 0 | 0 | 0% | 3 | 2 | 67% | 8 | 8 | 100% | 4 | 4 | 100% |
| | 17 | 3 | 3 | 100% | 3 | 3 | 100% | 16 | 15 | 94% | 3 | 3 | 100% |
| | 14-15 | 0 | 0 | 0% | 0 | 0 | 0% | 0 | 0 | 0% | 1 | 0 | 0% |
| Saunders | 16 | 0 | 0 | 0% | 0 | 0 | 0% | 5 | 5 | 100% | 0 | 0 | 0% |
| | 17 | 0 | 0 | 0% | 0 | 0 | 0% | 6 | 4 | 67% | 0 | 0 | 0% |
| | 14-15 | 0 | 0 | 0% | 0 | 0 | 0% | 4 | 4 | 100% | 2 | 2 | 100% |
| Seward | 16 | 0 | 0 | 0% | 0 | 0 | 0% | 2 | 2 | 100% | 3 | 3 | 100% |
| | 17 | 0 | 0 | 0% | 3 | 3 | 100% | 5 | 4 | 80% | 1 | 1 | 100% |
| | 14-15 | 0 | 0 | 0% | 1 | 1 | 100% | 4 | 2 | 50% | 3 | 3 | 100% |
| York | 16 | 0 | 0 | 0% | 1 | 1 | 100% | 0 | 0 | 0% | 1 | 1 | 100% |
| | 17 | 0 | 0 | 0% | 0 | 0 | 0% | 7 | 4 | 57% | 1 | 1 | 100% |
| District Tota | al | 7 | 5 | 71% | 22 | 21 | 95% | 159 | 146 | 92% | 36 | 35 | 97% |

| Juvenile Cases and Adjudication by Case Type, County and Sex | | | | | | | | | | | | | |
|-----------------------------------------------------------------|---------|---------|------------------|-----------------------|---------|------------------|-----------------------|---------|------------------|-----------------------|---------|------------------|-----------------------|
| | | Tı | raffic Offe | nse | St | tatus Offe | nse | N | ∕lisdemear | nor | | Felony | |
| County | Sex | Filings | Adjudi- cated | % Adjudi- cated |
| Boone | Female | 1 | 0 | 0% | 1 | 1 | 100% | 0 | 0 | 0% | 0 | 0 | 0% |
| boone | Male | 2 | 1 | 50% | 0 | 0 | 0% | 0 | 0 | 0% | 1 | 1 | 100% |
| | Female | 0 | 0 | 0% | 0 | 0 | 0% | 1 | 1 | 100% | 1 | 1 | 100% |
| Butler | Male | 1 | 1 | 100% | 0 | 0 | 0% | 3 | 3 | 100% | 1 | 1 | 100% |
| | Unknown | 0 | 0 | 0% | 1 | 1 | 100% | 4 | 4 | 100% | 0 | 0 | 0% |
| | Female | 0 | 0 | 0% | 2 | 2 | 100% | 24 | 24 | 100% | 2 | 2 | 100% |
| Colfax | Male | 0 | 0 | 0% | 2 | 2 | 100% | 35 | 35 | 100% | 4 | 4 | 100% |
| | Unknown | 0 | 0 | 0% | 0 | 0 | 0% | 1 | 1 | 100% | 0 | 0 | 0% |
| Hamilton | Female | 0 | 0 | 0% | 1 | 1 | 100% | 2 | 2 | 100% | 1 | 1 | 100% |
| патписоп | Male | 0 | 0 | 0% | 0 | 0 | 0% | 6 | 6 | 100% | 1 | 1 | 100% |
| | Female | 0 | 0 | 0% | 0 | 0 | 0% | 1 | 1 | 100% | 0 | 0 | 0% |
| Merrick | Male | 0 | 0 | 0% | 0 | 0 | 0% | 5 | 4 | 80% | 0 | 0 | 0% |
| | Unknown | 0 | 0 | 0% | 0 | 0 | 0% | 5 | 4 | 80% | 0 | 0 | 0% |
| Nance | Male | 0 | 0 | 0% | 0 | 0 | 0% | 3 | 3 | 100% | 0 | 0 | 0% |
| | Female | 0 | 0 | 0% | 3 | 2 | 67% | 10 | 10 | 100% | 2 | 2 | 100% |
| Platte | Male | 3 | 3 | 100% | 5 | 5 | 100% | 20 | 18 | 90% | 8 | 8 | 100% |
| | Unknown | 0 | 0 | 0% | 2 | 2 | 100% | 6 | 5 | 83% | 3 | 3 | 100% |
| Carradava | Female | 0 | 0 | 0% | 0 | 0 | 0% | 5 | 4 | 80% | 1 | 0 | 0% |
| Saunders | Male | 0 | 0 | 0% | 0 | 0 | 0% | 6 | 5 | 83% | 0 | 0 | 0% |
| Sourced | Female | 0 | 0 | 0% | 0 | 0 | 0% | 3 | 3 | 100% | 1 | 1 | 100% |
| Seward | Male | 0 | 0 | 0% | 3 | 3 | 100% | 8 | 7 | 88% | 5 | 5 | 100% |
| Vaul | Female | 0 | 0 | 0% | 0 | 0 | 0% | 1 | 0 | 0% | 0 | 0 | 0% |
| York | Male | 0 | 0 | 0% | 2 | 2 | 100% | 10 | 6 | 60% | 5 | 5 | 100% |
| District Tota | al | 7 | 5 | 71% | 22 | 21 | 95% | 159 | 146 | 92% | 36 | 35 | 97% |

| | | | Juve | | | | ication l e/Ethni | | e Type, | | | | |
|----------|------------|---------|------------------|-----------------------|---------|------------------|-----------------------|---------|------------------|-----------------------|---------|------------------|-----------------------|
| | | Tı | raffic Offe | nse | St | tatus Offe | nse | N | ⁄lisdemear | nor | | Felony | |
| County | Race | Filings | Adjudi- cated | % Adjudi- cated |
| D | White | 3 | 1 | 33% | 1 | 1 | 100% | 0 | 0 | 0% | 0 | 0 | 0% |
| Boone | Unknown | 0 | 0 | 0% | 0 | 0 | 0% | 0 | 0 | 0% | 1 | 1 | 100% |
| | Hispanic | 0 | 0 | 0% | 0 | 0 | 0% | 1 | 1 | 100% | 0 | 0 | 0% |
| Butler | White | 1 | 1 | 100% | 0 | 0 | 0% | 0 | 0 | 0% | 0 | 0 | 0% |
| | Unknown | 0 | 0 | 0% | 1 | 1 | 100% | 7 | 7 | 100% | 2 | 2 | 100% |
| | Black | 0 | 0 | 0% | 0 | 0 | 0% | 2 | 2 | 100% | 0 | 0 | 0% |
| C - 15 | Hispanic | 0 | 0 | 0% | 3 | 3 | 100% | 46 | 46 | 100% | 3 | 3 | 100% |
| Colfax | White | 0 | 0 | 0% | 1 | 1 | 100% | 11 | 11 | 100% | 3 | 3 | 100% |
| | Unknown | 0 | 0 | 0% | 0 | 0 | 0% | 1 | 1 | 100% | 0 | 0 | 0% |
| | Black | 0 | 0 | 0% | 0 | 0 | 0% | 0 | 0 | 0% | 1 | 1 | 100% |
| | Hispanic | 0 | 0 | 0% | 0 | 0 | 0% | 1 | 1 | 100% | 0 | 0 | 0% |
| Hamilton | White | 0 | 0 | 0% | 0 | 0 | 0% | 7 | 7 | 100% | 0 | 0 | 0% |
| | Unknown | 0 | 0 | 0% | 1 | 1 | 100% | 0 | 0 | 0% | 1 | 1 | 100% |
| | Hispanic | 0 | 0 | 0% | 0 | 0 | 0% | 3 | 3 | 100% | 0 | 0 | 0% |
| Merrick | White | 0 | 0 | 0% | 0 | 0 | 0% | 6 | 4 | 67% | 0 | 0 | 0% |
| | Unknown | 0 | 0 | 0% | 0 | 0 | 0% | 2 | 2 | 100% | 0 | 0 | 0% |
| | White | 0 | 0 | 0% | 0 | 0 | 0% | 1 | 1 | 100% | 0 | 0 | 0% |
| Nance | Unknown | 0 | 0 | 0% | 0 | 0 | 0% | 2 | 2 | 100% | 0 | 0 | 0% |
| | Am. Indian | 0 | 0 | 0% | 1 | 1 | 100% | 0 | 0 | 0% | 0 | 0 | 0% |
| | Black | 0 | 0 | 0% | 0 | 0 | 0% | 1 | 1 | 100% | 1 | 1 | 100% |
| Platte | Hispanic | 2 | 2 | 100% | 1 | 1 | 100% | 15 | 14 | 93% | 5 | 5 | 100% |
| | White | 1 | 1 | 100% | 6 | 5 | 83% | 20 | 18 | 90% | 7 | 7 | 100% |
| | Unknown | 0 | 0 | 0% | 2 | 2 | 100% | 0 | 0 | 0% | 0 | 0 | 0% |
| | White | 0 | 0 | 0% | 0 | 0 | 0% | 9 | 8 | 89% | 0 | 0 | 0% |
| Saunders | Unknown | 0 | 0 | 0% | 0 | 0 | 0% | 2 | 1 | 50% | 1 | 0 | 0% |
| | Am. Indian | 0 | 0 | 0% | 1 | 1 | 100% | 0 | 0 | 0% | 0 | 0 | 0% |
| Seward | Hispanic | 0 | 0 | 0% | 0 | 0 | 0% | 0 | 0 | 0% | 1 | 1 | 100% |
| | White | 0 | 0 | 0% | 2 | 2 | 100% | 11 | 10 | 91% | 5 | 5 | 100% |
| | Hispanic | 0 | 0 | 0% | 1 | 1 | 100% | 1 | 1 | 100% | 1 | 1 | 100% |
| York | White | 0 | 0 | 0% | 0 | 0 | 0% | 5 | 4 | 80% | 3 | 3 | 100% |

| | Juvenile Cases and Adjudication by Case Type, County and Race/Ethnicity | | | | | | | | | | | | |
|------------------------------|----------------------------------------------------------------------------|---------|------------------|-----------------------|---------|------------------|-----------------------|---------|------------------|-----------------------|---------|------------------|-----------------------|
| | Traffic Offense Status Offense Misdemeanor Felony | | | | | | | | | | | | |
| County | Race | Filings | Adjudi- cated | % Adjudi- cated |
| York Unknown 0 0 0% 1 1 100% | | | | | | | | | 1 | 20% | 1 | 1 | 100% |
| District To | District Total 7 5 71% 22 21 95% 159 146 92% 36 35 97% | | | | | | | | | | | | |

Part (b) Juveniles Prosecuted in Adult Criminal Court - Case Type

Nebraska Revised Statute 24-1007 (b) Juveniles prosecuted in adult criminal court for felonies, misdemeanors, and traffic offenses. The information shall include juveniles sentenced to terms in adult jails and prisons and juveniles placed on adult probation.

Juveniles Prosecuted in Adult Criminal Court tables consist of criminal and traffic cases in county court and criminal cases in district court that reached the point of sentencing in 2021. Cases with multiple charges are counted once per case and reported as the most severe offense. Cases for juveniles ages 13 and below must be filed and stay in juvenile court; however, judges have the authority to allow these cases in criminal court. Therefore, only juveniles ages 14 through 17 at the time of the offense appear in adult criminal court data.

| Juv | Juveniles Prosecuted in Adult Criminal Court by Case Type District | | | | | | | | | | | |
|----------------|--------------------------------------------------------------------------|----------------|---------------|----------------|-----------------------------------------------|----------------|-----------------------------------------------|--|--|--|--|--|
| | | All C | Cases | Misde | meanor | Fel | lony | | | | | |
| Demographic | Cohort | Total Cases | % of Total | Total Cases | % of Total for Case Type Group | Total Cases | % of Total for Case Type Group | | | | | |
| Age Group | 14-15 | 1 | 33% | 0 | - | 1 | 50% | | | | | |
| | 17 | 2 | 67% | 1 | 100% | 1 | 50% | | | | | |
| Race/Ethnicity | Hispanic | 1 | 50% | 0 | - | 1 | 100% | | | | | |
| | White | 1 | 50% | 1 | 100% | 0 | - | | | | | |
| | Unknown | 1 | - | 0 | - | 1 | - | | | | | |
| Sex | Male | 2 | 100% | 1 | 100% | 1 | 100% | | | | | |
| | Unknown | 1 | - | 0 | - | 1 | - | | | | | |
| District Total | | 3 | 100% | 1 | 33% | 2 | 67% | | | | | |

| Juvenile | Juveniles Prosecuted in Adult Criminal Court by Case Type, County and Age Group | | | | | | | | | | | |
|--------------------|---------------------------------------------------------------------------------|---|---|---|---|--|--|--|--|--|--|--|
| County | County Age Group All Cases Traffic Misdemeanor Felony | | | | | | | | | | | |
| | бібир | # | # | # | # | | | | | | | |
| Colfax | 17 | 1 | 0 | 0 | 1 | | | | | | | |
| Saunders | 17 | 1 | 0 | 1 | 0 | | | | | | | |
| York 14-15 1 0 0 1 | | | | | | | | | | | | |
| District To | District Total 3 0 1 2 | | | | | | | | | | | |

| Juveniles Prosecuted in Adult Criminal Court by Case Type, County and Sex | | | | | | | | | | |
|---------------------------------------------------------------------------------|----------------------|---|---|---|---|--|--|--|--|--|
| County Sex All Cases Traffic Misdemeanor Felony | | | | | | | | | | |
| | | # | # | # | # | | | | | |
| Colfax | Male | 1 | 0 | 0 | 1 | | | | | |
| Saunders | Male | 1 | 0 | 1 | 0 | | | | | |
| York | York Unknown 1 0 0 1 | | | | | | | | | |
| District To | tal | 3 | 0 | 1 | 2 | | | | | |

Juveniles Prosecuted in Adult Criminal Court by Case Type, County and Race/Ethnicity

| County | Race | All Cases | Misdemeanor | Felony |
|----------------|----------|--------------|-------------|--------|
| | | # | # | # |
| Colfax | Hispanic | 1 | 0 | 1 |
| Saunders | White | 1 | 1 | 0 |
| York | Unknown | 1 | 0 | 1 |
| District Total | | 3 | 1 | 2 |

Part (b) Juveniles Prosecuted in Adult Criminal Court - Sentence

Nebraska Revised Statute 24-1007 (b) Juveniles prosecuted in adult criminal court for felonies, misdemeanors, and traffic offenses. The information shall include juveniles sentenced to terms in adult jails and prisons and juveniles placed on adult probation.

Juveniles Prosecuted in Adult Criminal Court tables include criminal and traffic cases in county court and criminal cases in district court that reached the point of sentencing in 2021. All sentencing types are included where multiple sentencing types occur within a case (ex. probation/jail). Youth who are sentenced to probation in Adult Court are supervised by Adult Probation. Average age at judgment is the mean calculated for each cohort at the time of their judgment date.

| | Juveniles Prosecuted in Adult Criminal Court by Sentencing District | | | | | | | | | | | |
|----------------|---------------------------------------------------------------------|--------------------|---------------|--------------------------------|--------------------|----------------|--------------------------------|--------------------|----------------|--------------------------------|--------------------|----------------|
| | | Total C | ases | Р | robation | | | Jail | | | Prison | |
| Demographic | Cohort | Number of Cases | % of Total | Average Age at Judgement | Number of Cases | % of Cohort | Average Age at Judgement | Number of Cases | % of Cohort | Average Age at Judgement | Number of Cases | % of Cohort |
| Ago Croup | 14 - 15 | 1 | 33% | 18 | 0 | 0% | 18 | 0 | 0% | 18 | 1 | 100% |
| Age Group | 17 | 2 | 67% | 25 | 0 | 0% | 25 | 2 | 100% | 25 | 0 | 0% |
| C | Unknown | 1 | 0% | 18 | 0 | 0% | 18 | 0 | 0% | 18 | 1 | 100% |
| Sex | Male | 2 | 100% | 25 | 0 | 0% | 25 | 2 | 100% | 25 | 0 | 0% |
| | Unknown | 1 | 0% | 18 | 0 | 0% | 18 | 0 | 0% | 18 | 1 | 100% |
| Race/Ethnicity | Hispanic | 1 | 50% | 32 | 0 | 0% | 32 | 1 | 100% | 32 | 0 | 0% |
| | White | 1 | 50% | 18 | 0 | 0% | 18 | 1 | 100% | 18 | 0 | 0% |
| District Total | | 3 | 100% | 20 | 0 | 0% | 20 | 2 | 0% | 20 | 1 | 100% |

| | Juveniles Prosecuted in Adult Criminal Court by Sentence, County and Age Group | | | | | | | | | | | |
|---------------------|-----------------------------------------------------------------------------------|--------------------|--------------------------------|--------------------|--------------------------------|--------------------|--------------------------------|--------------------|--|--|--|--|
| | A === | | Proba | tion | Jail | | Prison | | | | | |
| County Age Group | | Number of Cases | Average Age at Judgement | Number of Cases | Average Age at Judgement | Number of Cases | Average Age at Judgement | Number of Cases | | | | |
| Colfax | 17 | 1 | 32 | 0 | 32 | 1 | 32 | 0 | | | | |
| Saunders | 17 | 1 | 18 | 0 | 18 | 1 | 18 | 0 | | | | |
| York | 14-15 | 1 | 18 | 0 | 18 | 0 | 18 | 1 | | | | |
| District To | tal | 3 | 20 | 0 | 20 | 2 | 20 | 1 | | | | |

| | Juveniles Prosecuted in Adult Criminal Court by Sentence, County and Sex | | | | | | | | | | | |
|-------------|-----------------------------------------------------------------------------|----------------|--------------------------------|--------------------|--------------------------------|--------------------|--------------------------------|--------------------|--|--|--|--|
| | | Total Cases | Proba | tion | Jai | l | Prison | | | | | |
| County | County Sex | | Average Age at Judgement | Number of Cases | Average Age at Judgement | Number of Cases | Average Age at Judgement | Number of Cases | | | | |
| Colfax | Male | 1 | 32 | 0 | 32 | 1 | 32 | 0 | | | | |
| Saunders | Male | 1 | 18 | 0 | 18 | 1 | 18 | 0 | | | | |
| York | Unknown | 1 | 18 | 0 | 18 | 0 | 18 | 1 | | | | |
| District To | tal | 3 | 20 | 0 | 20 | 2 | 20 | 1 | | | | |

Juveniles Prosecuted in Adult Criminal Court by Sentence, County and Race/Ethnicity Total Probation Jail Prison Cases County Race Average Average Average Number Number Number Number Age at Age at Age at of Cases of Cases of Cases of Cases Judgement Judgement Judgement Hispanic 32 0 32 32 0 Colfax 1 1 White Saunders 1 18 0 18 1 18 0 York Unknown 1 18 0 18 0 1 18 3 0 2 District Total 20 20 20 1

Part (c) Motions to Transfer Cases and Cases Transferred

Nebraska Revised Statute 24-1007 (c) The number of motions to transfer and the number of cases transferred to adult court from juvenile court and from adult criminal court to juvenile court.

The data represents motions to transfer filed in 2021 and transfers between court types which occurred in 2021. Therefore, the exact same subset of cases may not be represented in both columns. There can be multiple motions to transfer within a single case which, if filed in the same calendar year, would all be included in the counts below. Some cases may have a motion to transfer, but no transfer actually occurs.

| | Motions to Transfer Courts and Transfers District | | | | | | | | | | | |
|----------------|----------------------------------------------------|---------------------------------------------|---------------|------------------------------|---------------|---------------------------------------------|---------------|---------------------------|---------------|--|--|--|
| | | Juveni | le Cour | t to Adult C | ourt | Adu | lt Court | to Juvenile Cour | t | | | |
| Demographic | Cohort | Motion to Transfer Juv to Adult | % of Total | Transfers Juv to Adult | % of Total | Motion to Transfer Adult to Juv | % of Total | Transfers Adult to Juv | % of Total | | | |
| Age Group | 14-15 | 1 | 100% | 0 | - | 0 | - | 0 | - | | | |
| Race/Ethnicity | White | 1 | 100% | 0 | - | 0 | - | 0 | - | | | |
| Sex | Female | 1 | 100% | 0 | - | 0 | - | 0 | - | | | |
| District Total | | 1 | - | 0 | - | 0 | - | 0 | - | | | |

| | Motions to Transfer Courts and Transfers, County and Age Group | | | | | | | | | | |
|------------|-------------------------------------------------------------------|--------------------------|------------------------|----------------------------------|---------------------|--|--|--|--|--|--|
| | | _ | e Court to It Court | Adult Court to Juvenile Court | | | | | | | |
| County | Age Group | Motion to Transfer | Cases Transfered | Motion to Transfer | Cases Transfered | | | | | | |
| Seward | 14-15 | 1 | 0 | 0 | 0 | | | | | | |
| District 7 | Γotal | 1 | 0 | 0 | 0 | | | | | | |

| | Motions to Transfer Courts and Transfers, County and Sex | | | | | | | | | | |
|------------|-------------------------------------------------------------|---|------------------------|----------------------------------|---------------------|--|--|--|--|--|--|
| | | - | e Court to It Court | Adult Court to Juvenile Court | | | | | | | |
| County | County Sex | | Cases Transfered | Motion to Transfer | Cases Transfered | | | | | | |
| Seward | Female | 1 | 0 | 0 | 0 | | | | | | |
| District 7 | Total | 1 | 0 | 0 | 0 | | | | | | |

| | Motions to Transfer Courts and Transfers, County and Race/Ethnicity | | | | | | | | | | |
|---------------------------|------------------------------------------------------------------------|--------------------------|------------------------|--------------------------|---------------------------|--|--|--|--|--|--|
| | | | e Court to It Court | Adult Co | ourt to Juvenile Court | | | | | | |
| County Race/ Ethnicity | | Motion to Transfer | Cases Transfered | Motion to Transfer | Cases Transfered | | | | | | |
| Seward | White | 1 | 0 | 0 | 0 | | | | | | |
| District 7 | Total | 1 | 0 | 0 | 0 | | | | | | |

Part (d) Juvenile Probation Activity

Nebraska Revised Statute 24-1007 (d) Juveniles placed on juvenile probation, the number of juveniles on probation in out-of-home care, the number of juveniles completing probation, the number of motions to revoke probation and probation revocations, and the average length of time on probation.

The Juvenile Probation Activity - Youth data is provided from the Administrative Office of Probation's case management system, Nebraska Probation Application for Community Safety (NPACS). The table reports the number and percent of youth with various activity during the year. Youth are counted once in each category, regardless of the number of out-of-home placements, motions to revoke, or cases they may have in the year. Age groups are calculated specific to the activity as footnoted.

| Juvenile Probation Activity District | | | | | | | | | | |
|--------------------------------------|------------------|---------------|------------------------|---------------|--------------------|-------------------------|---------------|--|--|--|
| Demographic | Cohort | | Placed on Probation | | -of- ne ment | Satisfactory Release | | | | |
| | | # of Youth | % of Total | # of Youth | % of Total | | % of Total | | | |
| | 11-13 | 18 | 6% | 18 | 14% | 20 | 7% | | | |
| | 14-15 | 90 | 30% | 32 | 25% | 80 | 27% | | | |
| Age Group | 16 | 52 | 17% | 24 | 18% | 70 | 24% | | | |
| | 17 | 106 | 35% | 40 | 31% | 88 | 30% | | | |
| | 18 | 34 | 11% | 16 | 12% | 34 | 12% | | | |
| Sex | Female | 94 | 31% | 38 | 29% | 96 | 33% | | | |
| Sex | Male | 206 | 69% | 92 | 71% | 196 | 67% | | | |
| | Black | 12 | 4% | 6 | 5% | 10 | 3% | | | |
| | Indian | 4 | 1% | 6 | 5% | 2 | 1% | | | |
| Race | Other | 66 | 22% | 22 | 17% | 70 | 24% | | | |
| | Pacific Islander | 0 | 0% | 4 | 3% | 0 | 0% | | | |
| | White | 218 | 73% | 92 | 71% | 210 | 72% | | | |
| Falousiaite / | Hispanic | 90 | 30% | 40 | 31% | 96 | 33% | | | |
| Ethnicity | Not Hispanic | 210 | 70% | 90 | 69% | 196 | 67% | | | |
| District Total | | 300 | 100% | 130 | 100% | 292 | 100% | | | |

^{1.} Age at which the probation term began. 2. Age at the first admission to out-of-home placement. 3. Age as of the file date for motion to revoke. 4. Age as of the disposition date for motion to revoke. 5. Age as of the disposition date for discharge from probation.

| Juvenile Probation Activity District | | | | | | | | | | |
|--------------------------------------|--------------|----------------|---------------|----------------------|---------------|-------------------------|---------------|--|--|--|
| County | Age Group | Place Proba | d on | Out- hor Place | ne | Satisfactory Release | | | | |
| | Стопр | # of Youth | % of Total | # of Youth | % of Total | # of Youth | % of Total | | | |
| | 11-13 | 2 | 1% | 2 | 2% | 2 | 1% | | | |
| | 14-15 | 2 | 1% | 0 | 0% | 4 | 1% | | | |
| Boone | 16 | 4 | 1% | 0 | 0% | 8 | 3% | | | |
| | 17 | 2 | 1% | 2 | 2% | œ | 3% | | | |
| | 18 | 6 | 2% | 4 | 3% | 6 | 2% | | | |
| | 11-13 | 0 | 0% | 0 | 0% | 2 | 1% | | | |
| | 14-15 | 8 | 3% | 4 | 3% | 4 | 1% | | | |
| Butler | 16 | 6 | 2% | 0 | 0% | 6 | 2% | | | |
| | 17 | 16 | 5% | 2 | 2% | 10 | 3% | | | |
| | 18 | 4 | 1% | 0 | 0% | 6 | 2% | | | |
| | 11-13 | 0 | 0% | 0 | 0% | 4 | 1% | | | |
| | 14-15 | 16 | 5% | 2 | 2% | 26 | 9% | | | |
| Colfax | 16 | 6 | 2% | 2 | 2% | 6 | 2% | | | |
| | 17 | 28 | 9% | 10 | 8% | 8 | 3% | | | |
| | 18 | 4 | 1% | 0 | 0% | 2 | 1% | | | |
| | 11-13 | 2 | 1% | 0 | 0% | 0 | 0% | | | |
| | 14-15 | 4 | 1% | 0 | 0% | 0 | 0% | | | |
| Hamilton | 16 | 4 | 1% | 2 | 2% | 10 | 3% | | | |
| | 17 | 6 | 2% | 6 | 5% | 8 | 3% | | | |
| | 18 | 0 | 0% | 0 | 0% | 6 | 2% | | | |
| | 11-13 | 0 | 0% | 4 | 3% | 2 | 1% | | | |
| | 14-15 | 8 | 3% | 6 | 5% | 4 | 1% | | | |
| Merrick | 16 | 4 | 1% | 2 | 2% | 2 | 1% | | | |
| | 17 | 6 | 2% | 4 | 3% | 6 | 2% | | | |
| | 18 | 0 | 0% | 0 | 0% | 4 | 1% | | | |
| | 14-15 | 2 | 1% | 0 | 0% | 2 | 1% | | | |
| Names | 16 | 0 | 0% | 0 | 0% | 4 | 1% | | | |
| Nance | 17 | 4 | 1% | 0 | 0% | 0 | 0% | | | |
| | 18 | 2 | 1% | 2 | 2% | 0 | 0% | | | |

| Juvenile Probation Activity District | | | | | | | | | | |
|--------------------------------------|-------|----------------|---------------|-----------------------|---------------|-------------------------|---------------|--|--|--|
| County | Age | Place Proba | | Out- hor Placer | ne | Satisfactory Release | | | | |
| | Group | # of Youth | % of Total | # of Youth | % of Total | # of Youth | % of Total | | | |
| | 11-13 | 2 | 1% | 4 | 3% | 4 | 1% | | | |
| | 14-15 | 32 | 11% | 10 | 8% | 18 | 6% | | | |
| Platte | 16 | 12 | 4% | 6 | 5% | 16 | 5% | | | |
| | 17 | 20 | 7% | 8 | 6% | 18 | 6% | | | |
| | 18 | 8 | 3% | 4 | 3% | 2 | 1% | | | |
| | 14-15 | 0 | 0% | 2 | 2% | 0 | 0% | | | |
| Polk | 17 | 0 | 0% | 0 | 0% | 4 | 1% | | | |
| | 18 | 0 | 0% | 0 | 0% | 2 | 1% | | | |
| | 11-13 | 2 | 1% | 4 | 3% | 2 | 1% | | | |
| | 14-15 | 0 | 0% | 2 | 2% | 8 | 3% | | | |
| Saunders | 16 | 0 | 0% | 0 | 0% | 4 | 1% | | | |
| | 17 | 2 | 1% | 2 | 2% | 4 | 1% | | | |
| | 18 | 0 | 0% | 2 | 2% | 0 | 0% | | | |
| | 11-13 | 6 | 2% | 2 | 2% | 4 | 1% | | | |
| | 14-15 | 6 | 2% | 4 | 3% | 10 | 3% | | | |
| Seward | 16 | 10 | 3% | 4 | 3% | 12 | 4% | | | |
| | 17 | 10 | 3% | 6 | 5% | 14 | 5% | | | |
| | 18 | 10 | 3% | 2 | 2% | 6 | 2% | | | |
| | 11-13 | 4 | 1% | 2 | 2% | 0 | 0% | | | |
| | 14-15 | 12 | 4% | 2 | 2% | 4 | 1% | | | |
| York | 16 | 6 | 2% | 8 | 6% | 2 | 1% | | | |
| | 17 | 12 | 4% | 0 | 0% | 8 | 3% | | | |
| | 18 | 0 | 0% | 2 | 2% | 0 | 0% | | | |
| District To | tal | 300 | 100% | 130 | 100% | 292 | 100% | | | |

| | Juvenile Probation Activity District | | | | | | | | | | |
|---------------|--------------------------------------|----------------|---------------|----------------------|---------------|-------------------------|---------------|--|--|--|--|
| County | Sex | Place Proba | | Out- hor Place | ne | Satisfactory Release | | | | | |
| | | # of Youth | % of Total | # of Youth | % of Total | # of Youth | % of Total | | | | |
| Baana | Female | 8 | 3% | 0 | 0% | 12 | 4% | | | | |
| Boone | Male | 8 | 3% | 8 | 6% | 16 | 5% | | | | |
| D. Alex | Female | 12 | 4% | 4 | 3% | 12 | 4% | | | | |
| Butler | Male | 22 | 7% | 2 | 2% | 16 | 5% | | | | |
| Colfax | Female | 22 | 7% | 6 | 5% | 14 | 5% | | | | |
| Coltax | Male | 32 | 11% | 8 | 6% | 32 | 11% | | | | |
| l la mailte m | Female | 8 | 3% | 4 | 3% | 4 | 1% | | | | |
| Hamilton | Male | 8 | 3% | 4 | 3% | 20 | 7% | | | | |
| Merrick | Female | 2 | 1% | 2 | 2% | 4 | 1% | | | | |
| Merrick | Male | 16 | 5% | 14 | 11% | 14 | 5% | | | | |
| Nance | Male | 8 | 3% | 2 | 2% | 6 | 2% | | | | |
| Diette | Female | 22 | 7% | 8 | 6% | 26 | 9% | | | | |
| Platte | Male | 52 | 17% | 24 | 18% | 32 | 11% | | | | |
| Polk | Female | 0 | 0% | 2 | 2% | 2 | 1% | | | | |
| POIK | Male | 0 | 0% | 0 | 0% | 4 | 1% | | | | |
| Carried and | Female | 4 | 1% | 4 | 3% | 6 | 2% | | | | |
| Saunders | Male | 0 | 0% | 6 | 5% | 12 | 4% | | | | |
| Converse | Female | 14 | 5% | 8 | 6% | 12 | 4% | | | | |
| Seward | Male | 28 | 9% | 10 | 8% | 34 | 12% | | | | |
| Vaul | Female | 2 | 1% | 0 | 0% | 4 | 1% | | | | |
| York | Male | 32 | 11% | 14 | 11% | 10 | 3% | | | | |
| District To | tal | 300 | 100% | 130 | 100% | 292 | 100% | | | | |

| | Juven | ile Prol Dis | oation strict | Activit | у | | |
|-------------|------------------|-----------------|------------------|----------------------|---------------|-----------------|---------------|
| County | Race | Place Proba | | Out- hor Place | me | Satisfa Rele | |
| | | # of Youth | % of Total | # of Youth | % of Total | # of Youth | % of Total |
| Boone | White | 16 | 5% | 8 | 6% | 28 | 10% |
| Butler | Other | 6 | 2% | 2 | 2% | 6 | 2% |
| butter | White | 28 | 9% | 4 | 3% | 22 | 8% |
| | Other | 34 | 11% | 8 | 6% | 36 | 12% |
| Colfax | White | 20 | 7% | 6 | 5% | 8 | 3% |
| | Indian | 0 | 0% | 0 | 0% | 2 | 1% |
| | Black | 4 | 1% | 2 | 2% | 0 | 0% |
| Hamilton | Other | 4 | 1% | 0 | 0% | 0 | 0% |
| | White | 8 | 3% | 6 | 5% | 24 | 8% |
| Merrick | Other | 2 | 1% | 2 | 2% | 0 | 0% |
| IVIEITICK | White | 16 | 5% | 14 | 11% | 18 | 6% |
| Nance | White | œ | 3% | 2 | 2% | 6 | 2% |
| | Black | 4 | 1% | 2 | 2% | 0 | 0% |
| | Indian | 2 | 1% | 2 | 2% | 0 | 0% |
| Platte | Other | 16 | 5% | 6 | 5% | 22 | 8% |
| | White | 52 | 17% | 18 | 14% | 36 | 12% |
| | Pacific Islander | 0 | 0% | 4 | 3% | 0 | 0% |
| Polk | White | 0 | 0% | 2 | 2% | 4 | 1% |
| POIK | Other | 0 | 0% | 0 | 0% | 2 | 1% |
| | Indian | 2 | 1% | 4 | 3% | 0 | 0% |
| Saunders | White | 2 | 1% | 4 | 3% | 12 | 4% |
| | Black | 0 | 0% | 2 | 2% | 6 | 2% |
| | Black | 4 | 1% | 0 | 0% | 4 | 1% |
| Seward | Other | 2 | 1% | 2 | 2% | 4 | 1% |
| | White | 36 | 12% | 16 | 12% | 38 | 13% |
| York | Other | 2 | 1% | 2 | 2% | 0 | 0% |
| 1011 | White | 32 | 11% | 12 | 9% | 14 | 5% |
| District To | tal | 300 | 100% | 130 | 100% | 292 | 100% |

| | Juvenile Probation Activity District | | | | | | | | | | | |
|-------------|--------------------------------------|----------------|---------------|----------------------|---------------|-----------------|---------------|--|--|--|--|--|
| County | Ethnicity | Place Proba | | Out- hor Place | ne | Satisfa Rele | - | | | | | |
| | | # of Youth | % of Total | # of Youth | % of Total | # of Youth | % of Total | | | | | |
| Boone | Hispanic | 2 | 1% | 4 | 3% | 4 | 1% | | | | | |
| Boone | Not Hispanic | 14 | 5% | 4 | 3% | 24 | 8% | | | | | |
| Butler | Hispanic | 6 | 2% | 2 | 2% | 6 | 2% | | | | | |
| butter | Not Hispanic | 28 | 9% | 4 | 3% | 22 | 8% | | | | | |
| Colfax | Hispanic | 38 | 13% | 10 | 8% | 42 | 14% | | | | | |
| Collax | Not Hispanic | 16 | 5% | 4 | 3% | 4 | 1% | | | | | |
| | Hispanic | 8 | 3% | 0 | 0% | 10 | 3% | | | | | |
| Hamilton | Not Hispanic | 8 | 3% | 8 | 6% | 14 | 5% | | | | | |
| Merrick | Hispanic | 4 | 1% | 0 | 0% | 2 | 1% | | | | | |
| Merrick | Not Hispanic | 14 | 5% | 16 | 12% | 16 | 5% | | | | | |
| Nance | Not Hispanic | 8 | 3% | 2 | 2% | 6 | 2% | | | | | |
| DI-++- | Hispanic | 24 | 8% | 18 | 14% | 26 | 9% | | | | | |
| Platte | Not Hispanic | 50 | 17% | 14 | 11% | 32 | 11% | | | | | |
| Polk | Not Hispanic | 0 | 0% | 2 | 2% | 6 | 2% | | | | | |
| Saunders | Not Hispanic | 4 | 1% | 10 | 8% | 18 | 6% | | | | | |
| Carrand | Hispanic | 2 | 1% | 2 | 2% | 6 | 2% | | | | | |
| Seward | Not Hispanic | 40 | 13% | 16 | 12% | 40 | 14% | | | | | |
| Veuls | Hispanic | 6 | 2% | 4 | 3% | 0 | 0% | | | | | |
| York | Not Hispanic | 28 | 9% | 10 | 8% | 14 | 5% | | | | | |
| District To | tal | 300 | 100% | 130 | 100% | 292 | 100% | | | | | |

Part (d) Juvenile Probation - Youth Risk Level and Length of Probation

Nebraska Revised Statute 24-1007 (d) Juveniles placed on juvenile probation, the number of juveniles on probation in out-of-home care, the number of juveniles completing probation, the number of motions to revoke probation and probation revocations, and the average length of time on probation.

Youth Level of Service/Case Management Inventory (YLS/CMI) is an assessment tool used to systematically measure risk for recidivism and appropriate supervision intensity for youth on probation. The following table shows the classification results of youth that entered into Probation in 2021, and another set of youth that discharged from Probation in 2021. Youth that are assessed at low or moderate low risk are matched to JCBR supervision and those assessed at high or moderate high risk are matched to JCBI supervision intensity

| | Youth Risk Levels and Length of Probation District | | | | | | | | | | | | | |
|------------------|-------------------------------------------------------|----------------------------------|---------------|--------------------|--------------|------------------------------------|--------------------|-----------------------------|-------------------------------|--|--|--|--|--|
| | | Youth | Starting | g Probation | Youth | Discharged t | from Probation | Average Length of Probation | | | | | | |
| Demo- graphic | Cohort | JCBR/ Low/ Moderate Low | JCBI/ High | No Assessment** | JCBR/ Low | JCBI/ High/ Moderate High | No Assessment** | Total Youth | Avg Length of Probation | | | | | |
| | 11-13 | 10 | 8 | - | - | 2 | - | 2 | 8.0 | | | | | |
| | 14-15 | 26 | 64 | - | 12 | 16 | - | 28 | 10.8 | | | | | |
| Age Group | 16 | 14 | 38 | - | 14 | 26 | - | 40 | 11.3 | | | | | |
| | 17 | 20 | 86 | - | 34 | 48 | - | 82 | 13.5 | | | | | |
| | 18 | 12 | 20 | 2 | 50 | 60 | 2 | 112 | 12.9 | | | | | |
| Carr | Female | 26 | 66 | 2 | 32 | 48 | 2 | 82 | 13.7 | | | | | |
| Sex | Male | 56 | 150 | - | 78 | 104 | - | 182 | 12.1 | | | | | |
| | Am. Indian | - | 4 | - | - | 2 | - | 2 | 24.0 | | | | | |
| Dana | Black | - | 10 | 2 | 2 | 4 | 2 | 8 | 12.8 | | | | | |
| Race | White | 70 | 148 | - | 90 | 112 | - | 202 | 12.0 | | | | | |
| | Other | 12 | 54 | - | 18 | 34 | - | 52 | 14.4 | | | | | |
| Ethnisit : | Hispanic | 12 | 78 | - | 22 | 52 | - | 74 | 15.6 | | | | | |
| Ethnicity | Ethnicity Not Hispanic | | 138 | 2 | 88 | 100 | 2 | 190 | 11.4 | | | | | |
| District Tota | al | 82 | 216 | 2 | 110 | 152 | 2 | 264 | 12.6 | | | | | |

| | Youth Risk Levels and Length of Probation by County and Age Group | | | | | | | | | | | | |
|----------|-------------------------------------------------------------------|----------------------------------|---------------|--------------------|--------------|------------------------------------|--------------------|----------------|-------------------------------|--|--|--|--|
| | | Youth | Starting | g Probation | Youth | Discharged f | from Probation | | ge Length robation | | | | |
| County | Age Group | JCBR/ Low/ Moderate Low | JCBI/ High | No Assessment** | JCBR/ Low | JCBI/ High/ Moderate High | No Assessment** | Total Youth | Avg Length of Probation | | | | |
| | 11-13 | - | 2 | - | - | 2 | - | 2 | 8.0 | | | | |
| | 14-15 | 2 | - | - | - | - | - | 0 | - | | | | |
| Boone | 16 | - | 4 | - | 2 | 1 | • | 2 | 6.0 | | | | |
| | 17 | - | 2 | - | 2 | 4 | 1 | 6 | 14.0 | | | | |
| | 18 | 6 | - | - | 8 | 6 | - | 14 | 10.6 | | | | |
| | 14-15 | 2 | 6 | - | - | - | - | 0 | - | | | | |
| Butler | 16 | 2 | 4 | - | 2 | 4 | - | 6 | 17.7 | | | | |
| Butter | 17 | 8 | 8 | - | 8 | 2 | - | 10 | 6.6 | | | | |
| | 18 | 2 | 2 | - | 6 | 6 | - | 12 | 7.8 | | | | |
| | 14-15 | 2 | 14 | - | - | 2 | - | 2 | 14.0 | | | | |
| 0.15 | 16 | - | 6 | - | 2 | 2 | - | 4 | 12.5 | | | | |
| Colfax | 17 | 4 | 24 | - | - | 6 | - | 6 | 34.7 | | | | |
| | 18 | - | 4 | - | 6 | 10 | - | 16 | 16.0 | | | | |
| | 11-13 | 2 | - | - | - | - | - | 0 | - | | | | |
| | 14-15 | 2 | 2 | - | - | - | - | 0 | - | | | | |
| Hamilton | 16 | 2 | 2 | - | 2 | - | - | 2 | 3.0 | | | | |
| | 17 | - | 6 | - | 4 | 4 | - | 8 | 11.5 | | | | |
| | 18 | - | - | - | 6 | 2 | - | 8 | 9.5 | | | | |
| | 14-15 | - | 8 | - | - | 2 | - | 2 | 21.0 | | | | |
| | 16 | 4 | - | - | - | 2 | - | 2 | 12.0 | | | | |
| Merrick | 17 | - | 6 | - | 4 | 4 | - | 8 | 16.8 | | | | |
| | 18 | - | - | - | 4 | 4 | - | 8 | 12.0 | | | | |
| | 14-15 | - | 2 | - | - | - | - | 0 | - | | | | |
| Nance | 17 | 2 | 2 | - | 4 | - | - | 4 | 9.0 | | | | |
| | 18 | - | 2 | - | - | - | - | 0 | - | | | | |
| | 11-13 | - | 2 | - | - | - | - | 0 | - | | | | |
| -1 | 14-15 | 4 | 28 | - | 4 | 10 | - | 14 | 7.3 | | | | |
| Platte | 16 | - | 12 | - | - | 2 | - | 2 | 5.0 | | | | |
| | 17 | 2 | 18 | - | 4 | 14 | - | 18 | 17.0 | | | | |

| | Youth Risk Levels and Length of Probation by County and Age Group | | | | | | | | | | | | | |
|-------------|----------------------------------------------------------------------|----------------------------------|---------------|--------------------|--------------|------------------------------------|--------------------|-----------------------------|-------------------------------|--|--|--|--|--|
| | | Youth | Starting | g Probation | Youth | Discharged t | from Probation | Average Length of Probation | | | | | | |
| County | Age Group | JCBR/ Low/ Moderate Low | JCBI/ High | No Assessment** | JCBR/ Low | JCBI/ High/ Moderate High | No Assessment** | Total Youth | Avg Length of Probation | | | | | |
| Platte | 18 | - | 8 | - | 4 | 20 | - | 24 | 20.5 | | | | | |
| Polk | 18 | - | - | - | 4 | 2 | - | 6 | 8.7 | | | | | |
| | 11-13 | - | 2 | - | - | ı | - | 0 | - | | | | | |
| | 14-15 | - | - | - | 2 | ı | - | 2 | 25.0 | | | | | |
| Saunders | 16 | - | - | - | - | 6 | - | 6 | 14.3 | | | | | |
| | 17 | - | 2 | - | 2 | 2 | - | 4 | 13.0 | | | | | |
| | 18 | - | - | - | 4 | 2 | - | 6 | 9.7 | | | | | |
| | 11-13 | 4 | 2 | - | - | 1 | - | 0 | - | | | | | |
| | 14-15 | 6 | - | - | 4 | 2 | - | 6 | 11.3 | | | | | |
| Seward | 16 | 4 | 6 | - | 6 | 6 | - | 12 | 5.3 | | | | | |
| | 17 | 2 | 8 | - | 4 | 6 | - | 10 | 8.8 | | | | | |
| | 18 | 4 | 4 | 2 | 6 | 6 | 2 | 14 | 10.4 | | | | | |
| | 11-13 | 4 | - | - | - | - | - | 0 | - | | | | | |
| | 14-15 | 8 | 4 | - | 2 | - | - | 2 | 6.0 | | | | | |
| York | 16 | 2 | 4 | - | - | 4 | - | 4 | 15.0 | | | | | |
| | 17 | 2 | 10 | - | 2 | 6 | - | 8 | 8.0 | | | | | |
| | 18 | - | - | - | 2 | 2 | - | 4 | 7.0 | | | | | |
| District To | tal | 82 | 216 | 2 | 110 | 152 | 2 | 264 | 12.5 | | | | | |

| | Youth Risk Levels and Length of Probation by County and Sex | | | | | | | | | | | | |
|---------------------------------------|-------------------------------------------------------------|------------------------------|---------------|--------------------|--------------|--------------------------------|--------------------|----------------|-------------------------------|--|--|--|--|
| | | Youth | Starting | Probation | Youth | Discharged f | rom Probation | _ | e Length of bation | | | | |
| County | Sex | JCBR/Low/ Moderate Low | JCBI/ High | No Assessment** | JCBR/ Low | JCBI/High/ Moderate High | No Assessment** | Total Youth | Avg Length of Probation | | | | |
| Boone | Female | 8 | - | - | 6 | 4 | - | 10 | 6.6 | | | | |
| boone | Male | - | 8 | - | 6 | 8 | - | 14 | 13.9 | | | | |
| Butler | Female | 4 | 8 | - | 6 | 6 | - | 12 | 12.5 | | | | |
| butter | Male | 10 | 12 | - | 10 | 6 | - | 16 | 7.2 | | | | |
| Colfax | Female | 4 | 18 | - | - | 6 | - | 6 | 25.7 | | | | |
| COLIAX | Male | 2 | 30 | - | 8 | 14 | - | 22 | 17.6 | | | | |
| | Female | - | 8 | - | - | 4 | - | 4 | 12.0 | | | | |
| Hamilton | Male | 6 | 2 | - | 12 | 2 | - | 14 | 9.0 | | | | |
| Merrick | Female | - | 2 | - | - | 4 | - | 4 | 16.5 | | | | |
| Merrick | Male | 4 | 12 | - | 8 | 8 | - | 16 | 14.4 | | | | |
| Nance | Male | 2 | 6 | - | 4 | - | - | 4 | 9.0 | | | | |
| DI-++- | Female | - | 22 | - | 6 | 14 | - | 20 | 18.7 | | | | |
| Platte | Male | 6 | 46 | - | 6 | 32 | - | 38 | 14.1 | | | | |
| D-II. | Female | - | - | - | 2 | - | - | 2 | 11.0 | | | | |
| Polk | Male | - | - | - | 2 | 2 | - | 4 | 7.5 | | | | |
| C | Female | - | 4 | - | 2 | 4 | - | 6 | 13.0 | | | | |
| Saunders | Male | - | - | - | 6 | 6 | - | 12 | 14.0 | | | | |
| Carrier I | Female | 8 | 4 | 2 | 6 | 6 | 2 | 14 | 10.6 | | | | |
| Seward | Male | 12 | 16 | - | 14 | 14 | - | 28 | 7.8 | | | | |
| VI- | Female | 2 | - | - | 4 | - | - | 4 | 5.0 | | | | |
| York | Male | 14 | 18 | - | 2 | 10 | - | 12 | 10.0 | | | | |
| District Total 82 216 2 110 150 2 262 | | | | | 12.5 | | | | | | | | |

| | Youth Risk Levels and Length of Probation by County and Race | | | | | | | | | | | | |
|------------------|--------------------------------------------------------------|----------------------------------|---------------|--------------------|--------------|------------------------------------|--------------------|----------------|-------------------------------|--|--|--|--|
| | | Youth | Starting | g Probation | Youth | Discharged f | from Probation | | ge Length robation | | | | |
| County | Race | JCBR/ Low/ Moderate Low | JCBI/ High | No Assessment** | JCBR/ Low | JCBI/ High/ Moderate High | No Assessment** | Total Youth | Avg Length of Probation | | | | |
| Boone | White | 8 | 8 | - | 12 | 12 | - | 24 | 10.8 | | | | |
| Double o | White | 12 | 16 | - | 12 | 10 | - | 22 | 9.9 | | | | |
| Butler | Other | 2 | 4 | - | 4 | 2 | - | 6 | 8.0 | | | | |
| | Am. Indian | - | - | - | - | 2 | - | 2 | 24.0 | | | | |
| Colfax | White | 2 | 18 | - | 2 | 6 | - | 8 | 20.8 | | | | |
| | Other | 4 | 30 | - | 6 | 12 | - | 18 | 18.2 | | | | |
| | Black | - | 4 | - | - | - | - | 0 | - | | | | |
| Hamilton | White | 4 | 4 | - | 12 | 6 | - | 18 | 9.7 | | | | |
| | Other | 2 | 2 | - | - | - | - | 0 | - | | | | |
| N. d. a. uni ala | White | 4 | 12 | - | 8 | 12 | - | 20 | 14.8 | | | | |
| Merrick | Other | - | 2 | - | - | - | - | 0 | - | | | | |
| Nance | White | 2 | 6 | - | 4 | - | - | 4 | 9.0 | | | | |
| | Am. Indian | - | 2 | - | - | - | - | 0 | - | | | | |
| Platte | Black | - | 4 | - | - | - | - | 0 | - | | | | |
| Platte | White | 4 | 48 | - | 6 | 28 | - | 34 | 17.1 | | | | |
| | Other | 2 | 14 | - | 6 | 18 | - | 24 | 13.7 | | | | |
| D-III | White | - | - | - | 2 | 2 | - | 4 | 7.5 | | | | |
| Polk | Other | - | - | - | 2 | - | - | 2 | 11.0 | | | | |
| | Am. Indian | - | 2 | - | - | - | - | 0 | - | | | | |
| Saunders | Black | - | - | - | 2 | 2 | - | 4 | 18.5 | | | | |
| | White | - | 2 | - | 6 | 8 | - | 14 | 12.3 | | | | |
| | Black | - | 2 | 2 | - | 2 | 2 | 4 | 7.0 | | | | |
| Seward | White | 20 | 16 | - | 20 | 16 | - | 36 | 8.7 | | | | |
| | Other | - | 2 | - | - | 2 | - | 2 | 12.0 | | | | |
| Vaul | White | 14 | 18 | - | 6 | 10 | - | 16 | 8.8 | | | | |
| York | Other | 2 | - | - | - | - | - | 0 | - | | | | |
| District To | tal | 82 | 216 | 2 | 110 | 150 | 2 | 262 | 12.5 | | | | |

| | | You | | CLevels and L | | | on | | |
|-------------|----------------|----------------------------------|---------------|--------------------|--------------|------------------------------------|--------------------|--------------------------------|-------------------------------|
| | | Youth | Starting | g Probation | Youth | Discharged t | from Probation | Average Length of Probation | |
| County | Ethnicity | JCBR/ Low/ Moderate Low | JCBI/ High | No Assessment** | JCBR/ Low | JCBI/ High/ Moderate High | No Assessment** | Total Youth | Avg Length of Probation |
| D | Hispanic | - | 2 | - | 2 | - | - | 2 | 16.0 |
| Boone | Not Hispanic | 8 | 6 | - | 10 | 12 | - | 22 | 10.4 |
| Dutlen | Hispanic | 2 | 4 | - | 4 | 2 | - | 6 | 8.0 |
| Butler | Not Hispanic | 12 | 16 | - | 12 | 10 | - | 22 | 9.9 |
| 6.15 | Hispanic | 4 | 34 | - | 8 | 14 | - | 22 | 20.5 |
| Colfax | Not Hispanic | 2 | 14 | - | - | 6 | - | 6 | 15.3 |
| 11 | Hispanic | 2 | 6 | - | 2 | 2 | - | 4 | 14.5 |
| Hamilton | Not Hispanic | 4 | 4 | - | 10 | 4 | - | 14 | 8.3 |
| | Hispanic | - | 4 | - | - | 4 | - | 4 | 11.0 |
| Merrick | Not Hispanic | 4 | 10 | - | 8 | 8 | - | 16 | 15.8 |
| Nance | Not Hispanic | 2 | 6 | - | 4 | - | - | 4 | 9.0 |
| DI-++- | Hispanic | 2 | 22 | - | 6 | 24 | - | 30 | 15.9 |
| Platte | Not Hispanic | 4 | 46 | - | 6 | 22 | - | 28 | 15.4 |
| Polk | Not Hispanic | - | - | - | 4 | 2 | - | 6 | 8.7 |
| Saunders | Not Hispanic | - | 4 | - | 8 | 10 | - | 18 | 13.7 |
| C | Hispanic | - | 2 | - | - | 4 | - | 4 | 11.0 |
| Seward | Not Hispanic | 20 | 18 | 2 | 20 | 16 | 2 | 38 | 8.5 |
| V =l. | Hispanic | 2 | 4 | - | - | 2 | - | 2 | 0.0 |
| York | Not Hispanic | 14 | 14 | - | 6 | 10 | - | 16 | 10.2 |
| District To | District Total | | 216 | 2 | 110 | 152 | 2 | 264 | 12.5 |

Part (e) Juveniles Access to Counsel

Nebraska Revised Statute 24-1007 (e) juveniles with and without access to counsel in juvenile and adult court, both appointed and retained.

The Juveniles Access to Counsel table displays the percent of juveniles represented by an attorney in criminal cases from county court and district court and juvenile cases from county court and separate juvenile court. Data includes new cases filed and cases transferred from one county to another during calendar year 2021. Cases filed in 2021 may not have reached the sentencing/adjudication stage of proceedings. Cases for juveniles ages 13 and below must be filed and stay in juvenile court.

| | Juvenile Access to Counsel District | | | | | | | | | | | | |
|----------------|-------------------------------------|-------------------------------------|-------------------------|-------------------|-------------------|-------------------------------------|-------------------------|-------------------|-------------------|--|--|--|--|
| | | | Criminal C | ourt Cases | | Juvenile Court Cases | | | | | | | |
| Demographic | Cohort | Total Criminal Court Cases | # Without Counsel | # With Counsel | % With Counsel | Total Juvenile Court Cases | # Without Counsel | # With Counsel | % With Counsel | | | | |
| | 11-13 | ı | 1 | ı | ı | 43 | 10 | 33 | 77% | | | | |
| Aga Graup | 14-15 | 1 | 1 | 0 | 0% | 90 | 38 | 52 | 58% | | | | |
| Age Group | 16 | 1 | • | 1 | 1 | 80 | 41 | 39 | 49% | | | | |
| | 17 | 10 | 8 | 2 | 20% | 111 | 41 | 70 | 63% | | | | |
| | Female | 1 | 1 | 1 | 1 | 89 | 37 | 52 | 58% | | | | |
| Sex | Male | 10 | 9 | 1 | 10% | 198 | 83 | 115 | 58% | | | | |
| | Unknown | 1 | 0 | 1 | 100% | 37 | 10 | 27 | 73% | | | | |
| | Am. Indian | , | - | 1 | - | 2 | 1 | 1 | 50% | | | | |
| | Black | • | - | • | • | 6 | 3 | 3 | 50% | | | | |
| Race/Ethnicity | Hispanic | 5 | 5 | 0 | 0% | 111 | 60 | 51 | 46% | | | | |
| | White | 3 | 2 | 1 | 33% | 156 | 48 | 108 | 69% | | | | |
| | Unknown | 3 | 2 | 1 | 33% | 49 | 18 | 31 | 63% | | | | |
| District Total | | 11 | 9 | 2 | 18% | 324 | 130 | 194 | 60% | | | | |

| | Juvenile Access to Counsel by County and Age Group | | | | | | | | | | | | | |
|----------|-------------------------------------------------------|-------------------------------------|-------------------------|-------------------|-------------------|-------------------------------------|-------------------------|-------------------|-------------------|--|--|--|--|--|
| | | | Criminal C | ourt Cases | | | Juvenile C | ourt Cases | | | | | | |
| County | Age Group | Total Criminal Court Cases | # Without Counsel | # With Counsel | % With Counsel | Total Juvenile Court Cases | # Without Counsel | # With Counsel | % With Counsel | | | | | |
| | 11-13 | - | - | - | - | 3 | 1 | 2 | 67% | | | | | |
| Pagna | 14-15 | - | - | - | - | 4 | 2 | 2 | 50% | | | | | |
| Boone | 16 | - | - | - | - | 1 | 1 | 0 | 0% | | | | | |
| | 17 | - | - | - | - | 1 | 0 | 1 | 100% | | | | | |
| | 11-13 | - | - | - | - | 3 | 0 | 3 | 100% | | | | | |
| D. H. | 14-15 | - | - | - | - | 3 | 1 | 2 | 67% | | | | | |
| Butler | 16 | - | - | - | - | 7 | 2 | 5 | 71% | | | | | |
| | 17 | 1 | 1 | 0 | 0% | 7 | 3 | 4 | 57% | | | | | |
| | 11-13 | - | - | - | - | 4 | 3 | 1 | 25% | | | | | |
| | 14-15 | 1 | 1 | 0 | 0% | 25 | 17 | 8 | 32% | | | | | |
| Colfax | 16 | - | - | - | - | 22 | 17 | 5 | 23% | | | | | |
| | 17 | 4 | 4 | 0 | 0% | 41 | 18 | 23 | 56% | | | | | |
| | 11-13 | - | - | - | - | 1 | 1 | 0 | 0% | | | | | |
| | 14-15 | - | - | - | - | 2 | 2 | 0 | 0% | | | | | |
| Hamilton | 16 | - | - | - | - | 6 | 3 | 3 | 50% | | | | | |
| | 17 | - | - | - | - | 4 | 1 | 3 | 75% | | | | | |
| | 11-13 | - | - | - | - | 5 | 0 | 5 | 100% | | | | | |
| | 14-15 | - | - | - | - | 6 | 2 | 4 | 67% | | | | | |
| Merrick | 16 | - | - | - | - | 9 | 7 | 2 | 22% | | | | | |
| | 17 | - | - | - | - | 4 | 2 | 2 | 50% | | | | | |
| | 11-13 | - | - | - | - | 2 | 0 | 2 | 100% | | | | | |
| | 14-15 | - | - | - | - | 1 | 1 | 0 | 0% | | | | | |
| Nance | 16 | - | - | - | - | 2 | 1 | 1 | 50% | | | | | |
| | 17 | - | - | - | - | 1 | 1 | 0 | 0% | | | | | |
| | 11-13 | - | - | - | - | 7 | 1 | 6 | 86% | | | | | |
| 51 | 14-15 | - | - | - | - | 28 | 8 | 20 | 71% | | | | | |
| Platte | 16 | - | - | - | - | 19 | 6 | 13 | 68% | | | | | |
| | 17 | - | - | - | - | 27 | 10 | 17 | 63% | | | | | |
| Saunders | 11-13 | - | - | - | - | 4 | 1 | 3 | 75% | | | | | |

| | Juvenile Access to Counsel by County and Age Group | | | | | | | | | | | | | |
|-------------------------------------------|-------------------------------------------------------|-------------------------------------|-------------------------|-------------------|-------------------|-------------------------------------|-------------------------|-------------------|-------------------|--|--|--|--|--|
| | | | Criminal C | ourt Cases | | | Juvenile C | ourt Cases | | | | | | |
| County | Age Group | Total Criminal Court Cases | # Without Counsel | # With Counsel | % With Counsel | Total Juvenile Court Cases | # Without Counsel | # With Counsel | % With Counsel | | | | | |
| | 14-15 | - | - | - | - | 2 | 0 | 2 | 100% | | | | | |
| Saunders | 16 | - | - | - | - | 5 | 2 | 3 | 60% | | | | | |
| | 17 | 2 | 1 | 1 | 50% | 6 | 1 | 5 | 83% | | | | | |
| | 11-13 | - | - | - | - | 6 | 0 | 6 | 100% | | | | | |
| Seward | 14-15 | - | - | - | - | 8 | 0 | 8 | 100% | | | | | |
| Seward | 16 | - | - | - | - | 6 | 1 | 5 | 83% | | | | | |
| | 17 | 2 | 1 | 1 | 50% | 9 | 0 | 9 | 100% | | | | | |
| | 11-13 | - | - | - | - | 8 | 3 | 5 | 62% | | | | | |
| York | 14-15 | - | - | - | - | 11 | 5 | 6 | 55% | | | | | |
| TOTK | 16 | - | - | - | - | 3 | 1 | 2 | 67% | | | | | |
| | 17 | 1 | 1 | 0 | 0% | 11 | 5 | 6 | 55% | | | | | |
| District Total 11 9 2 18% 324 130 194 60% | | | | | | | 60% | | | | | | | |

| | Juvenile Access to Counsel by County and Sex | | | | | | | | | | | | |
|-------------|-------------------------------------------------|-------------------------------------|-------------------------|-------------------|-------------------|-------------------------------------|-------------------------|-------------------|-------------------|--|--|--|--|
| | | | Criminal C | ourt Cases | | | Juvenile C | ourt Cases | | | | | |
| County | Sex | Total Criminal Court Cases | # Without Counsel | # With Counsel | % With Counsel | Total Juvenile Court Cases | # Without Counsel | # With Counsel | % With Counsel | | | | |
| Boone | Female | - | - | - | - | 2 | 1 | 1 | 50% | | | | |
| boone | Male | - | - | - | - | 7 | 3 | 4 | 57% | | | | |
| | Female | 1 | - | 1 | - | 4 | 1 | 3 | 75% | | | | |
| Butler | Male | 1 | 1 | 0 | 0% | 8 | 4 | 4 | 50% | | | | |
| | Unknown | - | - | - | - | 8 | 1 | 7 | 88% | | | | |
| | Female | - | - | - | - | 38 | 22 | 16 | 42% | | | | |
| Colfax | Male | 5 | 5 | 0 | 0% | 53 | 32 | 21 | 40% | | | | |
| | Unknown | - | - | - | - | 1 | 1 | 0 | 0% | | | | |
| Hamilton | Female | - | - | - | - | 4 | 3 | 1 | 25% | | | | |
| Папписоп | Male | - | - | - | - | 9 | 4 | 5 | 56% | | | | |
| | Female | - | - | - | - | 2 | 1 | 1 | 50% | | | | |
| Merrick | Male | - | - | - | - | 9 | 6 | 3 | 33% | | | | |
| | Unknown | - | - | - | - | 13 | 4 | 9 | 69% | | | | |
| Nance | Male | - | - | - | - | 6 | 3 | 3 | 50% | | | | |
| | Female | - | - | - | - | 20 | 8 | 12 | 60% | | | | |
| Platte | Male | - | - | - | - | 46 | 13 | 33 | 72% | | | | |
| | Unknown | - | - | - | - | 15 | 4 | 11 | 73% | | | | |
| Saunders | Female | - | - | - | - | 8 | 0 | 8 | 100% | | | | |
| Saunders | Male | 2 | 1 | 1 | 50% | 9 | 4 | 5 | 56% | | | | |
| | Female | - | - | - | - | 8 | 0 | 8 | 100% | | | | |
| Seward | Male | 1 | 1 | 0 | 0% | 21 | 1 | 20 | 95% | | | | |
| | Unknown | 1 | 0 | 1 | 100% | - | - | - | - | | | | |
| Vork | Female | - | - | - | - | 3 | 1 | 2 | 67% | | | | |
| York | Male | 1 | 1 | 0 | 0% | 30 | 13 | 17 | 57% | | | | |
| District To | tal | 11 | 9 | 2 | 18% | 324 | 130 | 194 | 60% | | | | |

| | Juvenile Access to Counsel by County and Race/Ethnicity | | | | | | | | | | | |
|----------|----------------------------------------------------------|-------------------------------------|-------------------------|-------------------|-------------------|-------------------------------------|-------------------------|-------------------|-------------------|--|--|--|
| | | | Juvenile C | | | _ | Criminal C | ourt Cases | | | | |
| County | Race/ Ethnicity | Total Juvenile Court Cases | # Without Counsel | # With Counsel | % With Counsel | Total Criminal Court Cases | # Without Counsel | # With Counsel | % With Counsel | | | |
| | Black | 1 | 0 | 1 | 100% | - | - | - | - | | | |
| Boone | White | 7 | 4 | 3 | 43% | - | - | - | - | | | |
| | Unknown | 1 | 0 | 1 | 100% | - | - | - | - | | | |
| | Hispanic | 1 | 0 | 1 | 100% | 1 | 1 | 0 | 0% | | | |
| Butler | White | 2 | 1 | 1 | 50% | - | - | - | - | | | |
| | Unknown | 17 | 5 | 12 | 71% | - | - | - | - | | | |
| | Black | 2 | 2 | 0 | 0% | - | - | - | - | | | |
| | Hispanic | 65 | 42 | 23 | 35% | 4 | 4 | 0 | 0% | | | |
| Colfax | White | 23 | 10 | 13 | 57% | - | - | - | - | | | |
| | Unknown | 2 | 1 | 1 | 50% | 1 | 1 | 0 | 0% | | | |
| | Black | 1 | 0 | 1 | 100% | - | - | - | - | | | |
| | Hispanic | 2 | 2 | 0 | 0% | - | - | - | - | | | |
| Hamilton | White | 8 | 4 | 4 | 50% | - | - | - | - | | | |
| | Unknown | 2 | 1 | 1 | 50% | - | - | - | - | | | |
| | Hispanic | 5 | 2 | 3 | 60% | - | - | - | - | | | |
| Merrick | White | 15 | 6 | 9 | 60% | - | - | - | - | | | |
| | Unknown | 4 | 3 | 1 | 25% | - | - | - | - | | | |
| | White | 2 | 1 | 1 | 50% | - | - | - | - | | | |
| Nance | Unknown | 4 | 2 | 2 | 50% | - | - | - | - | | | |
| | Am. Indian | 1 | 1 | 0 | 0% | - | - | - | - | | | |
| | Black | 2 | 1 | 1 | 50% | - | - | - | - | | | |
| Platte | Hispanic | 32 | 12 | 20 | 62% | - | - | - | - | | | |
| | White | 44 | 10 | 34 | 77% | - | - | - | - | | | |
| | Unknown | 2 | 1 | 1 | 50% | - | - | - | - | | | |
| | White | 13 | 4 | 9 | 69% | 2 | 1 | 1 | 50% | | | |
| Saunders | Unknown | 4 | 0 | 4 | 100% | - | - | - | - | | | |
| | Am. Indian | 1 | 0 | 1 | 100% | - | - | - | - | | | |
| Seward | Hispanic | 1 | 0 | 1 | 100% | - | - | - | - | | | |
| | White | 27 | 1 | 26 | 96% | 1 | 1 | 0 | 0% | | | |

| | Juvenile Access to Counsel by County and Race/Ethnicity | | | | | | | | | | | |
|-------------------------------------------|---------------------------------------------------------|-------------------------------------|-------------------------|-------------------|-------------------|--------------------------------------------------------------------|---|---|------|--|--|--|
| Juvenile Court Cases Criminal Court Cases | | | | | | | | | | | | |
| County | Race/ Ethnicity | Total Juvenile Court Cases | # Without Counsel | # With Counsel | % With Counsel | Total Criminal Court Cases Total # # With Counsel Counsel Counsel | | | | | | |
| Seward | Unknown | - | - | - | - | 1 | 0 | 1 | 100% | | | |
| | Hispanic | 5 | 2 | 3 | 60% | - | - | - | - | | | |
| York | White | 15 | 7 | 8 | 53% | - | - | - | - | | | |
| Unknown 13 5 8 62% 1 1 0 09 | | | | | | | | | | | | |
| District Total 324 130 194 60% 11 9 2 | | | | | | | | 2 | 18% | | | |

Part (a) Juvenile Petitions and Adjudications

Nebraska Revised Statute 24-1007 (a) Juveniles prosecuted in juvenile court under subdivision (1), (2), (3)(b), or (4) of section 43-247, including the total number of filings and adjudications.

The Juvenile Petitions and Adjudications tables report the number of new juvenile cases and corresponding percent of adjudications by case type and demographic group for cases filed in 2021. The data consists of both county court and separate juvenile court cases. Only the most serious offense is counted for cases with multiple charges, pleas or findings. Cases are counted in the Admit column if at least one charge was admitted to in court. Supplemental petitions are not included in this data set. Cases filed in 2021 may not have reached the adjudication stage of proceedings. Juvenile cases where the age is unknown, if any, are included in the report.

| | Juvenile Petitions and Adjudication by Case Type District | | | | | | | | | | |
|--------------------|-----------------------------------------------------------|---------|------------------|-----------------------|---------|------------------|-----------------------|---------|------------------|-----------------------|--|
| | | St | atus Offe | nse | М | lisdemea | nor | Felony | | | |
| Demo- graphic | Cohort | Filings | Adjudi- cated | % Adjudi- cated | Filings | Adjudi- cated | % Adjudi- cated | Filings | Adjudi- cated | % Adjudi- cated | |
| | 14-15 | 17 | 14 | 82% | 36 | 20 | 56% | 9 | 7 | 78% | |
| Age Group | 16 | 7 | 6 | 86% | 31 | 20 | 65% | 13 | 13 | 100% | |
| 0.004 | 17 | 10 | 6 | 60% | 48 | 35 | 73% | 17 | 10 | 59% | |
| | Female | 12 | 11 | 92% | 28 | 18 | 64% | 6 | 4 | 67% | |
| Sex | Male | 20 | 15 | 75% | 86 | 57 | 66% | 32 | 26 | 81% | |
| | Unknown | 2 | 0 | 0% | 1 | 0 | 0% | 1 | 0 | 0% | |
| | Am. Indian | 0 | 0 | 0% | 4 | 3 | 75% | 2 | 2 | 100% | |
| | Asian/P.I. | 0 | 0 | 0% | 1 | 0 | 0% | 1 | 1 | 100% | |
| | Black | 1 | 1 | 100% | 3 | 1 | 33% | 1 | 1 | 100% | |
| Race/ Ethnicity | Hispanic | 3 | 3 | 100% | 11 | 8 | 73% | 7 | 5 | 71% | |
| Lamilerty | White | 9 | 6 | 67% | 54 | 40 | 74% | 13 | 10 | 77% | |
| | Other | 0 | 0 | 0% | 2 | 1 | 50% | 1 | 0 | 0% | |
| | Unknown | 21 | 16 | 76% | 40 | 22 | 55% | 14 | 11 | 79% | |
| District Tot | tal | 34 | 26 | 76% | 115 | 75 | 65% | 39 | 30 | 77% | |

| Juvenile Cases and Adjudication by Case Type, County and Age Group | | | | | | | | | | | |
|-----------------------------------------------------------------------|--------------|---------|------------------|-----------------------|---------|------------------|-----------------------|---------|------------------|-----------------------|--|
| | | St | atus Offe | nse | N | 1 is demear | nor | Felony | | | |
| County | Age Group | Filings | Adjudi- cated | % Adjudi- cated | Filings | Adjudi- cated | % Adjudi- cated | Filings | Adjudi- cated | % Adjudi- cated | |
| Design | 14-15 | 0 | 0 | 0% | 1 | 0 | 0% | 0 | 0 | 0% | |
| Burt | 16 | 0 | 0 | 0% | 1 | 0 | 0% | 0 | 0 | 0% | |
| Cedar | 17 | 0 | 0 | 0% | 4 | 0 | 0% | 0 | 0 | 0% | |
| | 14-15 | 2 | 2 | 100% | 5 | 4 | 80% | 2 | 2 | 100% | |
| Dakota | 16 | 0 | 0 | 0% | 4 | 3 | 75% | 2 | 2 | 100% | |
| | 17 | 0 | 0 | 0% | 7 | 5 | 71% | 2 | 1 | 50% | |
| Dixon | 17 | 0 | 0 | 0% | 1 | 1 | 100% | 0 | 0 | 0% | |
| | 14-15 | 11 | 11 | 100% | 18 | 9 | 50% | 6 | 4 | 67% | |
| Dodge | 16 | 5 | 5 | 100% | 14 | 11 | 79% | 11 | 11 | 100% | |
| | 17 | 9 | 6 | 67% | 27 | 22 | 81% | 15 | 9 | 60% | |
| | 14-15 | 0 | 0 | 0% | 0 | 0 | 0% | 1 | 1 | 100% | |
| Thurston | 17 | 0 | 0 | 0% | 1 | 0 | 0% | 0 | 0 | 0% | |
| | 14-15 | 4 | 1 | 25% | 12 | 7 | 58% | 0 | 0 | 0% | |
| Washington | 16 | 2 | 1 | 50% | 12 | 6 | 50% | 0 | 0 | 0% | |
| | 17 | 1 | 0 | 0% | 8 | 7 | 88% | 0 | 0 | 0% | |
| District Total | | 34 | 26 | 76% | 115 | 75 | 65% | 39 | 30 | 77% | |

| | Juvenile Cases and Adjudication by Case Type, County and Sex | | | | | | | | | | | |
|----------------|-----------------------------------------------------------------|---------|------------------|-----------------------|---------|------------------|-----------------------|---------|------------------|-----------------------|--|--|
| | | St | tatus Offe | nse | N | /lisdemear | nor | Felony | | | | |
| County | Sex | Filings | Adjudi- cated | % Adjudi- cated | Filings | Adjudi- cated | % Adjudi- cated | Filings | Adjudi- cated | % Adjudi- cated | | |
| Dough | Female | 0 | 0 | 0% | 1 | 0 | 0% | 0 | 0 | 0% | | |
| Burt | Male | 0 | 0 | 0% | 1 | 0 | 0% | 0 | 0 | 0% | | |
| Cedar | Male | 0 | 0 | 0% | 4 | 0 | 0% | 0 | 0 | 0% | | |
| | Female | 0 | 0 | 0% | 2 | 2 | 100% | 2 | 2 | 100% | | |
| Dakota | Male | 2 | 2 | 100% | 13 | 10 | 77% | 3 | 3 | 100% | | |
| | Unknown | 0 | 0 | 0% | 1 | 0 | 0% | 1 | 0 | 0% | | |
| Dixon | Male | 0 | 0 | 0% | 1 | 1 | 100% | 0 | 0 | 0% | | |
| Dadas | Female | 10 | 10 | 100% | 10 | 7 | 70% | 4 | 2 | 50% | | |
| Dodge | Male | 15 | 12 | 80% | 49 | 35 | 71% | 28 | 22 | 79% | | |
| Thurston | Male | 0 | 0 | 0% | 1 | 0 | 0% | 1 | 1 | 100% | | |
| | Female | 2 | 1 | 50% | 15 | 9 | 60% | 0 | 0 | 0% | | |
| Washington | Male | 3 | 1 | 33% | 17 | 11 | 65% | 0 | 0 | 0% | | |
| Unknown | | 2 | 0 | 0% | 0 | 0 | 0% | 0 | 0 | 0% | | |
| District Total | | 34 | 26 | 76% | 115 | 75 | 65% | 39 | 30 | 77% | | |

| | Ju | venile | Cases a Count | nd Adju y and R | | | ase Typ | e, | | |
|----------------|------------|---------|------------------|-----------------------|---------|------------------|-----------------------|---------|------------------|-----------------------|
| | | St | tatus Offei | nse | N | ⁄lisdemear | nor | | Felony | |
| County | Race | Filings | Adjudi- cated | % Adjudi- cated | Filings | Adjudi- cated | % Adjudi- cated | Filings | Adjudi- cated | % Adjudi- cated |
| Burt | White | 0 | 0 | 0% | 2 | 0 | 0% | 0 | 0 | 0% |
| | Asian/P.I. | 0 | 0 | 0% | 1 | 0 | 0% | 0 | 0 | 0% |
| Cedar | White | 0 | 0 | 0% | 2 | 0 | 0% | 0 | 0 | 0% |
| | Other | 0 | 0 | 0% | 1 | 0 | 0% | 0 | 0 | 0% |
| | Am. Indian | 0 | 0 | 0% | 3 | 3 | 100% | 2 | 2 | 100% |
| | Asian/P.I. | 0 | 0 | 0% | 0 | 0 | 0% | 1 | 1 | 100% |
| Dakata | Hispanic | 1 | 1 | 100% | 4 | 3 | 75% | 2 | 2 | 100% |
| Dakota | White | 1 | 1 | 100% | 7 | 5 | 71% | 0 | 0 | 0% |
| | Other | 0 | 0 | 0% | 0 | 0 | 0% | 1 | 0 | 0% |
| | Unknown | 0 | 0 | 0% | 2 | 1 | 50% | 0 | 0 | 0% |
| Dixon | White | 0 | 0 | 0% | 1 | 1 | 100% | 0 | 0 | 0% |
| | Black | 1 | 1 | 100% | 0 | 0 | 0% | 1 | 1 | 100% |
| | Hispanic | 1 | 1 | 100% | 7 | 5 | 71% | 5 | 3 | 60% |
| Dodge | White | 6 | 4 | 67% | 22 | 18 | 82% | 13 | 10 | 77% |
| | Other | 0 | 0 | 0% | 1 | 1 | 100% | 0 | 0 | 0% |
| | Unknown | 17 | 16 | 94% | 29 | 18 | 62% | 13 | 10 | 77% |
| Thurston | Am. Indian | 0 | 0 | 0% | 1 | 0 | 0% | 0 | 0 | 0% |
| IIIuistoii | Unknown | 0 | 0 | 0% | 0 | 0 | 0% | 1 | 1 | 100% |
| | Black | 0 | 0 | 0% | 3 | 1 | 33% | 0 | 0 | 0% |
| Washington | Hispanic | 1 | 1 | 100% | 0 | 0 | 0% | 0 | 0 | 0% |
| vvasiiiigtoii | White | 2 | 1 | 50% | 20 | 16 | 80% | 0 | 0 | 0% |
| | Unknown | | 0 | 0% | 9 | 3 | 33% | 0 | 0 | 0% |
| District Total | | 34 | 26 | 76% | 115 | 75 | 65% | 39 | 30 | 77% |

Part (b) Juveniles Prosecuted in Adult Criminal Court - Case Type

Nebraska Revised Statute 24-1007 (b) Juveniles prosecuted in adult criminal court for felonies, misdemeanors, and traffic offenses. The information shall include juveniles sentenced to terms in adult jails and prisons and juveniles placed on adult probation.

Juveniles Prosecuted in Adult Criminal Court tables consist of criminal and traffic cases in county court and criminal cases in district court that reached the point of sentencing in 2021. Cases with multiple charges are counted once per case and reported as the most severe offense. Cases for juveniles ages 13 and below must be filed and stay in juvenile court; however, judges have the authority to allow these cases in criminal court. Therefore, only juveniles ages 14 through 17 at the time of the offense appear in adult criminal court data.

| Juv | Juveniles Prosecuted in Adult Criminal Court by Case Type District | | | | | | | | | | | |
|----------------|--------------------------------------------------------------------------|----------------|---------------|----------------|-----------------------------------------------|----------------|-----------------------------------------------|--|--|--|--|--|
| | | All C | Cases | Tra | affic | Misde | meanor | | | | | |
| Demographic | Cohort | Total Cases | % of Total | Total Cases | % of Total for Case Type Group | Total Cases | % of Total for Case Type Group | | | | | |
| Age Group | 16 | 3 | 25% | 0 | - | 3 | 30% | | | | | |
| | 17 | 9 | 75% | 2 | 100% | 7 | 70% | | | | | |
| Race/Ethnicity | Am. Indian | 1 | 9% | 0 | - | 1 | 11% | | | | | |
| | Asian/P.I. | 1 | 9% | 0 | - | 1 | 11% | | | | | |
| | Black | 3 | 27% | 0 | - | 3 | 33% | | | | | |
| | Hispanic | 1 | 9% | 0 | - | 1 | 11% | | | | | |
| | White | 5 | 45% | 2 | 100% | 3 | 33% | | | | | |
| | Unknown | 1 | - | 0 | - | 1 | - | | | | | |
| Sex | Female | 3 | 25% | 2 | 100% | 1 | 10% | | | | | |
| | Male | 9 | 75% | 0 | - | 9 | 90% | | | | | |
| District Total | | 12 | 100% | 2 | 17% | 10 | 83% | | | | | |

| Juveniles Prosecuted in Adult Criminal Court by Case Type, County and Age Group | | | | | | | | | | | |
|---------------------------------------------------------------------------------------|------------|----|---|----|---|--|--|--|--|--|--|
| County Age Cases Traffic Misdemeanor Felony | | | | | | | | | | | |
| Group # # # # | | | | | | | | | | | |
| Dalvata | 16 2 0 2 0 | | | | | | | | | | |
| Dakota | 17 | 6 | 2 | 4 | 0 | | | | | | |
| Thurston | 17 | 1 | 0 | 1 | 0 | | | | | | |
| W/ashiwataw | 16 | 1 | 0 | 1 | 0 | | | | | | |
| Washington 17 2 0 2 0 | | | | | | | | | | | |
| District Total | | 12 | 2 | 10 | 0 | | | | | | |

| Juveniles Prosecuted in Adult Criminal Court by Case Type, County and Sex | | | | | | | | | | |
|---------------------------------------------------------------------------------|--------|----|---|----|---|--|--|--|--|--|
| County Sex All Cases Traffic Misdemeanor Felony | | | | | | | | | | |
| # # # # | | | | | | | | | | |
| Dalvata | Female | 3 | 2 | 1 | 0 | | | | | |
| Dakota | Male | 5 | 0 | 5 | 0 | | | | | |
| Thurston | Male | 1 | 0 | 1 | 0 | | | | | |
| Washington Male 3 0 3 0 | | | | | | | | | | |
| District Total | | 12 | 2 | 10 | 0 | | | | | |

| Juveniles Prosecuted in Adult Criminal Court by Case Type, County and Race/Ethnicity | | | | | | | | | | |
|--------------------------------------------------------------------------------------------|------------|----|---|----|--|--|--|--|--|--|
| County Race All Cases Traffic Misdemeanor | | | | | | | | | | |
| | | # | # | # | | | | | | |
| | Am. Indian | 1 | 0 | 1 | | | | | | |
| | Black | 2 | 0 | 2 | | | | | | |
| Dakota | Hispanic | 1 | 0 | 1 | | | | | | |
| | White | 3 | 2 | 1 | | | | | | |
| | Unknown | 1 | 0 | 1 | | | | | | |
| Thurston | Black | 1 | 0 | 1 | | | | | | |
| \\/ashinat | Asian/P.I. | 1 | 0 | 1 | | | | | | |
| Washington | White | 2 | 0 | 2 | | | | | | |
| District Total | | 12 | 2 | 10 | | | | | | |

Part (b) Juveniles Prosecuted in Adult Criminal Court - Sentence

Nebraska Revised Statute 24-1007 (b) Juveniles prosecuted in adult criminal court for felonies, misdemeanors, and traffic offenses. The information shall include juveniles sentenced to terms in adult jails and prisons and juveniles placed on adult probation.

Juveniles Prosecuted in Adult Criminal Court tables include criminal and traffic cases in county court and criminal cases in district court that reached the point of sentencing in 2021. All sentencing types are included where multiple sentencing types occur within a case (ex. probation/jail). Youth who are sentenced to probation in Adult Court are supervised by Adult Probation. Average age at judgment is the mean calculated for each cohort at the time of their judgment date.

| | Juveniles Prosecuted in Adult Criminal Court by Sentencing District | | | | | | | | | | | |
|-----------------|---------------------------------------------------------------------|--------------------|---------------|--------------------------------|--------------------|----------------|--------------------------------|--------------------|----------------|--------------------------------|--------------------|----------------|
| | | Total C | ases | Probation | | | Jail | | | Prison | | |
| Demographic | Cohort | Number of Cases | % of Total | Average Age at Judgement | Number of Cases | % of Cohort | Average Age at Judgement | Number of Cases | % of Cohort | Average Age at Judgement | Number of Cases | % of Cohort |
| Ago Croup | 16 | 3 | 25% | 18 | 2 | 67% | 18 | 1 | 33% | 18 | 0 | 0% |
| Age Group | 17 | 9 | 75% | 18 | 8 | 89% | 18 | 1 | 11% | 18 | 0 | 0% |
| Sex | Female | 3 | 25% | 19 | 2 | 67% | 19 | 1 | 33% | 19 | 0 | 0% |
| sex | Male | 9 | 75% | 18 | 8 | 67% | 18 | 1 | 33% | 18 | 0 | 0% |
| | Am. Indian | 1 | 9% | 21 | 0 | 67% | 21 | 1 | 33% | 21 | 0 | 0% |
| | Asian/P.I. | 1 | 9% | 16 | 1 | 67% | 16 | 0 | 33% | 16 | 0 | 0% |
| Dago /Ethnicity | Hispanic | 1 | 9% | 17 | 1 | 67% | 17 | 0 | 33% | 17 | 0 | 0% |
| Race/Ethnicity | White | 5 | 45% | 18 | 5 | 89% | 18 | 0 | 11% | 18 | 0 | 0% |
| | Black | 3 | 27% | 18 | 2 | 89% | 18 | 1 | 11% | 18 | 0 | 0% |
| | Unknown | 1 | 0% | 18 | 1 | 89% | 18 | 0 | 11% | 18 | 0 | 0% |
| District Total | | 12 | 100% | 18 | 10 | 67% | 18 | 2 | 33% | 18 | 0 | 0% |

Juveniles Prosecuted in Adult Criminal Court by Sentence, County and Age Group Total Probation Jail Prison Cases Age County Average Average Average Group Number Number Number Number Age at Age at Age at of Cases of Cases of Cases of Cases Judgement Judgement Judgement 18 16 2 18 18 1 1 0 Dakota 17 6 18 6 18 0 18 0 Thurston 17 1 18 0 18 1 18 0 16 1 16 1 16 0 16 0 Washington 17 2 17 2 17 0 17 0 2 District Total 12 18 10 18 18 0

| | Juveniles Prosecuted in Adult Criminal Court by Sentence, County and Sex | | | | | | | | | |
|----------------|-----------------------------------------------------------------------------|----------------------|--------------------------------|--------------------|--------------------------------|--------------------|--------------------------------|--------------------|--|--|
| | | Total Cases | Proba | tion | Jai | l | Prisc | on | | |
| County | Sex | Number of Cases | Average Age at Judgement | Number of Cases | Average Age at Judgement | Number of Cases | Average Age at Judgement | Number of Cases | | |
| Dakota | Female | 3 | 19 | 2 | 19 | 1 | 19 | 0 | | |
| Dakota | Male | 5 | 18 | 5 | 18 | 0 | 18 | 0 | | |
| Thurston | Male | 1 | 18 | 0 | 18 | 1 | 18 | 0 | | |
| Washington | Male | ile 3 17 3 17 0 17 0 | | | | | | 0 | | |
| District Total | | 12 | 18 | 10 | 18 | 2 | 18 | 0 | | |

| | Juveniles Prosecuted in Adult Criminal Court by Sentence, County and Race/Ethnicity | | | | | | | | | |
|----------------|----------------------------------------------------------------------------------------|--------------------|--------------------------------|--------------------|--------------------------------|--------------------|--------------------------------|--------------------|--|--|
| | | Total Cases | Probation | | Jai | l | Prison | | | |
| County Race | | Number of Cases | Average Age at Judgement | Number of Cases | Average Age at Judgement | Number of Cases | Average Age at Judgement | Number of Cases | | |
| | Am. Indian | 1 | 21 | 0 | 21 | 1 | 21 | 0 | | |
| | Black | 2 | | 0 | | | | | | |
| Dakota | Hispanic | 1 | 17 | 1 | 17 | 0 | 17 | 0 | | |
| | White | 3 | 18 | 3 | 18 | 0 | 18 | 0 | | |
| | Unknown | 1 | 18 | 1 | 18 | 0 | 18 | 0 | | |
| Thurston | Black | 1 | 18 | 0 | 18 | 1 | 18 | 0 | | |
| Mashinston | Asian/P.I. | 1 | 16 | 1 | 16 | 0 | 16 | 0 | | |
| Washington | White | 2 | 17 | 2 | 17 | 0 | 17 | 0 | | |
| District Total | | 12 | 18 | 10 | 18 | 2 | 18 | 0 | | |

Part (c) Motions to Transfer Cases and Cases Transferred

Nebraska Revised Statute 24-1007 (c) The number of motions to transfer and the number of cases transferred to adult court from juvenile court and from adult criminal court to juvenile court.

The data represents motions to transfer filed in 2021 and transfers between court types which occurred in 2021. Therefore, the exact same subset of cases may not be represented in both columns. There can be multiple motions to transfer within a single case which, if filed in the same calendar year, would all be included in the counts below. Some cases may have a motion to transfer, but no transfer actually occurs.

| | Motions to Transfer Courts and Transfers District | | | | | | | | | | |
|----------------|---------------------------------------------------|---------------------------------------------|---------------|------------------------------|---------------|---------------------------------------------|---------------|---------------------------|---------------|--|--|
| | | Juvenile Court to Adult Court | | | | Adu | lt Court | to Juvenile Cour | t | | |
| Demographic | Cohort | Motion to Transfer Juv to Adult | % of Total | Transfers Juv to Adult | % of Total | Motion to Transfer Adult to Juv | % of Total | Transfers Adult to Juv | % of Total | | |
| | 14-15 | 0 | - | 0 | - | 0 | - | 1 | 33% | | |
| Age Group | 16 | 0 | - | 0 | - | 1 | 100% | 1 | 33% | | |
| | 17 | 2 | 100% | 0 | - | 0 | - | 1 | 33% | | |
| | Hispanic | 1 | 100% | 0 | - | 1 | 100% | 2 | 67% | | |
| Race/Ethnicity | White | 0 | - | 0 | - | 0 | - | 1 | 33% | | |
| | Unknown | 1 | - | 0 | - | 0 | - | 0 | - | | |
| C | Female | 0 | - | 0 | - | 0 | - | 1 | 33% | | |
| Sex | Male | 2 | 100% | 0 | - | 1 | 100% | 2 | 67% | | |
| District Total | | 2 | - | 0 | - | 1 | - | 3 | - | | |

| | Motions to Transfer Courts and Transfers, County and Age Group | | | | | | | | | |
|------------|-------------------------------------------------------------------|--------------------------|------------------------|--------------------------|---------------------------|--|--|--|--|--|
| | | | e Court to It Court | Adult Co | ourt to Juvenile Court | | | | | |
| County | Age Group | Motion to Transfer | Cases Transfered | Motion to Transfer | Cases Transfered | | | | | |
| Dalcata | 16 | 0 | 0 | 1 | 1 | | | | | |
| Dakota | 17 | 1 | 0 | 0 | 0 | | | | | |
| Dadas | 14-15 | 0 | 0 | 0 | 1 | | | | | |
| Dodge | 17 | 1 | 0 | 0 | 1 | | | | | |
| District 7 | Total | 2 | 0 | 1 | 3 | | | | | |

| | Motions to Transfer Courts and Transfers, County and Sex | | | | | | | | | |
|------------|-----------------------------------------------------------|--------------------------|------------------------|--------------------------|---------------------------|--|--|--|--|--|
| | | | e Court to It Court | Adult Co | ourt to Juvenile Court | | | | | |
| County | Sex | Motion to Transfer | Cases Transfered | Motion to Transfer | Cases Transfered | | | | | |
| Dakota | Male | 1 | 0 | 1 | 1 | | | | | |
| Dodgo | Female | 0 | 0 | 0 | 1 | | | | | |
| Dodge | Male | 1 | 0 | 0 | 1 | | | | | |
| District 7 | Total | 2 | 0 | 1 | 3 | | | | | |

| | Motions to Transfer Courts and Transfers, County and Race/Ethnicity | | | | | | | | | |
|------------|---------------------------------------------------------------------|--------------------------|------------------------|----------------------------------|---------------------|--|--|--|--|--|
| | | 1 | e Court to It Court | Adult Court to Juvenile Court | | | | | | |
| County | Race/ Ethnicity | Motion to Transfer | Cases Transfered | Motion to Transfer | Cases Transfered | | | | | |
| Dakota | Hispanic | 1 | 0 | 1 | 1 | | | | | |
| | Hispanic | 0 | 0 | 0 | 1 | | | | | |
| Dodge | White | 0 | 0 | 0 | 1 | | | | | |
| | Unknown | 1 | 0 | 0 | 0 | | | | | |
| District 7 | Total | 2 | 0 | 1 | 3 | | | | | |

Part (d) Juvenile Probation Activity

Nebraska Revised Statute 24-1007 (d) Juveniles placed on juvenile probation, the number of juveniles on probation in out-of-home care, the number of juveniles completing probation, the number of motions to revoke probation and probation revocations, and the average length of time on probation.

The Juvenile Probation Activity - Youth data is provided from the Administrative Office of Probation's case management system, Nebraska Probation Application for Community Safety (NPACS). The table reports the number and percent of youth with various activity during the year. Youth are counted once in each category, regardless of the number of out-of-home placements, motions to revoke, or cases they may have in the year. Age groups are calculated specific to the activity as footnoted.

| | Juvenile F | Probation Distric | | tivity | | | | | |
|----------------|-----------------------------------|----------------------|---------------|----------------------|---------------|----------------------|---------------|-------------------------|---------------|
| Demographic | Cohort | Place Proba | | Out- hor Place | ne | Probation Revoked | | Satisfactory Release | |
| | | # of Youth | % of Total | # of Youth | % of Total | # of Youth | % of Total | | % of Total |
| | 11-13 | 32 | 11% | 8 | 6% | 2 | 50% | 36 | 11% |
| | 14-15 | 78 | 28% | 44 | 33% | 0 | 0% | 88 | 27% |
| Age Group | 16 | 66 | 24% | 28 | 21% | 2 | 50% | 90 | 28% |
| | 17 | 66 | 24% | 46 | 35% | 0 | 0% | 78 | 24% |
| | 18 | 38 | 14% | 6 | 5% | 0 | 0% | 30 | 9% |
| 6 | Female | 80 | 29% | 32 | 24% | 4 | 100% | 92 | 29% |
| Sex | Male | 200 | 71% | 100 | 76% | 0 | 0% | 230 | 71% |
| | American Indian Or Alaskan Native | 0 | 0% | 0 | 0% | 2 | 50% | 0 | 0% |
| | Black | 18 | 6% | 8 | 6% | 0 | 0% | 14 | 4% |
| D | Indian | 12 | 4% | 18 | 14% | 0 | 0% | 10 | 3% |
| Race | Other | 22 | 8% | 16 | 12% | 0 | 0% | 22 | 7% |
| | Pacific Islander | 4 | 1% | 0 | 0% | 0 | 0% | 6 | 2% |
| | White | 224 | 80% | 90 | 68% | 2 | 50% | 270 | 84% |
| Falouinia. | Hispanic | 58 | 21% | 26 | 20% | 0 | 0% | 74 | 23% |
| Ethnicity | Not Hispanic | 222 | 79% | 106 | 80% | 4 | 100% | 248 | 77% |
| District Total | | 280 | 100% | 132 | 100% | 4 | 100% | 322 | 100% |

^{1.} Age at which the probation term began. 2. Age at the first admission to out-of-home placement. 3. Age as of the file date for motion to revoke. 4. Age as of the disposition date for motion to revoke. 5. Age as of the disposition date for discharge from probation.

| | | Juve | | robatic District | | ivity | | | |
|------------|-------|----------------|---------------|-----------------------|---------------|---------------|---------------|-----------------|---------------|
| County | Age | Place Proba | | Out- hor Placer | ne | Proba Revo | | Satisfa Rele | - 1 |
| | Group | # of Youth | % of Total | # of Youth | % of Total | # of Youth | % of Total | | % of Total |
| | 11-13 | 0 | 0% | 0 | 0% | 0 | 0% | 4 | 1% |
| Burt | 16 | 0 | 0% | 0 | 0% | 0 | 0% | 12 | 4% |
| burt | 17 | 4 | 1% | 4 | 3% | 0 | 0% | 8 | 2% |
| | 18 | 2 | 1% | 0 | 0% | 0 | 0% | 2 | 1% |
| | 11-13 | 6 | 2% | 0 | 0% | 2 | 50% | 0 | 0% |
| | 14-15 | 2 | 1% | 0 | 0% | 0 | 0% | 2 | 1% |
| Cedar | 16 | 2 | 1% | 0 | 0% | 0 | 0% | 0 | 0% |
| | 17 | 0 | 0% | 2 | 2% | 0 | 0% | 2 | 1% |
| | 18 | 4 | 1% | 0 | 0% | 0 | 0% | 4 | 1% |
| | 11-13 | 8 | 3% | 2 | 2% | 0 | 0% | 8 | 2% |
| | 14-15 | 12 | 4% | 8 | 6% | 0 | 0% | 14 | 4% |
| Dakota | 16 | 12 | 4% | 10 | 8% | 2 | 50% | 20 | 6% |
| | 17 | 4 | 1% | 12 | 9% | 0 | 0% | 8 | 2% |
| | 18 | 14 | 5% | 0 | 0% | 0 | 0% | 4 | 1% |
| | 11-13 | 0 | 0% | 0 | 0% | 0 | 0% | 2 | 1% |
| Dixon | 16 | 0 | 0% | 0 | 0% | 0 | 0% | 2 | 1% |
| | 17 | 0 | 0% | 0 | 0% | 0 | 0% | 2 | 1% |
| | 11-13 | 16 | 6% | 6 | 5% | 0 | 0% | 20 | 6% |
| | 14-15 | 48 | 17% | 32 | 24% | 0 | 0% | 58 | 18% |
| Dodge | 16 | 38 | 14% | 16 | 12% | 0 | 0% | 38 | 12% |
| | 17 | 46 | 16% | 22 | 17% | 0 | 0% | 46 | 14% |
| | 18 | 16 | 6% | 6 | 5% | 0 | 0% | 16 | 5% |
| Thurston | 14-15 | 2 | 1% | 0 | 0% | 0 | 0% | 4 | 1% |
| Thurston | 17 | 0 | 0% | 0 | 0% | 0 | 0% | 2 | 1% |
| | 11-13 | 2 | 1% | 0 | 0% | 0 | 0% | 2 | 1% |
| | 14-15 | 14 | 5% | 4 | 3% | 0 | 0% | 10 | 3% |
| Washington | 16 | 14 | 5% | 2 | 2% | 0 | 0% | 18 | 6% |
| | 17 | 12 | 4% | 6 | 5% | 0 | 0% | 10 | 3% |
| | 18 | 2 | 1% | 0 | 0% | 0 | 0% | 4 | 1% |

| | Juvenile Probation Activity District | | | | | | | | | | |
|----------------|--------------------------------------|---------------------------------|---------------|----------------------|---------------|----------------------|---------------|-----------------------|---------------|--|--|
| County | Age | Place Proba | | Out- hor Place | me | Probation Revoked | | Satisfacto Release | | | |
| | Group | # of Youth | % of Total | # of Youth | % of Total | # of Youth | % of Total | # of Youth | % of Total | | |
| District Total | | 280 100% 132 100% 4 100% 322 10 | | | | | 100% | | | | |

| | Juvenile Probation Activity District | | | | | | | | | | |
|----------------|--------------------------------------|---------------------|---------------|----------------------|---------------|---------------|---------------|-----------------|---------------|--|--|
| County | Sex | Placed on Probation | | Out- hor Place | ne | Proba Revo | | Satisfa Rele | - 1 | | |
| | | # of Youth | % of Total | # of Youth | % of Total | # of Youth | % of Total | # of Youth | % of Total | | |
| Burt | Female | 0 | 0% | 0 | 0% | 0 | 0% | 8 | 2% | | |
| burt | Male | 6 | 2% | 4 | 3% | 0 | 0% | 18 | 6% | | |
| Cedar | Female | 2 | 1% | 0 | 0% | 2 | 50% | 0 | 0% | | |
| Cedar | Male | 12 | 4% | 2 | 2% | 0 | 0% | œ | 2% | | |
| Dakota | Female | 12 | 4% | 10 | 8% | 2 | 50% | 8 | 2% | | |
| Dakota | Male | 38 | 14% | 22 | 17% | 0 | 0% | 46 | 14% | | |
| Dixon | Male | 0 | 0% | 0 | 0% | 0 | 0% | 6 | 2% | | |
| Dadas | Female | 44 | 16% | 20 | 15% | 0 | 0% | 58 | 18% | | |
| Dodge | Male | 120 | 43% | 62 | 47% | 0 | 0% | 120 | 37% | | |
| Thurston | Male | 2 | 1% | 0 | 0% | 0 | 0% | 6 | 2% | | |
| \\/achinet | Female | 22 | 8% | 2 | 2% | 0 | 0% | 18 | 6% | | |
| Washington | Male | 22 | 8% | 10 | 8% | 0 | 0% | 26 | 8% | | |
| District Total | | 280 | 100% | 132 | 100% | 4 | 100% | 322 | 100% | | |

| | Juvenile | Probat Distri | | tivity | | | | | |
|----------------|-----------------------------------|------------------|---------------|----------------------|---------------|----------------------|---------------|-------------------------|---------------|
| County | Race | Place Proba | | Out- hor Place | me | Probation Revoked | | Satisfactory Release | |
| | | # of Youth | % of Total | # of Youth | % of Total | # of Youth | % of Total | # of Youth | % of Total |
| | Indian | 0 | 0% | 0 | 0% | 0 | 0% | 2 | 1% |
| Burt | White | 4 | 1% | 2 | 2% | 0 | 0% | 24 | 7% |
| | Other | 2 | 1% | 2 | 2% | 0 | 0% | 0 | 0% |
| Cedar | White | 14 | 5% | 2 | 2% | 2 | 50% | 8 | 2% |
| | American Indian Or Alaskan Native | 0 | 0% | 0 | 0% | 2 | 50% | 0 | 0% |
| | Black | 8 | 3% | 0 | 0% | 0 | 0% | 4 | 1% |
| Dakota | Indian | 10 | 4% | 18 | 14% | 0 | 0% | 6 | 2% |
| Dakota | Other | 4 | 1% | 4 | 3% | 0 | 0% | 4 | 1% |
| | Pacific Islander | 4 | 1% | 0 | 0% | 0 | 0% | 6 | 2% |
| | White | 24 | 9% | 10 | 8% | 0 | 0% | 34 | 11% |
| Dixon | White | 0 | 0% | 0 | 0% | 0 | 0% | 6 | 2% |
| | Black | 6 | 2% | 8 | 6% | 0 | 0% | 8 | 2% |
| Dodgo | Indian | 2 | 1% | 0 | 0% | 0 | 0% | 2 | 1% |
| Dodge | Other | 14 | 5% | 10 | 8% | 0 | 0% | 18 | 6% |
| | White | 142 | 51% | 64 | 48% | 0 | 0% | 150 | 47% |
| Thurston | White | 0 | 0% | 0 | 0% | 0 | 0% | 6 | 2% |
| Thurston | Other | 2 | 1% | 0 | 0% | 0 | 0% | 0 | 0% |
| \\/achington | Black | | 1% | 0 | 0% | 0 | 0% | 2 | 1% |
| Washington | White | 40 | 14% | 12 | 9% | 0 | 0% | 42 | 13% |
| District Total | | 280 | 100% | 132 | 100% | 4 | 100% | 322 | 100% |

| | | Juveni | | bation . strict | Activit | у | | | |
|----------------|--------------|------------------------|---------------|---------------------|---------------|---------------|---------------|-----------------|---------------|
| County | Ethnicity | Placed on Probation | | Out hor Place | ne | Proba Revo | | Satisfa Rele | - 1 |
| | | # of Youth | % of Total | # of Youth | % of Total | # of Youth | % of Total | # of Youth | % of Total |
| Burt | Not Hispanic | 6 | 2% | 4 | 3% | 0 | 0% | 26 | 8% |
| Cedar | Not Hispanic | 14 | 5% | 2 | 2% | 2 | 50% | 8 | 2% |
| Dakota | Hispanic | 18 | 6% | 6 | 5% | 0 | 0% | 14 | 4% |
| Dakota | Not Hispanic | 32 | 11% | 26 | 20% | 2 | 50% | 40 | 12% |
| Dixon | Hispanic | 0 | 0% | 0 | 0% | 0 | 0% | 2 | 1% |
| DIXON | Not Hispanic | 0 | 0% | 0 | 0% | 0 | 0% | 4 | 1% |
| Dadas | Hispanic | 36 | 13% | 20 | 15% | 0 | 0% | 56 | 17% |
| Dodge | Not Hispanic | 128 | 46% | 62 | 47% | 0 | 0% | 122 | 38% |
| Thursday | Hispanic | 2 | 1% | 0 | 0% | 0 | 0% | 0 | 0% |
| Thurston | Not Hispanic | 0 | 0% | 0 | 0% | 0 | 0% | 6 | 2% |
| \\/achinet | Hispanic | 2 | 1% | 0 | 0% | 0 | 0% | 2 | 1% |
| Washington | Not Hispanic | 42 | 15% | 12 | 9% | 0 | 0% | 42 | 13% |
| District Total | | 280 | 100% | 132 | 100% | 4 | 100% | 322 | 100% |

Part (d) Juvenile Probation - Youth Risk Level and Length of Probation

Nebraska Revised Statute 24-1007 (d) Juveniles placed on juvenile probation, the number of juveniles on probation in out-of-home care, the number of juveniles completing probation, the number of motions to revoke probation and probation revocations, and the average length of time on probation.

Youth Level of Service/Case Management Inventory (YLS/CMI) is an assessment tool used to systematically measure risk for recidivism and appropriate supervision intensity for youth on probation. The following table shows the classification results of youth that entered into Probation in 2021, and another set of youth that discharged from Probation in 2021. Youth that are assessed at low or moderate low risk are matched to JCBR supervision and those assessed at high or moderate high risk are matched to JCBI supervision intensity

| | | Yout | h Risk | Levels and Le Distric | | of Probatio | on | | |
|------------------|--------------|----------------------------------|---------------|--------------------------|--------------|------------------------------------|--------------------|----------------|-------------------------------|
| | | Youth | Starting | ; Probation | Youth | Discharged t | from Probation | | ge Length robation |
| Demo- graphic | Cohort | JCBR/ Low/ Moderate Low | JCBI/ High | No Assessment** | JCBR/ Low | JCBI/ High/ Moderate High | No Assessment** | Total Youth | Avg Length of Probation |
| | 11-13 | 2 | 26 | 4 | 2 | 2 | - | 4 | 6.0 |
| | 14-15 | 14 | 62 | 2 | 14 | 28 | 2 | 44 | 8.3 |
| Age Group | 16 | 14 | 50 | 2 | 18 | 28 | 2 | 48 | 9.0 |
| | 17 | 12 | 52 | 2 | 28 | 46 | 2 | 76 | 12.4 |
| | 18 | 16 | 20 | 2 | 36 | 78 | - | 114 | 12.5 |
| Sav | Female | 12 | 64 | 4 | 32 | 50 | 2 | 84 | 10.5 |
| Sex | Male | 46 | 146 | 8 | 66 | 132 | 4 | 202 | 11.5 |
| | Am. Indian | 4 | 8 | - | 4 | 8 | - | 12 | 13.3 |
| | Asian/P.I. | 2 | - | 2 | 2 | 2 | 2 | 6 | 7.7 |
| Race | Black | 2 | 14 | 2 | 6 | 10 | - | 16 | 16.0 |
| | White | 48 | 170 | 6 | 82 | 152 | 4 | 238 | 10.8 |
| | Other | 2 | 18 | 2 | 4 | 10 | - | 14 | 12.6 |
| Filouinit | Hispanic | 12 | 44 | 2 | 20 | 46 | - | 66 | 11.0 |
| Ethnicity | Not Hispanic | 46 | 166 | 10 | 78 | 136 | 6 | 220 | 11.2 |
| District Tota | al | 58 | 210 | 12 | 98 | 182 | 6 | 286 | 11.2 |

| | | Yo | | sk Levels and by County an | | | tion | | |
|----------------|--------------|----------------------------------|---------------|-------------------------------|--------------|------------------------------------|--------------------|----------------|-------------------------------|
| | | Youth | Starting | g Probation | Youth | Discharged 1 | from Probation | | ge Length robation |
| County | Age Group | JCBR/ Low/ Moderate Low | JCBI/ High | No Assessment** | JCBR/ Low | JCBI/ High/ Moderate High | No Assessment** | Total Youth | Avg Length of Probation |
| | 14-15 | - | - | - | - | 2 | - | 2 | 14.0 |
| Burt | 17 | 2 | 2 | - | 4 | 2 | - | 6 | 5.7 |
| | 18 | - | 2 | - | 4 | 6 | - | 10 | 16.2 |
| | 11-13 | - | 4 | 2 | - | - | - | 0 | - |
| | 14-15 | - | 2 | - | 2 | - | - | 2 | 6.0 |
| Cedar | 16 | - | - | 2 | - | - | - | 0 | - |
| | 17 | - | - | - | 2 | - | - | 2 | 6.0 |
| | 18 | 4 | - | - | 2 | 4 | - | 6 | 26.0 |
| | 11-13 | 2 | 4 | 2 | - | - | - | 0 | - |
| | 14-15 | 4 | 8 | - | 6 | 2 | 2 | 10 | 7.6 |
| Dakota | 16 | 8 | 4 | - | 6 | 6 | 2 | 14 | 11.4 |
| | 17 | 2 | 2 | - | 8 | 14 | 2 | 24 | 11.0 |
| | 18 | 6 | 6 | 2 | 10 | 18 | - | 28 | 14.1 |
| 5. | 17 | - | - | - | 4 | - | - | 4 | 26.0 |
| Dixon | 18 | - | - | - | 2 | - | - | 2 | 6.0 |
| | 11-13 | - | 16 | - | - | 2 | - | 2 | 6.0 |
| | 14-15 | 8 | 40 | - | 4 | 24 | - | 28 | 8.2 |
| Dodge | 16 | 4 | 34 | - | 6 | 16 | - | 22 | 8.1 |
| | 17 | 4 | 42 | - | 6 | 24 | - | 30 | 15.3 |
| | 18 | 4 | 12 | - | 10 | 44 | - | 54 | 9.6 |
| | 14-15 | - | - | 2 | 2 | - | - | 2 | 9.0 |
| Thurston | 18 | - | - | - | 2 | - | - | 2 | 39.0 |
| | 11-13 | - | 2 | - | 2 | - | - | 2 | 6.0 |
| | 14-15 | 2 | 12 | - | - | - | - | 0 | - |
| Washington | 16 | 2 | 12 | - | 6 | 4 | - | 10 | 7.2 |
| | 17 | 4 | 6 | 2 | 4 | 8 | - | 12 | 8.0 |
| | 18 | 2 | - | - | 6 | 6 | - | 12 | 9.0 |
| District Total | | 58 | 210 | 12 | 98 | 182 | 6 | 286 | 11.2 |

| | | Yo | uth Ri | sk Levels and by County | | | ion | | |
|-------------------|--------|----------------------------------|---------------|----------------------------|--------------|------------------------------------|--------------------|----------------|-------------------------------|
| | | Youth | Starting | ; Probation | Youth | Discharged f | rom Probation | _ | e Length of obation |
| County | Sex | JCBR/ Low/ Moderate Low | JCBI/ High | No Assessment** | JCBR/ Low | JCBI/ High/ Moderate High | No Assessment** | Total Youth | Avg Length of Probation |
| Burt | Female | - | - | - | 4 | - | - | 4 | 16.0 |
| buit | Male | 2 | 4 | - | 4 | 8 | - | 12 | 11.0 |
| Cedar | Female | - | - | 2 | - | 2 | - | 2 | 63.0 |
| Cedal | Male | 4 | 6 | 2 | 6 | 2 | - | 8 | 6.8 |
| Dakota | Female | 4 | 6 | 2 | 10 | 6 | 2 | 18 | 9.7 |
| Dakota | Male | 18 | 18 | 2 | 20 | 34 | 4 | 58 | 12.4 |
| Dixon | Male | - | - | - | 6 | - | - | 6 | 19.3 |
| Dadas | Female | 4 | 40 | - | 12 | 32 | - | 44 | 9.5 |
| Dodge | Male | 16 | 104 | - | 14 | 78 | - | 92 | 10.7 |
| Thurston | Male | - | - | 2 | 4 | - | - | 4 | 24.0 |
| Washington Female | | 4 | 18 | - | 6 | 10 | - | 16 | 6.4 |
| vvasnington | Male | 6 | 14 | 2 | 12 | 10 | - | 22 | 9.7 |
| District Total | | 58 | 210 | 12 | 98 | 182 | 6 | 286 | 11.2 |

| | | Yout | h Risk | Levels and Lo | | | on | | |
|----------------|------------|----------------------------------|---------------|--------------------|--------------|------------------------------------|--------------------|----------------|-------------------------------|
| | | Youth | Starting | g Probation | Youth | Discharged t | from Probation | | ge Length robation |
| County | Race | JCBR/ Low/ Moderate Low | JCBI/ High | No Assessment** | JCBR/ Low | JCBI/ High/ Moderate High | No Assessment** | Total Youth | Avg Length of Probation |
| | Am. Indian | - | - | - | 2 | - | - | 2 | 26.0 |
| Burt | White | 2 | 2 | - | 6 | 8 | - | 14 | 11.9 |
| | Other | - | 2 | - | - | 2 | - | 2 | 3.0 |
| Cedar | White | 4 | 6 | 4 | 6 | 4 | - | 10 | 18.0 |
| | Am. Indian | 4 | 6 | - | 2 | 6 | - | 8 | 12.2 |
| | Asian/P.I. | 2 | - | 2 | 2 | 2 | 2 | 6 | 7.7 |
| Dakota | Black | 2 | 4 | 2 | 4 | 4 | - | 8 | 11.5 |
| | White | 12 | 12 | - | 22 | 26 | 4 | 52 | 11.3 |
| | Other | 2 | 2 | - | - | 2 | - | 2 | 34.0 |
| Dixon | White | - | - | - | 6 | - | - | 6 | 19.3 |
| | Am. Indian | - | 2 | - | - | 2 | - | 2 | 5.0 |
| Dodge | Black | - | 6 | - | 2 | 4 | - | 6 | 22.0 |
| Dodge | White | 20 | 122 | - | 20 | 98 | - | 118 | 9.8 |
| | Other | - | 14 | - | 4 | 6 | - | 10 | 10.2 |
| Thurston | White | - | - | - | 4 | - | - | 4 | 24.0 |
| Thurston | Other | - | - | 2 | - | - | - | 0 | - |
| Markin at | Black | - | 4 | - | - | 2 | - | 2 | 16.0 |
| Washington | White | 10 | 28 | 2 | 18 | 16 | - | 34 | 7.5 |
| District Total | | 58 | 210 | 12 | 98 | 182 | 6 | 286 | 11.2 |

| | | Youth | | Levels and Le County and | | | n | | |
|----------------|--------------|----------------------------------|---------------|-----------------------------|--------------|------------------------------------|--------------------|----------------|-------------------------------|
| | | Youth | Starting | g Probation | Youth | Discharged t | from Probation | | ge Length robation |
| County | Ethnicity | JCBR/ Low/ Moderate Low | JCBI/ High | No Assessment** | JCBR/ Low | JCBI/ High/ Moderate High | No Assessment** | Total Youth | Avg Length of Probation |
| Burt | Not Hispanic | 2 | 4 | - | 8 | 8 | - | 16 | 12.2 |
| Cedar | Not Hispanic | 4 | 6 | 4 | 6 | 4 | - | 10 | 18.0 |
| Dakota | Hispanic | 8 | 10 | - | 10 | 18 | - | 28 | 13.9 |
| Dakota | Not Hispanic | 14 | 14 | 4 | 20 | 22 | 6 | 48 | 10.5 |
| Dixon | Hispanic | - | 1 | - | 2 | - | - | 2 | 15.0 |
| Dixon | Not Hispanic | - | ı | - | 4 | - | - | 4 | 21.5 |
| Dodge | Hispanic | 4 | 32 | - | 8 | 26 | - | 34 | 8.8 |
| Douge | Not Hispanic | 16 | 112 | - | 18 | 84 | - | 102 | 10.8 |
| Thurston | Hispanic | - | - | 2 | - | - | - | 0 | - |
| Thurston | Not Hispanic | - | - | - | 4 | - | - | 4 | 24.0 |
| Hispanic | | - | 2 | - | - | 2 | - | 2 | 5.0 |
| Washington | Not Hispanic | 10 | 30 | 2 | 18 | 18 | - | 36 | 8.5 |
| District Total | | 58 | 210 | 12 | 98 | 182 | 6 | 286 | 11.2 |

Part (e) Juveniles Access to Counsel

Nebraska Revised Statute 24-1007 (e) juveniles with and without access to counsel in juvenile and adult court, both appointed and retained.

The Juveniles Access to Counsel table displays the percent of juveniles represented by an attorney in criminal cases from county court and district court and juvenile cases from county court and separate juvenile court. Data includes new cases filed and cases transferred from one county to another during calendar year 2021. Cases filed in 2021 may not have reached the sentencing/adjudication stage of proceedings. Cases for juveniles ages 13 and below must be filed and stay in juvenile court.

| | | | Juvenile | Access to District | | el | | | |
|----------------|------------|-------------------------------------|-------------------------|-----------------------|-------------------|-------------------------------------|-------------------------|-------------------|-------------------|
| | | | Criminal C | ourt Cases | | | Juvenile C | ourt Cases | |
| Demographic | Cohort | Total Criminal Court Cases | # Without Counsel | # With Counsel | % With Counsel | Total Juvenile Court Cases | # Without Counsel | # With Counsel | % With Counsel |
| | 11-13 | 1 | 1 | 0 | 0% | 48 | 10 | 38 | <i>79</i> % |
| Aga Graup | 14-15 | 2 | 1 | 1 | 50% | 77 | 23 | 54 | 70% |
| Age Group | 16 | 19 | 16 | 3 | 16% | 60 | 21 | 39 | 65% |
| | 17 | 31 | 26 | 5 | 16% | 80 | 32 | 48 | 60% |
| | Female | 9 | 8 | 1 | 11% | 68 | 33 | 35 | 51% |
| Sex | Male | 43 | 36 | 7 | 16% | 189 | 49 | 140 | 74% |
| | Unknown | 1 | 0 | 1 | 100% | 8 | 4 | 4 | 50% |
| | Am. Indian | 1 | 1 | 0 | 0% | 8 | 2 | 6 | 75% |
| | Asian/P.I. | 2 | 2 | 0 | 0% | 3 | 1 | 2 | 67% |
| | Black | 4 | 2 | 2 | 50% | 8 | 3 | 5 | 62% |
| Race/Ethnicity | Hispanic | 24 | 20 | 4 | 17% | 34 | 8 | 26 | 76% |
| | White | 19 | 18 | 1 | 5% | 95 | 40 | 55 | 58% |
| | Other | - | - | - | - | 4 | 1 | 3 | 75% |
| | Unknown | 3 | 1 | 2 | 67% | 113 | 31 | 82 | 73% |
| District Total | | 53 | 44 | 9 | 17% | 265 | 86 | 179 | 68% |

| | | | | ile Acces ounty and | | | | | |
|----------------|--------------|-------------------------------------|-------------------------|------------------------|-------------------|-------------------------------------|-------------------------|-------------------|-------------------|
| | | | Criminal C | ourt Cases | | | Juvenile C | ourt Cases | |
| County | Age Group | Total Criminal Court Cases | # Without Counsel | # With Counsel | % With Counsel | Total Juvenile Court Cases | # Without Counsel | # With Counsel | % With Counsel |
| | 11-13 | - | - | - | - | 1 | 0 | 1 | 100% |
| Burt | 14-15 | - | - | - | - | 1 | 0 | 1 | 100% |
| | 16 | 1 | 1 | 0 | 0% | 1 | 1 | 0 | 0% |
| Carlan | 11-13 | - | - | - | - | 4 | 2 | 2 | 50% |
| Cedar | 17 | - | - | - | - | 4 | 4 | 0 | 0% |
| | 11-13 | 1 | 1 | 0 | 0% | 10 | 2 | 8 | 80% |
| Dalasta | 14-15 | 1 | 0 | 1 | 100% | 12 | 3 | 9 | 75% |
| Dakota | 16 | 5 | 3 | 2 | 40% | 9 | 4 | 5 | 56% |
| | 17 | 8 | 4 | 4 | 50% | 10 | 4 | 6 | 60% |
| Dixon | 17 | 1 | 1 | 0 | 0% | 1 | 0 | 1 | 100% |
| | 11-13 | - | - | - | - | 30 | 3 | 27 | 90% |
| Dadas | 14-15 | 1 | 1 | 0 | 0% | 47 | 9 | 38 | 81% |
| Dodge | 16 | 12 | 11 | 1 | 8% | 34 | 3 | 31 | 91% |
| | 17 | 18 | 17 | 1 | 6% | 54 | 17 | 37 | 69% |
| Th | 14-15 | - | - | - | - | 1 | 1 | 0 | 0% |
| Thurston | 17 | 2 | 2 | 0 | 0% | 1 | 1 | 0 | 0% |
| | 11-13 | - | - | - | - | 3 | 3 | 0 | 0% |
| \\/ash:==t== | 14-15 | - | - | - | - | 16 | 10 | 6 | 38% |
| Washington | 16 | 1 | 1 | 0 | 0% | 16 | 13 | 3 | 19% |
| | 17 | 2 | 2 | 0 | 0% | 10 | 6 | 4 | 40% |
| District Total | | 53 | 44 | 9 | 17% | 265 | 86 | 179 | 68% |

| | | | | e Access County a | | sel | | | |
|----------------|---------|-------------------------------------|-------------------------|----------------------|-------------------|-------------------------------------|-------------------------|-------------------|-------------------|
| | | | Criminal C | ourt Cases | | | Juvenile C | ourt Cases | |
| County | Sex | Total Criminal Court Cases | # Without Counsel | # With Counsel | % With Counsel | Total Juvenile Court Cases | # Without Counsel | # With Counsel | % With Counsel |
| Burt | Female | • | - | - | - | 1 | 0 | 1 | 100% |
| burt | Male | 1 | 1 | 0 | 0% | 2 | 1 | 1 | 50% |
| Cedar | Male | ı | - | 1 | 1 | 8 | 6 | 2 | 25% |
| | Female | 2 | 2 | 0 | 0% | 14 | 4 | 10 | 71% |
| Dakota | Male | 12 | 6 | 6 | 50% | 25 | 8 | 17 | 68% |
| | Unknown | 1 | 0 | 1 | 100% | 2 | 1 | 1 | 50% |
| Dixon | Male | 1 | 1 | 0 | 0% | 1 | 0 | 1 | 100% |
| | Female | 7 | 6 | 1 | 14% | 31 | 13 | 18 | 58% |
| Dodge | Male | 24 | 23 | 1 | 4% | 130 | 18 | 112 | 86% |
| | Unknown | - | - | - | - | 4 | 1 | 3 | 75% |
| Thurston | Male | 2 | 2 | 0 | 0% | 2 | 2 | 0 | 0% |
| | Female | - | - | - | - | 22 | 16 | 6 | 27% |
| Washington | Male | 3 | 3 | 0 | 0% | 21 | 14 | 7 | 33% |
| | Unknown | 1 | - | - | - | 2 | 2 | 0 | 0% |
| District Total | | 53 | 44 | 9 | 17% | 265 | 86 | 179 | 68% |

| | | i | Juvenile by Count | Access t | | | | | |
|----------------|--------------------|-------------------------------------|-------------------------|-------------------|-------------------|-------------------------------------|-------------------------|-------------------|-------------------|
| | | | Criminal C | ourt Cases | | | Juvenile C | ourt Cases | |
| County | Race/ Ethnicity | Total Criminal Court Cases | # Without Counsel | # With Counsel | % With Counsel | Total Juvenile Court Cases | # Without Counsel | # With Counsel | % With Counsel |
| Burt | White | 1 | 1 | 0 | 0% | 3 | 1 | 2 | 67% |
| | Asian/P.I. | - | - | - | - | 1 | 1 | 0 | 0% |
| Cedar | White | 1 | 1 | 1 | - | 4 | 3 | 1 | 25% |
| Cedar | Other | - | - | - | - | 1 | 1 | 0 | 0% |
| | Unknown | - | - | - | - | 2 | 1 | 1 | 50% |
| | Am. Indian | - | - | - | - | 7 | 1 | 6 | 86% |
| | Asian/P.I. | 1 | 1 | 0 | 0% | 2 | 0 | 2 | 100% |
| | Black | 3 | 1 | 2 | 67% | 3 | 0 | 3 | 100% |
| Dakota | Hispanic | 7 | 4 | 3 | 43% | 14 | 3 | 11 | 79% |
| | White | 1 | 1 | 0 | 0% | 10 | 7 | 3 | 30% |
| | Other | - | - | - | - | 2 | 0 | 2 | 100% |
| | Unknown | 3 | 1 | 2 | 67% | 3 | 2 | 1 | 33% |
| Divers | Hispanic | 1 | 1 | 0 | 0% | - | - | - | - |
| Dixon | White | - | - | - | - | 1 | 0 | 1 | 100% |
| | Black | - | - | - | - | 2 | 0 | 2 | 100% |
| | Hispanic | 16 | 15 | 1 | 6% | 17 | 3 | 14 | 82% |
| Dodge | White | 15 | 14 | 1 | 7% | 54 | 11 | 43 | 80% |
| | Other | - | - | - | - | 1 | 0 | 1 | 100% |
| | Unknown | - | - | - | - | 91 | 18 | 73 | 80% |
| | Am. Indian | 1 | 1 | 0 | 0% | 1 | 1 | 0 | 0% |
| Thurston | Black | 1 | 1 | 0 | 0% | - | - | - | - |
| | Unknown | - | - | - | - | 1 | 1 | 0 | 0% |
| | Asian/P.I. | 1 | 1 | 0 | 0% | - | - | - | - |
| | Black | - | - | - | - | 3 | 3 | 0 | 0% |
| Washington | Hispanic | - | - | - | - | 3 | 2 | 1 | 33% |
| | White | 2 | 2 | 0 | 0% | 23 | 18 | 5 | 22% |
| | Unknown | - | - | - | - | 16 | 9 | 7 | 44% |
| District Total | | 53 | 44 | 9 | 17% | 265 | 86 | 179 | 68% |

Part (a) Juvenile Petitions and Adjudications

Nebraska Revised Statute 24-1007 (a) Juveniles prosecuted in juvenile court under subdivision (1), (2), (3)(b), or (4) of section 43-247, including the total number of filings and adjudications.

The Juvenile Petitions and Adjudications tables report the number of new juvenile cases and corresponding percent of adjudications by case type and demographic group for cases filed in 2021. The data consists of both county court and separate juvenile court cases. Only the most serious offense is counted for cases with multiple charges, pleas or findings. Cases are counted in the Admit column if at least one charge was admitted to in court. Supplemental petitions are not included in this data set. Cases filed in 2021 may not have reached the adjudication stage of proceedings. Juvenile cases where the age is unknown, if any, are included in the report.

| | | | Juven | ile Petit | ions ar | nd Adju Distric | | n by Ca | ase Type | e | | | |
|--------------------|------------|---------|------------------|-----------------------|---------|--------------------|-----------------------|---------|------------------|-----------------------|---------|------------------|-----------------------|
| | | Tra | affic Offe | nse | St | atus Offe | nse | М | isdemea | nor | | Felony | |
| Demo- graphic | Cohort | Filings | Adjudi- cated | % Adjudi- cated | Filings | Adjudi- cated | % Adjudi- cated | Filings | Adjudi- cated | % Adjudi- cated | Filings | Adjudi- cated | % Adjudi- cated |
| | 14-15 | 1 | 0 | 0% | 11 | 10 | 91% | 54 | 48 | 89% | 11 | 10 | 91% |
| Age Group | 16 | 3 | 3 | 100% | 9 | 7 | 78% | 45 | 37 | 82% | 5 | 4 | 80% |
| Croup | 17 | 1 | 1 | 100% | 12 | 11 | 92% | 45 | 38 | 84% | 3 | 2 | 67% |
| | Female | 2 | 2 | 100% | 15 | 14 | 93% | 45 | 42 | 93% | 5 | 5 | 100% |
| Sex | Male | 3 | 2 | 67% | 17 | 14 | 82% | 94 | 77 | 82% | 13 | 10 | 77% |
| | Unknown | 0 | 0 | 0% | 0 | 0 | 0% | 5 | 4 | 80% | 1 | 1 | 100% |
| | Am. Indian | 0 | 0 | 0% | 2 | 2 | 100% | 4 | 4 | 100% | 0 | 0 | 0% |
| | Black | 0 | 0 | 0% | 0 | 0 | 0% | 2 | 2 | 100% | 0 | 0 | 0% |
| Race/ Ethnicity | Hispanic | 0 | 0 | 0% | 0 | 0 | 0% | 6 | 5 | 83% | 1 | 0 | 0% |
| Zamiency | White | 0 | 0 | 0% | 10 | 8 | 80% | 34 | 33 | 97% | 2 | 2 | 100% |
| | Unknown | 5 | 4 | 80% | 20 | 18 | 90% | 98 | 79 | 81% | 16 | 14 | 88% |
| District Tot | tal | 5 | 4 | 80% | 32 | 28 | 88% | 144 | 123 | 85% | 19 | 16 | 84% |

Juvenile Cases and Adjudication by Case Type, **County and Age Group** Traffic Offense Status Offense Misdemeanor Felony Age % % % % County Adjudi-Adjudi-Adjudi-Adjudi-Group Filings Filings Filings Adjudi-Adjudi-Adjudi-Filings Adjudicated cated cated cated cated cated cated cated 14-15 0 0 0% 2 1 50% 3 2 67% 1 100% 1 0 0% 0 0 0% 2 100% 0 0% Antelope 16 0 2 0 17 0 0 0% 0 0 0% 4 4 100% 0 0 0% 14-15 0 1 100% 12 11 1 1 100% 0 0% 1 92% 7 Cuming 16 0 0 0% 2 2 100% 6 86% 0 0 0% 17 0 0 0% 1 0 0% 6 6 100% 0 0% 0 14-15 0 2 2 100% 1 1 0 0% 0 0% 100% 0 Knox 16 0 0 1 1 100% 1 1 100% 0 0% 0% 0 17 0 0 2 100% 2 2 100% 0 0% 0% 2 0 7 14-15 0 4 4 100% 22 19 88% 1 0% 86% 8 3 3 100% 5 4 80% 22 4 4 100% Madison 16 25 88% 2 17 1 1 100% 6 6 100% 19 3 67% 13 68% 14-15 0 0 0% 0 0 0% 1 1 100% 1 1 100% Pierce 17 0 0 1 1 100% 1 0 0 0% 0% 0% 0 1 9 0 0% 14-15 0 0 0% 1 100% 10 90% 0 0 0 0 9 5 0 0% Stanton 16 0 0% 0% 56% 0 17 0 0 0 0% 0 0% 0% 10 10 100% 0 0 14-15 0 0 0% 1 1 100% 5 5 100% 0 0% 1 Wayne 16 0 0 0% 1 0 0% 1 100% 1 0 0% 3 17 0 0 0% 2 2 100% 3 100% 0 0 0% 5 4 144 District Total 80% 32 28 88% 123 85% 19 16 84%

| | | | Juve | nile Ca | | d Adjud ounty ar | lication nd Sex | by Cas | se Type, | | | | |
|---------------|---------|---------|------------------|-----------------------|---------|---------------------|-----------------------|---------|------------------|-----------------------|---------|------------------|-----------------------|
| | | Tı | raffic Offe | nse | St | tatus Offe | nse | N | ∕lisdemear | nor | | Felony | |
| County | Sex | Filings | Adjudi- cated | % Adjudi- cated | Filings | Adjudi- cated | % Adjudi- cated | Filings | Adjudi- cated | % Adjudi- cated | Filings | Adjudi- cated | % Adjudi- cated |
| Amtalama | Female | 0 | 0 | 0% | 1 | 0 | 0% | 2 | 2 | 100% | 0 | 0 | 0% |
| Antelope | Male | 0 | 0 | 0% | 1 | 1 | 100% | 7 | 6 | 86% | 1 | 1 | 100% |
| Cumina | Female | 0 | 0 | 0% | 1 | 1 | 100% | 7 | 7 | 100% | 0 | 0 | 0% |
| Cuming | Male | 0 | 0 | 0% | 3 | 2 | 67% | 18 | 16 | 89% | 1 | 1 | 100% |
| l/may. | Female | 0 | 0 | 0% | 3 | 3 | 100% | 1 | 1 | 100% | 0 | 0 | 0% |
| Knox | Male | 0 | 0 | 0% | 2 | 2 | 100% | 3 | 3 | 100% | 0 | 0 | 0% |
| | Female | 2 | 2 | 100% | 10 | 10 | 100% | 21 | 19 | 90% | 4 | 4 | 100% |
| Madison | Male | 3 | 2 | 67% | 5 | 4 | 80% | 43 | 33 | 77% | 10 | 8 | 80% |
| | Unknown | 0 | 0 | 0% | 0 | 0 | 0% | 2 | 2 | 100% | 1 | 1 | 100% |
| D: | Female | 0 | 0 | 0% | 0 | 0 | 0% | 0 | 0 | 0% | 1 | 1 | 100% |
| Pierce | Male | 0 | 0 | 0% | 1 | 1 | 100% | 2 | 1 | 50% | 0 | 0 | 0% |
| | Female | 0 | 0 | 0% | 0 | 0 | 0% | 12 | 11 | 92% | 0 | 0 | 0% |
| Stanton | Male | 0 | 0 | 0% | 1 | 1 | 100% | 14 | 11 | 79% | 0 | 0 | 0% |
| | Unknown | 0 | 0 | 0% | 0 | 0 | 0% | 3 | 2 | 67% | 0 | 0 | 0% |
| Marina | Female | 0 | 0 | 0% | 0 | 0 | 0% | 2 | 2 | 100% | 0 | 0 | 0% |
| Wayne | Male | 0 | 0 | 0% | 4 | 3 | 75% | 7 | 7 | 100% | 1 | 0 | 0% |
| District Tota | al | 5 | 4 | 80% | 32 | 28 | 88% | 144 | 123 | 85% | 19 | 16 | 84% |

| | | | Juve | | | | ication :e/Ethni | | e Type, | | | | |
|-------------|------------|---------|------------------|-----------------------|---------|------------------|-----------------------|---------|------------------|-----------------------|---------|------------------|-----------------------|
| | | Tı | affic Offe | nse | St | tatus Offe | nse | N | ⁄lisdemear | nor | | Felony | |
| County | Race | Filings | Adjudi- cated | % Adjudi- cated |
| | Black | 0 | 0 | 0% | 0 | 0 | 0% | 1 | 1 | 100% | 0 | 0 | 0% |
| Antelope | White | 0 | 0 | 0% | 1 | 0 | 0% | 6 | 6 | 100% | 1 | 1 | 100% |
| | Unknown | 0 | 0 | 0% | 1 | 1 | 100% | 2 | 1 | 50% | 0 | 0 | 0% |
| | Black | 0 | 0 | 0% | 0 | 0 | 0% | 1 | 1 | 100% | 0 | 0 | 0% |
| C | Hispanic | 0 | 0 | 0% | 0 | 0 | 0% | 4 | 4 | 100% | 0 | 0 | 0% |
| Cuming | White | 0 | 0 | 0% | 4 | 3 | 75% | 18 | 17 | 94% | 1 | 1 | 100% |
| | Unknown | 0 | 0 | 0% | 0 | 0 | 0% | 2 | 1 | 50% | 0 | 0 | 0% |
| Vnav | Am. Indian | 0 | 0 | 0% | 2 | 2 | 100% | 3 | 3 | 100% | 0 | 0 | 0% |
| Knox | White | 0 | 0 | 0% | 3 | 3 | 100% | 1 | 1 | 100% | 0 | 0 | 0% |
| Madison | Hispanic | 0 | 0 | 0% | 0 | 0 | 0% | 1 | 1 | 100% | 0 | 0 | 0% |
| Madison | Unknown | 5 | 4 | 80% | 15 | 14 | 93% | 65 | 53 | 82% | 15 | 13 | 87% |
| Pierce | White | 0 | 0 | 0% | 0 | 0 | 0% | 1 | 1 | 100% | 0 | 0 | 0% |
| rierce | Unknown | 0 | 0 | 0% | 1 | 1 | 100% | 1 | 0 | 0% | 1 | 1 | 100% |
| | Hispanic | 0 | 0 | 0% | 0 | 0 | 0% | 1 | 0 | 0% | 0 | 0 | 0% |
| Stanton | White | 0 | 0 | 0% | 0 | 0 | 0% | 3 | 3 | 100% | 0 | 0 | 0% |
| | Unknown | 0 | 0 | 0% | 1 | 1 | 100% | 25 | 21 | 84% | 0 | 0 | 0% |
| | Am. Indian | 0 | 0 | 0% | 0 | 0 | 0% | 1 | 1 | 100% | 0 | 0 | 0% |
| Wayne | Hispanic | 0 | 0 | 0% | 0 | 0 | 0% | 0 | 0 | 0% | 1 | 0 | 0% |
| wayne | White | 0 | 0 | 0% | 2 | 2 | 100% | 5 | 5 | 100% | 0 | 0 | 0% |
| | Unknown | 0 | 0 | 0% | 2 | 1 | 50% | 3 | 3 | 100% | 0 | 0 | 0% |
| District To | tal | 5 | 4 | 80% | 32 | 28 | 88% | 144 | 123 | 85% | 19 | 16 | 84% |

Part (b) Juveniles Prosecuted in Adult Criminal Court - Case Type

Nebraska Revised Statute 24-1007 (b) Juveniles prosecuted in adult criminal court for felonies, misdemeanors, and traffic offenses. The information shall include juveniles sentenced to terms in adult jails and prisons and juveniles placed on adult probation.

Juveniles Prosecuted in Adult Criminal Court tables consist of criminal and traffic cases in county court and criminal cases in district court that reached the point of sentencing in 2021. Cases with multiple charges are counted once per case and reported as the most severe offense. Cases for juveniles ages 13 and below must be filed and stay in juvenile court; however, judges have the authority to allow these cases in criminal court. Therefore, only juveniles ages 14 through 17 at the time of the offense appear in adult criminal court data.

| Juveniles Prosecuted in Adult Criminal Court by Case Type District | | | | | | | | | | |
|--------------------------------------------------------------------------|----------|----------------|---------------|----------------|-----------------------------------------------|----------------|-----------------------------------------------|--|--|--|
| | | All C | Cases | Misde | meanor | Fel | ony | | | |
| Demographic | Cohort | Total Cases | % of Total | Total Cases | % of Total for Case Type Group | Total Cases | % of Total for Case Type Group | | | |
| Age Group | 14-15 | 1 | 10% | 1 | 14% | 0 | - | | | |
| | 16 | 2 | 20% | 1 | 14% | 1 | 33% | | | |
| | 17 | 7 | 70% | 5 | 71% | 2 | 67% | | | |
| Race/Ethnicity | Hispanic | 2 | 67% | 1 | 100% | 1 | 50% | | | |
| | White | 1 | 33% | 0 | - | 1 | 50% | | | |
| | Unknown | 7 | - | 6 | - | 1 | - | | | |
| Sex | Female | 3 | 38% | 2 | 40% | 1 | 33% | | | |
| | Male | 5 | 62% | 3 | 60% | 2 | 67% | | | |
| | Unknown | 2 | - | 2 | - | 0 | - | | | |
| District Total | | 10 | 100% | 7 | 70% | 3 | 30% | | | |

| Juveniles Prosecuted in Adult Criminal Court by Case Type, County and Age Group | | | | | | | | | |
|---------------------------------------------------------------------------------------|-----------------------|--------------|---------|-------------|--------|--|--|--|--|
| County | Age Group | All Cases | Traffic | Misdemeanor | Felony | | | | |
| | Group | # | # | # | # | | | | |
| Cuming | 17 | 1 | 0 | 0 | 1 | | | | |
| 16 | | 2 | 0 | 1 | 1 | | | | |
| Madison | 17 | 6 | 0 | 5 | 1 | | | | |
| Stanton | Stanton 14-15 1 0 1 0 | | | | | | | | |
| District To | otal | 10 | 0 | 7 | 3 | | | | |

| Juveniles Prosecuted in Adult Criminal Court by Case Type, County and Sex | | | | | | | | | |
|---------------------------------------------------------------------------------|---------|--------------|---------|-------------|--------|--|--|--|--|
| County | Sex | All Cases | Traffic | Misdemeanor | Felony | | | | |
| | | # | # | # | # | | | | |
| Cuming | Female | 1 | 0 | 0 | 1 | | | | |
| | Female | 2 | 0 | 2 | 0 | | | | |
| Madison | Male | 4 | 0 | 2 | 2 | | | | |
| | Unknown | 2 | 0 | 2 | 0 | | | | |
| Stanton | Male | 1 | 0 | 1 | 0 | | | | |
| District To | otal | 10 | 0 | 7 | 3 | | | | |

Juveniles Prosecuted in Adult Criminal Court by Case Type, County and Race/Ethnicity All Misdemeanor Felony Cases County Race # # # White 1 0 Cuming 1 Hispanic 2 1 1 Madison Unknown 6 5 Stanton Unknown 1 1 0 10 7 3 District Total

Part (b) Juveniles Prosecuted in Adult Criminal Court - Sentence

Nebraska Revised Statute 24-1007 (b) Juveniles prosecuted in adult criminal court for felonies, misdemeanors, and traffic offenses. The information shall include juveniles sentenced to terms in adult jails and prisons and juveniles placed on adult probation.

Juveniles Prosecuted in Adult Criminal Court tables include criminal and traffic cases in county court and criminal cases in district court that reached the point of sentencing in 2021. All sentencing types are included where multiple sentencing types occur within a case (ex. probation/jail). Youth who are sentenced to probation in Adult Court are supervised by Adult Probation. Average age at judgment is the mean calculated for each cohort at the time of their judgment date.

| Juveniles Prosecuted in Adult Criminal Court by Sentencing District | | | | | | | | | | | | |
|---------------------------------------------------------------------|----------|--------------------|---------------|--------------------------------|--------------------|----------------|--------------------------------|--------------------|----------------|--------------------------------|--------------------|----------------|
| | | Total C | ases | Probation | | | Jail | | | Prison | | |
| Demographic | Cohort | Number of Cases | % of Total | Average Age at Judgement | Number of Cases | % of Cohort | Average Age at Judgement | Number of Cases | % of Cohort | Average Age at Judgement | Number of Cases | % of Cohort |
| | 14-15 | 1 | 10% | 17 | 1 | 100% | 17 | 0 | 0% | 17 | 0 | 0% |
| Age Group | 16 | 2 | 20% | 17 | 0 | 0% | 17 | 1 | 50% | 17 | 1 | 50% |
| | 17 | 7 | 70% | 18 | 3 | 43% | 18 | 3 | 43% | 18 | 1 | 14% |
| | Male | 5 | 62% | 17 | 2 | 100% | 17 | 1 | 0% | 17 | 2 | 0% |
| Sex | Unknown | 2 | 0% | 17 | 0 | 0% | 17 | 2 | 50% | 17 | 0 | 50% |
| | Female | 3 | 38% | 18 | 2 | 43% | 18 | 1 | 43% | 18 | 0 | 14% |
| | Unknown | 7 | 0% | 17 | 4 | 100% | 17 | 2 | 0% | 17 | 1 | 0% |
| Race/Ethnicity | Hispanic | 2 | 67% | 18 | 0 | 0% | 18 | 1 | 50% | 18 | 1 | 50% |
| | White | 1 | 33% | 18 | 0 | 43% | 18 | 1 | 43% | 18 | 0 | 14% |
| District Total | | 10 | 100% | 17 | 4 | 100% | 17 | 4 | 0% | 17 | 2 | 0% |

| Juveniles Prosecuted in Adult Criminal Court by Sentence, County and Age Group | | | | | | | | | | | |
|-----------------------------------------------------------------------------------|--------------|--------------------|---------------------------------------------------|---|--------------------------------|---------------|--------|--------------------|--|--|--|
| | Tot Cas | | Probation | | Jai | l | Prison | | | | |
| County | Age Group | Number of Cases | Average Age at Judgement Number of Cases | | Average Age at Judgement | Age at Number | | Number of Cases | | | |
| Cuming | 17 | 1 | 18 | 0 | 18 | 1 | 18 | 0 | | | |
| Madiaan | 16 | 2 | 17 | 0 | 17 | 1 | 17 | 1 | | | |
| Madison | 17 | 6 | 17 | 3 | 17 | 2 | 17 | 1 | | | |
| Stanton | 14-15 | 1 | 17 | 1 | 17 | 0 | 17 | 0 | | | |
| District To | otal | 10 | 17 | 4 | 17 | 4 | 17 | 2 | | | |

Juveniles Prosecuted in Adult Criminal Court by Sentence, **County and Sex** Total Probation Jail Prison Cases County Sex Average Average Average Number Number Number Number Age at Age at Age at of Cases of Cases of Cases of Cases Judgement Judgement Judgement 18 18 18 Cuming Female 1 0 1 0 Female 2 18 2 18 0 18 0 Madison Male 4 18 1 18 1 2 18 Unknown 2 17 0 2 0 17 17 Male 17 1 17 0 17 Stanton 1 0 4 District Total 10 17 17 4 17 2

Juveniles Prosecuted in Adult Criminal Court by Sentence, County and Race/Ethnicity Total Probation Jail Prison Cases County Race Average Average Average Number Number Number Number Age at Age at Age at of Cases of Cases of Cases of Cases Judgement Judgement Judgement White 18 18 1 18 0 Cuming 1 0 Hispanic 2 18 0 18 1 18 1 Madison Unknown 6 17 3 17 2 17 1 Stanton Unknown 1 17 1 0 0 17 17 District Total 10 17 4 17 4 17 2

Part (c) Motions to Transfer Cases and Cases Transferred

Nebraska Revised Statute 24-1007 (c) The number of motions to transfer and the number of cases transferred to adult court from juvenile court and from adult criminal court to juvenile court.

The data represents motions to transfer filed in 2021 and transfers between court types which occurred in 2021. Therefore, the exact same subset of cases may not be represented in both columns. There can be multiple motions to transfer within a single case which, if filed in the same calendar year, would all be included in the counts below. Some cases may have a motion to transfer, but no transfer actually occurs.

| Motions to Transfer Courts and Transfers District | | | | | | | | | | | |
|---------------------------------------------------|----------|---------------------------------------------|---------------|------------------------------|---------------|---------------------------------------------|---------------|---------------------------|---------------|--|--|
| | | Juveni | le Court | t to Adult C | ourt | Adu | lt Court | to Juvenile Cour | t | | |
| Demographic | Cohort | Motion to Transfer Juv to Adult | % of Total | Transfers Juv to Adult | % of Total | Motion to Transfer Adult to Juv | % of Total | Transfers Adult to Juv | % of Total | | |
| | 14-15 | 1 | 9% | 0 | - | 2 | 67% | 2 | 100% | | |
| Age Group | 16 | 3 | 27% | 0 | - | 0 | - | 0 | - | | |
| | 17 | 7 | 64% | 0 | - | 1 | 33% | 0 | - | | |
| | Black | 1 | 100% | 0 | - | 0 | - | 0 | - | | |
| Race/Ethnicity | Hispanic | 0 | - | 0 | - | 1 | 100% | 0 | - | | |
| | Unknown | 10 | - | 0 | - | 2 | - | 2 | - | | |
| Cav | Female | 1 | 9% | 0 | - | 2 | 67% | 2 | 100% | | |
| Sex | Male | 10 | 91% | 0 | - | 1 | 33% | 0 | - | | |
| District Total | | 11 | - | 0 | - | 3 | - | 2 | - | | |

| Motions to Transfer Courts and Transfers, County and Age Group | | | | | | | | | |
|-------------------------------------------------------------------|--------------|--------------------------|------------------------|----------------------------------|---------------------|--|--|--|--|
| | | - | e Court to It Court | Adult Court to Juvenile Court | | | | | |
| County | Age Group | Motion to Transfer | Cases Transfered | Motion to Transfer | Cases Transfered | | | | |
| Antelope | 17 | 1 | 0 | 0 | 0 | | | | |
| | 14-15 | 0 | 0 | 2 | 1 | | | | |
| Madison | 16 | 2 | 0 | 0 | 0 | | | | |
| | 17 | 6 | 0 | 1 | 0 | | | | |
| Pierce | ce 14-15 0 0 | | 0 | 0 | 1 | | | | |
| Stanton | 14-15 | 1 | 0 | 0 | 0 | | | | |
| Stanton | 16 | 1 | 0 | 0 | 0 | | | | |
| District To | tal | 11 | 0 | 3 | 2 | | | | |

| Motions to Transfer Courts and Transfers, County and Sex | | | | | | | | | | | |
|-----------------------------------------------------------|--------|--------------------------|------------------------|----------------------------------|---------------------|--|--|--|--|--|--|
| | | | e Court to It Court | Adult Court to Juvenile Court | | | | | | | |
| County | Sex | Motion to Transfer | Cases Transfered | Motion to Transfer | Cases Transfered | | | | | | |
| Antelope | Male | 1 | 0 | 0 | 0 | | | | | | |
| Madiana | Female | 1 | 0 | 2 | 1 | | | | | | |
| Madison | Male | 7 | 0 | 1 | 0 | | | | | | |
| Pierce | Female | 0 | 0 | 0 | 1 | | | | | | |
| Stanton | Male | 2 | 0 | 0 | 0 | | | | | | |
| District To | tal | 11 | 0 | 3 | 2 | | | | | | |

| Motions to Transfer Courts and Transfers, County and Race/Ethnicity | | | | | | | | | | | |
|----------------------------------------------------------------------|--------------------|--------------------------|------------------------|----------------------------------|---------------------|--|--|--|--|--|--|
| | | | e Court to It Court | Adult Court to Juvenile Court | | | | | | | |
| County | Race/ Ethnicity | Motion to Transfer | | Motion to Transfer | Cases Transfered | | | | | | |
| Antelope | Black | 1 | 0 | 0 | 0 | | | | | | |
| Madison | Hispanic | 0 | 0 | 1 | 0 | | | | | | |
| Madison | Unknown | 8 | 0 | 2 | 1 | | | | | | |
| Pierce | Unknown | 0 | 0 | 0 | 1 | | | | | | |
| Stanton | Unknown | 2 | 0 | 0 | 0 | | | | | | |
| District To | tal | 11 | 0 | 3 | 2 | | | | | | |

Part (d) Juvenile Probation Activity

Nebraska Revised Statute 24-1007 (d) Juveniles placed on juvenile probation, the number of juveniles on probation in out-of-home care, the number of juveniles completing probation, the number of motions to revoke probation and probation revocations, and the average length of time on probation.

The Juvenile Probation Activity - Youth data is provided from the Administrative Office of Probation's case management system, Nebraska Probation Application for Community Safety (NPACS). The table reports the number and percent of youth with various activity during the year. Youth are counted once in each category, regardless of the number of out-of-home placements, motions to revoke, or cases they may have in the year. Age groups are calculated specific to the activity as footnoted.

| | Juvenile Probation Activity District | | | | | | | | | | |
|----------------|--------------------------------------|---------------|------------------------|---------------|--------------------|-------------------------|---------------|--|--|--|--|
| Demographic | Cohort | | Placed on Probation | | -of- me ment | Satisfactory Release | | | | | |
| | | # of Youth | % of Total | # of Youth | % of Total | # of Youth | % of Total | | | | |
| | 11-13 | 36 | 12% | 12 | 9% | 26 | 11% | | | | |
| | 14-15 | 92 | 32% | 42 | 31% | 80 | 34% | | | | |
| Age Group | 16 | 66 | 23% | 34 | 25% | 46 | 19% | | | | |
| | 17 | 86 | 29% | 42 | 31% | 70 | 30% | | | | |
| | 18 | 12 | 4% | 6 | 4% | 14 | 6% | | | | |
| Cav | Female | 98 | 34% | 46 | 34% | 90 | 38% | | | | |
| Sex | Male | 194 | 66% | 90 | 66% | 146 | 62% | | | | |
| | Black | 18 | 6% | 20 | 15% | 16 | 7% | | | | |
| | Indian | 24 | 8% | 20 | 15% | 10 | 4% | | | | |
| Race | Other | 36 | 12% | 12 | 9% | 32 | 14% | | | | |
| | Pacific Islander | 6 | 2% | 0 | 0% | 8 | 3% | | | | |
| | White | 208 | 71% | 84 | 62% | 170 | 72% | | | | |
| Ethnicity | Hispanic | 98 | 34% | 32 | 24% | 64 | 27% | | | | |
| Ethnicity | Not Hispanic | 194 | 66% | 104 | 76% | 172 | 73% | | | | |
| District Total | | 292 | 100% | 136 | 100% | 236 | 100% | | | | |

^{1.} Age at which the probation term began. 2. Age at the first admission to out-of-home placement. 3. Age as of the file date for motion to revoke. 4. Age as of the disposition date for motion to revoke. 5. Age as of the disposition date for discharge from probation.

| | Ju | venile I | Probat Distri | ion Act | tivity | | |
|----------|--------------|----------------|------------------|-----------------------|---------------|-----------------|---------------|
| County | Age Group | Place Proba | | Out- hor Placer | ne | Satisfa Rele | - 1 |
| | Стоир | # of Youth | % of Total | # of Youth | % of Total | # of Youth | % of Total |
| | 11-13 | 2 | 1% | 0 | 0% | 8 | 3% |
| Antelope | 14-15 | 12 | 4% | 2 | 1% | 18 | 8% |
| Antelope | 16 | 2 | 1% | 0 | 0% | 2 | 1% |
| | 17 | 4 | 1% | 2 | 1% | 2 | 1% |
| | 11-13 | 6 | 2% | 2 | 1% | 2 | 1% |
| | 14-15 | 12 | 4% | 8 | 6% | 8 | 3% |
| Cuming | 16 | 8 | 3% | 2 | 1% | 6 | 3% |
| | 17 | 6 | 2% | 6 | 4% | 10 | 4% |
| | 18 | 4 | 1% | 0 | 0% | 2 | 1% |
| | 14-15 | 4 | 1% | 2 | 1% | 6 | 3% |
| Knox | 17 | 4 | 1% | 4 | 3% | 4 | 2% |
| | 18 | 2 | 1% | 0 | 0% | 0 | 0% |
| | 11-13 | 16 | 5% | 8 | 6% | 12 | 5% |
| | 14-15 | 52 | 18% | 26 | 19% | 38 | 16% |
| Madison | 16 | 42 | 14% | 28 | 21% | 24 | 10% |
| | 17 | 58 | 20% | 26 | 19% | 34 | 14% |
| | 18 | 6 | 2% | 6 | 4% | 10 | 4% |
| | 14-15 | 4 | 1% | 0 | 0% | 2 | 1% |
| Pierce | 16 | 2 | 1% | 0 | 0% | 2 | 1% |
| | 17 | 2 | 1% | 0 | 0% | 2 | 1% |
| | 11-13 | 8 | 3% | 2 | 1% | 2 | 1% |
| | 14-15 | 2 | 1% | 2 | 1% | 0 | 0% |
| Stanton | 16 | 8 | 3% | 2 | 1% | 6 | 3% |
| | 17 | 8 | 3% | 0 | 0% | 8 | 3% |
| | 18 | 0 | 0% | 0 | 0% | 2 | 1% |
| | 11-13 | 4 | 1% | 0 | 0% | 2 | 1% |
| VA/ex/ | 14-15 | 6 | 2% | 2 | 1% | 8 | 3% |
| Wayne | 16 | 4 | 1% | 2 | 1% | 6 | 3% |
| | 17 | 4 | 1% | 4 | 3% | 10 | 4% |

| | Juvenile Probation Activity District | | | | | | | | | | |
|-------------|--------------------------------------|------------------------|---------------|------------------------------|---------------|-------------------------|---------------|--|--|--|--|
| County | Age | Placed on Probation | | Out-of- home Placement | | Satisfactory Release | | | | | |
| | Group | | % of Total | # of Youth | % of Total | # of Youth | % of Total | | | | |
| District To | tal | 292 | 100% | 136 | 100% | 236 | 100% | | | | |

| | Juvenile Probation Activity District | | | | | | | | | | |
|-------------|--------------------------------------|----------------|---------------|----------------------|---------------|-------------------------|---------------|--|--|--|--|
| County | Sex | Place Proba | | Out- hor Place | ne | Satisfactory Release | | | | | |
| | | # of Youth | % of Total | # of Youth | % of Total | # of Youth | % of Total | | | | |
| Antolono | Female | 4 | 1% | 2 | 1% | 12 | 5% | | | | |
| Antelope | Male | 16 | 5% | 2 | 1% | 18 | 8% | | | | |
| Cumina | Female | 12 | 4% | 8 | 6% | 6 | 3% | | | | |
| Cuming | Male | 24 | 8% | 10 | 7% | 22 | 9% | | | | |
| Knox | Female | 4 | 1% | 2 | 1% | 4 | 2% | | | | |
| Knox | Male | 6 | 2% | 4 | 3% | 6 | 3% | | | | |
| Madison | Female | 68 | 23% | 30 | 22% | 58 | 25% | | | | |
| Madison | Male | 106 | 36% | 64 | 47% | 60 | 25% | | | | |
| Pierce | Male | 8 | 3% | 0 | 0% | 6 | 3% | | | | |
| Stanton | Female | 10 | 3% | 2 | 1% | 4 | 2% | | | | |
| Stanton | Male | 16 | 5% | 4 | 3% | 14 | 6% | | | | |
| \\/a\/ma | Female | 0 | 0% | 2 | 1% | 6 | 3% | | | | |
| Wayne | Male | 18 | 6% | 6 | 4% | 20 | 8% | | | | |
| District To | tal | 292 | 100% | 136 | 100% | 236 | 100% | | | | |

| | Juven | ile Prol Dis | oation trict | Activit | у | | |
|-------------|------------------|-----------------|------------------------|---------------|-------------------|-----------------|---------------|
| County | Race | | Placed on Probation | | of- ne ment | Satisfa Rele | - |
| | | # of Youth | % of Total | # of Youth | % of Total | # of Youth | % of Total |
| Antolono | White | 18 | 6% | 4 | 3% | 28 | 12% |
| Antelope | Black | 2 | 1% | 0 | 0% | 2 | 1% |
| | Black | 2 | 1% | 2 | 1% | 2 | 1% |
| Cuming | Other | 4 | 1% | 2 | 1% | 2 | 1% |
| | White | 30 | 10% | 14 | 10% | 24 | 10% |
| Knav | Indian | 4 | 1% | 4 | 3% | 4 | 2% |
| Knox | White | 6 | 2% | 2 | 1% | 6 | 3% |
| | Black | 12 | 4% | 14 | 10% | 6 | 3% |
| | Indian | 20 | 7% | 16 | 12% | 6 | 3% |
| Madison | Other | 30 | 10% | 8 | 6% | 20 | 8% |
| | White | 108 | 37% | 56 | 41% | 78 | 33% |
| | Pacific Islander | 4 | 1% | 0 | 0% | 8 | 3% |
| Pierce | Pacific Islander | 2 | 1% | 0 | 0% | 0 | 0% |
| Pierce | White | 6 | 2% | 0 | 0% | 6 | 3% |
| | Black | 0 | 0% | 2 | 1% | 2 | 1% |
| Stanton | White | 24 | 8% | 4 | 3% | 14 | 6% |
| | Other | 2 | 1% | 0 | 0% | 2 | 1% |
| | Black | 2 | 1% | 2 | 1% | 4 | 2% |
| Wayne | Other | 0 | 0% | 2 | 1% | 8 | 3% |
| | White | 16 | 5% | 4 | 3% | 14 | 6% |
| District To | tal | 292 | 100% | 136 | 100% | 236 | 100% |

| | Juvei | nile Pro Di | bation strict | n Activi | ity | | |
|-------------|--------------|------------------------|------------------|------------------------------|---------------|-------------------------|---------------|
| County | Ethnicity | Placed on Probation | | Out-of- home Placement | | Satisfactory Release | |
| | | # of Youth | % of Total | # of Youth | % of Total | # of Youth | % of Total |
| Antelope | Hispanic | 2 | 1% | 0 | 0% | 0 | 0% |
| Antelope | Not Hispanic | 18 | 6% | 4 | 3% | 30 | 13% |
| Cumin a | Hispanic | 4 | 1% | 2 | 1% | 2 | 1% |
| Cuming | Not Hispanic | 32 | 11% | 16 | 12% | 26 | 11% |
| Knox | Not Hispanic | 10 | 3% | 6 | 4% | 10 | 4% |
| Madison | Hispanic | 80 | 27% | 30 | 22% | 54 | 23% |
| IVIAUISON | Not Hispanic | 94 | 32% | 64 | 47% | 64 | 27% |
| Pierce | Not Hispanic | 8 | 3% | 0 | 0% | 6 | 3% |
| Stantan. | Hispanic | 10 | 3% | 0 | 0% | 2 | 1% |
| Stanton | Not Hispanic | 16 | 5% | 6 | 4% | 16 | 7% |
| 10/21/22 | Hispanic | 2 | 1% | 0 | 0% | 6 | 3% |
| Wayne | Not Hispanic | 16 | 5% | 8 | 6% | 20 | 8% |
| District To | tal | 292 | 100% | 136 | 100% | 236 | 100% |

Part (d) Juvenile Probation - Youth Risk Level and Length of Probation

Nebraska Revised Statute 24-1007 (d) Juveniles placed on juvenile probation, the number of juveniles on probation in out-of-home care, the number of juveniles completing probation, the number of motions to revoke probation and probation revocations, and the average length of time on probation.

Youth Level of Service/Case Management Inventory (YLS/CMI) is an assessment tool used to systematically measure risk for recidivism and appropriate supervision intensity for youth on probation. The following table shows the classification results of youth that entered into Probation in 2021, and another set of youth that discharged from Probation in 2021. Youth that are assessed at low or moderate low risk are matched to JCBR supervision and those assessed at high or moderate high risk are matched to JCBI supervision intensity

| | Youth R | | and Le Distric | | of Probatio | on | | |
|------------------|--------------|----------------------------------|-------------------|--------------|------------------------------------|-----------------------------|-------------------------------|--|
| | | Youth Sta Probati | • | | Discharged Probation | Average Length of Probation | | |
| Demo- graphic | Cohort | JCBR/ Low/ Moderate Low | JCBI/ High | JCBR/ Low | JCBI/ High/ Moderate High | Total Youth | Avg Length of Probation | |
| | 11-13 | 10 | 26 | 4 | 4 | 8 | 5.5 | |
| | 14-15 | 32 | 60 | 18 | 32 | 50 | 9.5 | |
| Age Group | 16 | 18 | 48 | 16 | 26 | 42 | 10.7 | |
| | 17 | 26 | 60 | 28 | 44 | 72 | 10.1 | |
| | 18 | 8 | 4 | 30 | 54 | 84 | 12.1 | |
| Carr | Female | 30 | 68 | 30 | 62 | 92 | 10.8 | |
| Sex | Male | 64 | 130 | 66 | 98 | 164 | 10.5 | |
| | Am. Indian | 6 | 18 | 2 | 14 | 16 | 10.1 | |
| | Asian/P.I. | 4 | 2 | - | 6 | 6 | 12.7 | |
| Race | Black | - | 18 | 2 | 14 | 16 | 7.9 | |
| | White | 70 | 138 | 76 | 106 | 182 | 10.6 | |
| | Other | 14 | 22 | 16 | 20 | 36 | 11.6 | |
| Ethaisit. | Hispanic | 34 | 64 | 36 | 56 | 92 | 10.3 | |
| Ethnicity | Not Hispanic | 60 | 134 | 60 | 104 | 164 | 10.8 | |
| District Tota | ıl | 94 | 198 | 96 | 160 | 256 | 10.6 | |

| | Youth Risk Levels and Length of Probation by County and Age Group | | | | | | | | | | | |
|----------|-------------------------------------------------------------------|----------------------------------|---------------|--------------|------------------------------------|----------------|-------------------------------|--|--|--|--|--|
| | | Youth Sta Probati | _ | | Discharged Probation | | ge Length robation | | | | | |
| County | Age Group | JCBR/ Low/ Moderate Low | JCBI/ High | JCBR/ Low | JCBI/ High/ Moderate High | Total Youth | Avg Length of Probation | | | | | |
| | 11-13 | - | 2 | - | 2 | 2 | 10.0 | | | | | |
| Antelope | 14-15 | 2 | 10 | 4 | 8 | 12 | 11.7 | | | | | |
| Antelope | 16 | 2 | - | 2 | 2 | 4 | 6.0 | | | | | |
| | 17 | 2 | 2 | 4 | 2 | 6 | 11.7 | | | | | |
| | 11-13 | 2 | 4 | 2 | - | 2 | 4.0 | | | | | |
| | 14-15 | 4 | 8 | 2 | 4 | 6 | 5.0 | | | | | |
| Cuming | 16 | 6 | 2 | 4 | 2 | 6 | 8.7 | | | | | |
| | 17 | 2 | 4 | 4 | 6 | 10 | 9.0 | | | | | |
| | 18 | 4 | - | 6 | 4 | 10 | 11.4 | | | | | |
| | 14-15 | 2 | 2 | - | 2 | 2 | 5.0 | | | | | |
| IZ | 16 | - | - | - | 2 | 2 | 6.0 | | | | | |
| Knox | 17 | - | 4 | 2 | 4 | 6 | 9.7 | | | | | |
| | 18 | - | 2 | - | - | 0 | - | | | | | |
| | 11-13 | 4 | 12 | - | 4 | 4 | 6.0 | | | | | |
| | 14-15 | 20 | 32 | 12 | 14 | 26 | 9.9 | | | | | |
| Madison | 16 | 6 | 36 | 6 | 14 | 20 | 12.8 | | | | | |
| | 17 | 16 | 42 | 12 | 24 | 36 | 9.6 | | | | | |
| | 18 | 4 | 2 | 16 | 38 | 54 | 12.6 | | | | | |
| | 14-15 | - | 4 | - | - | 0 | - | | | | | |
| D' | 16 | 2 | - | - | 2 | 2 | 12.0 | | | | | |
| Pierce | 17 | - | 2 | - | 2 | 2 | 9.0 | | | | | |
| | 18 | - | - | 4 | 2 | 6 | 7.7 | | | | | |
| | 11-13 | 2 | 6 | 2 | - | 2 | 6.0 | | | | | |
| | 14-15 | 2 | - | - | 2 | 2 | 8.0 | | | | | |
| Stanton | 16 | 2 | 6 | 2 | 2 | 4 | 2.5 | | | | | |
| | 17 | 6 | 2 | - | 4 | 4 | 12.0 | | | | | |
| | 18 | - | - | 4 | 4 | 8 | 5.2 | | | | | |
| | 11-13 | 2 | 2 | - | - | 0 | - | | | | | |
| Wayne | 14-15 | 2 | 4 | - | - | 0 | - | | | | | |

| | Youth Risk Levels and Length of Probation by County and Age Group | | | | | | | | | | | |
|---------------------|-------------------------------------------------------------------|----------------------------------|---------------|--------------|------------------------------------|-----------------------------|-------------------------------|--|--|--|--|--|
| County Age Group | | Youth Starting Probation | | | Discharged Probation | Average Length of Probation | | | | | | |
| | | JCBR/ Low/ Moderate Low | JCBI/ High | JCBR/ Low | JCBI/ High/ Moderate High | Total Youth | Avg Length of Probation | | | | | |
| | 16 | - | 4 | 2 | 2 | 4 | 18.0 | | | | | |
| Wayne | 17 | - | 4 | 6 | 2 | 8 | 12.0 | | | | | |
| | 18 | - | - | - | 6 | 6 | 23.3 | | | | | |
| District To | tal | 94 | 198 | 96 | 160 | 256 | 10.6 | | | | | |

| Youth Risk Levels and Length of Probation by County and Sex | | | | | | | | | | |
|----------------------------------------------------------------|--------|---------------------------|---------------|-----------|--------------------------------|--------------------------------|----------------------------|--|--|--|
| | | Youth Starting | Probation | | charged from obation | Average Length of Probation | | | | |
| County | Sex | JCBR/Low/ Moderate Low | JCBI/ High | JCBR/ Low | JCBI/High/ Moderate High | Total Youth | Avg Length of Probation | | | |
| Antelope | Female | - | 4 | - | 8 | 8 | 12.0 | | | |
| Antelope | Male | 6 | 10 | 10 | 6 | 16 | 9.9 | | | |
| C | Female | 6 | 6 | 2 | 4 | 6 | 6.0 | | | |
| Cuming | Male | 12 | 12 | 16 | 12 | 28 | 9.2 | | | |
| 1/ | Female | - | 4 | - | 4 | 4 | 14.5 | | | |
| Knox | Male | 2 | 4 | 2 | 4 | 6 | 3.7 | | | |
| | Female | 22 | 46 | 22 | 38 | 60 | 11.7 | | | |
| Madison | Male | 28 | 78 | 24 | 56 | 80 | 10.5 | | | |
| Pierce | Male | 2 | 6 | 4 | 6 | 10 | 8.8 | | | |
| 61 1 | Female | 2 | 8 | 2 | 4 | 6 | 3.7 | | | |
| Stanton | Male | 10 | 6 | 6 | 6 | 12 | 7.5 | | | |
| | Female | - | - | 4 | 4 | 8 | 9.8 | | | |
| Wayne | Male | 4 | 14 | 4 | 8 | 12 | 21.8 | | | |
| District Total | | 94 | 198 | 96 | 160 | 256 | 10.6 | | | |

| | Youth | | | Length and Ra | of Probat ce | ion | |
|-------------|------------|----------------------------------|---------------|------------------|------------------------------------|----------------|-------------------------------|
| | | Youth Sta Probati | _ | 1 | Discharged Probation | | ge Length robation |
| County | Race | JCBR/ Low/ Moderate Low | JCBI/ High | JCBR/ Low | JCBI/ High/ Moderate High | Total Youth | Avg Length of Probation |
| Austriana | Black | - | 2 | - | 2 | 2 | 7.0 |
| Antelope | White | 6 | 12 | 10 | 12 | 22 | 10.9 |
| | Black | - | 2 | - | 2 | 2 | 6.0 |
| Cuming | White | 18 | 12 | 18 | 12 | 30 | 9.0 |
| | Other | - | 4 | - | 2 | 2 | 6.0 |
| I/m av | Am. Indian | 2 | 2 | - | 4 | 4 | 2.5 |
| Knox | White | - | 6 | 2 | 4 | 6 | 11.7 |
| | Am. Indian | 4 | 16 | 2 | 10 | 12 | 12.7 |
| | Asian/P.I. | 4 | - | - | 6 | 6 | 12.7 |
| Madison | Black | - | 12 | - | 8 | 8 | 8.2 |
| | White | 30 | 78 | 32 | 54 | 86 | 11.0 |
| | Other | 12 | 18 | 12 | 16 | 28 | 10.9 |
| D: | Asian/P.I. | - | 2 | - | - | 0 | - |
| Pierce | White | 2 | 4 | 4 | 6 | 10 | 8.8 |
| | Black | - | - | 2 | - | 2 | 5.0 |
| Stanton | White | 10 | 14 | 4 | 10 | 14 | 6.4 |
| | Other | 2 | - | 2 | - | 2 | 6.0 |
| | Black | - | 2 | - | 2 | 2 | 12.0 |
| Wayne | White | 4 | 12 | 6 | 8 | 14 | 16.3 |
| | Other | - | - | 2 | 2 | 4 | 22.0 |
| District To | tal | 94 | 198 | 96 | 160 | 256 | 10.6 |

| | | Youth Risk Lev | | ength of F I Ethnicity | | | | |
|----------------|--------------|------------------------------|---------------|---------------------------|--------------------------------|--------------------------------|----------------------------|--|
| | | Youth Starting | Probation | | scharged from obation | Average Length of Probation | | |
| County | Ethnicity | JCBR/Low/ Moderate Low | JCBI/ High | JCBR/ Low | JCBI/High/ Moderate High | Total Youth | Avg Length of Probation | |
| Antolono | Hispanic | - | 2 | - | - | 0 | - | |
| Antelope | Not Hispanic | 6 | 12 | 10 | 14 | 24 | 10.6 | |
| Cumina | Hispanic | 4 | - | 2 | - | 2 | 8.0 | |
| Cuming | Not Hispanic | 14 | 18 | 16 | 16 | 32 | 8.7 | |
| Knox | Not Hispanic | 2 | 8 | 2 | 8 | 10 | 8.0 | |
| Madison | Hispanic | 26 | 54 | 30 | 46 | 76 | 10.2 | |
| IVIAUISON | Not Hispanic | 24 | 70 | 16 | 48 | 64 | 12.3 | |
| Pierce | Not Hispanic | 2 | 6 | 4 | 6 | 10 | 8.8 | |
| Stanton | Hispanic | 4 | 6 | 2 | 6 | 8 | 5.8 | |
| Stanton | Not Hispanic | 8 | 8 | 6 | 6 | 12 | 6.8 | |
| Marma | Hispanic | - | 2 | 2 | 4 | 6 | 18.7 | |
| Wayne | Not Hispanic | 4 | 12 | 6 | 6 | 12 | 16.3 | |
| District Total | | 94 | 198 | 96 | 160 | 256 | 10.6 | |

Part (e) Juveniles Access to Counsel

Nebraska Revised Statute 24-1007 (e) juveniles with and without access to counsel in juvenile and adult court, both appointed and retained.

The Juveniles Access to Counsel table displays the percent of juveniles represented by an attorney in criminal cases from county court and district court and juvenile cases from county court and separate juvenile court. Data includes new cases filed and cases transferred from one county to another during calendar year 2021. Cases filed in 2021 may not have reached the sentencing/adjudication stage of proceedings. Cases for juveniles ages 13 and below must be filed and stay in juvenile court.

| | | | Juvenile . | Access to District | o Counse | el . | | | | | |
|----------------|------------|-------------------------------------|-------------------------|-----------------------|-------------------|-------------------------------------|-------------------------|-------------------|-------------------|--|--|
| | | | Criminal C | ourt Cases | | Juvenile Court Cases | | | | | |
| Demographic | Cohort | Total Criminal Court Cases | # Without Counsel | # With Counsel | % With Counsel | Total Juvenile Court Cases | # Without Counsel | # With Counsel | % With Counsel | | |
| | 11-13 | - | - | - | - | 26 | 3 | 23 | 88% | | |
| Age Group | 14-15 | 8 | 0 | 8 | 100% | 105 | 35 | 70 | 67% | | |
| Age Group | 16 | 9 | 7 | 2 | 22% | 76 | 25 | 51 | 67% | | |
| | 17 | 31 | 20 | 11 | 35% | 70 | 30 | 40 | 57% | | |
| | Female | 8 | 2 | 6 | 75% | 89 | 29 | 60 | 67% | | |
| Sex | Male | 32 | 22 | 10 | 31% | 180 | 61 | 119 | 66% | | |
| | Unknown | 8 | 3 | 5 | 62% | 8 | 3 | 5 | 62% | | |
| | Am. Indian | - | - | - | - | 7 | 1 | 6 | 86% | | |
| | Black | - | - | - | - | 3 | 0 | 3 | 100% | | |
| Race/Ethnicity | Hispanic | 11 | 8 | 3 | 27% | 12 | 3 | 9 | 75% | | |
| | White | 14 | 12 | 2 | 14% | 67 | 28 | 39 | 58% | | |
| | Unknown | 23 | 7 | 16 | 70% | 188 | 61 | 127 | 68% | | |
| District Total | | 48 | 27 | 21 | 44% | 277 | 93 | 184 | 66% | | |

| | Juvenile Access to Counsel by County and Age Group | | | | | | | | | |
|-------------|----------------------------------------------------|-------------------------------------|-------------------------|-------------------|-------------------|-------------------------------------|-------------------------|-------------------|-------------------|--|
| | | | Criminal C | ourt Cases | | | Juvenile C | ourt Cases | | |
| County | Age Group | Total Criminal Court Cases | # Without Counsel | # With Counsel | % With Counsel | Total Juvenile Court Cases | # Without Counsel | # With Counsel | % With Counsel | |
| | 14-15 | - | - | - | - | 9 | 0 | 9 | 100% | |
| Antelope | 16 | - | - | - | - | 2 | 1 | 1 | 50% | |
| | 17 | 1 | 1 | 0 | 0% | 4 | 3 | 1 | 25% | |
| | 11-13 | - | - | - | - | 5 | 0 | 5 | 100% | |
| Cumina | 14-15 | - | - | - | - | 17 | 10 | 7 | 41% | |
| Cuming | 16 | 1 | 1 | 0 | 0% | 13 | 6 | 7 | 54% | |
| | 17 | 2 | 1 | 1 | 50% | 12 | 3 | 9 | 75% | |
| | 14-15 | - | - | - | - | 3 | 1 | 2 | 67% | |
| Knox | 16 | - | - | - | - | 2 | 0 | 2 | 100% | |
| | 17 | - | - | - | - | 5 | 1 | 4 | 80% | |
| | 11-13 | - | - | - | - | 15 | 3 | 12 | 80% | |
| NA - di | 14-15 | 6 | 0 | 6 | 100% | 45 | 14 | 31 | 69% | |
| Madison | 16 | 7 | 6 | 1 | 14% | 42 | 13 | 29 | 69% | |
| | 17 | 21 | 12 | 9 | 43% | 31 | 11 | 20 | 65% | |
| | 11-13 | - | - | - | - | 1 | 0 | 1 | 100% | |
| Pierce | 14-15 | 1 | 0 | 1 | 100% | 2 | 0 | 2 | 100% | |
| | 17 | 6 | 5 | 1 | 17% | 2 | 1 | 1 | 50% | |
| | 11-13 | - | - | - | - | 2 | 0 | 2 | 100% | |
| Chamban | 14-15 | 1 | 0 | 1 | 100% | 22 | 9 | 13 | 59% | |
| Stanton | 16 | 1 | 0 | 1 | 100% | 14 | 3 | 11 | 79% | |
| | 17 | - | - | - | - | 10 | 7 | 3 | 30% | |
| | 11-13 | - | - | - | - | 3 | 0 | 3 | 100% | |
| 10/2000 | 14-15 | - | - | - | - | 7 | 1 | 6 | 86% | |
| Wayne | 16 | - | - | - | - | 3 | 2 | 1 | 33% | |
| | 17 | 1 | 1 | 0 | 0% | 6 | 4 | 2 | 33% | |
| District To | tal | 48 | 27 | 21 | 44% | 277 | 93 | 184 | 66% | |

| Juvenile Access to Counsel by County and Sex | | | | | | | | | | | | |
|-------------------------------------------------|---------|-------------------------------------|-------------------------|-------------------|-------------------|-------------------------------------|-------------------------|-------------------|-------------------|--|--|--|
| | | | Criminal C | ourt Cases | | | Juvenile Court Cases | | | | | |
| County | Sex | Total Criminal Court Cases | # Without Counsel | # With Counsel | % With Counsel | Total Juvenile Court Cases | # Without Counsel | # With Counsel | % With Counsel | | | |
| Amtalana | Female | - | - | - | - | 5 | 1 | 4 | 80% | | | |
| Antelope | Male | 1 | 1 | 0 | 0% | 10 | 3 | 7 | 70% | | | |
| Cumin a | Female | 1 | 1 | 0 | 0% | 15 | 5 | 10 | 67% | | | |
| Cuming | Male | 2 | 1 | 1 | 50% | 32 | 14 | 18 | 56% | | | |
| Knox | Female | - | - | - | - | 4 | 2 | 2 | 50% | | | |
| KIIOX | Male | - | - | - | - | 6 | 0 | 6 | 100% | | | |
| | Female | 6 | 1 | 5 | 83% | 43 | 13 | 30 | 70% | | | |
| Madison | Male | 20 | 14 | 6 | 30% | 86 | 27 | 59 | 69% | | | |
| | Unknown | 8 | 3 | 5 | 62% | 4 | 1 | 3 | 75% | | | |
| Pierce | Female | 1 | 0 | 1 | 100% | 2 | 0 | 2 | 100% | | | |
| Pierce | Male | 6 | 5 | 1 | 17% | 3 | 1 | 2 | 67% | | | |
| | Female | - | - | - | - | 17 | 7 | 10 | 59% | | | |
| Stanton | Male | 2 | 0 | 2 | 100% | 27 | 10 | 17 | 63% | | | |
| | Unknown | - | - | - | - | 4 | 2 | 2 | 50% | | | |
| \\/a\//a | Female | - | - | ı | - | 3 | 1 | 2 | 67% | | | |
| Wayne | Male | 1 | 1 | 0 | 0% | 16 | 6 | 10 | 62% | | | |
| District To | tal | 48 | 27 | 21 | 44% | 277 | 93 | 184 | 66% | | | |

| | | | | le Access | | | | | |
|-------------|--------------------|-------------------------------------|-------------------------|-------------------|-------------------|-------------------------------------|-------------------------|-------------------|-------------------|
| | | | Juvenile C | ourt Cases | | | Criminal C | ourt Cases | |
| County | Race/ Ethnicity | Total Juvenile Court Cases | # Without Counsel | # With Counsel | % With Counsel | Total Criminal Court Cases | # Without Counsel | # With Counsel | % With Counsel |
| | Black | 1 | 0 | 1 | 100% | - | - | - | - |
| Antelope | White | 10 | 4 | 6 | 60% | 1 | 1 | 0 | 0% |
| | Unknown | 4 | 0 | 4 | 100% | - | - | - | - |
| | Black | 2 | 0 | 2 | 100% | - | - | - | - |
| Cin a | Hispanic | 6 | 2 | 4 | 67% | - | - | - | - |
| Cuming | White | 36 | 16 | 20 | 56% | 3 | 2 | 1 | 33% |
| | Unknown | 3 | 1 | 2 | 67% | - | - | - | - |
| I/ | Am. Indian | 6 | 0 | 6 | 100% | - | - | - | - |
| Knox | White | 4 | 2 | 2 | 50% | - | - | - | - |
| | Hispanic | 1 | 0 | 1 | 100% | 8 | 6 | 2 | 25% |
| Madison | White | - | - | - | - | 6 | 5 | 1 | 17% |
| | Unknown | 132 | 41 | 91 | 69% | 20 | 7 | 13 | 65% |
| | Hispanic | - | - | - | - | 2 | 1 | 1 | 50% |
| Pierce | White | 2 | 0 | 2 | 100% | 4 | 4 | 0 | 0% |
| | Unknown | 3 | 1 | 2 | 67% | 1 | 0 | 1 | 100% |
| | Hispanic | 4 | 0 | 4 | 100% | - | - | - | - |
| Stanton | White | 4 | 3 | 1 | 25% | - | - | - | - |
| | Unknown | 40 | 16 | 24 | 60% | 2 | 0 | 2 | 100% |
| | Am. Indian | 1 | 1 | 0 | 0% | - | - | - | - |
| 10/01/22 | Hispanic | 1 | 1 | 0 | 0% | 1 | 1 | 0 | 0% |
| Wayne | White | 11 | 3 | 8 | 73% | - | - | - | - |
| | Unknown | 6 | 2 | 4 | 67% | - | - | - | - |
| District To | tal | 277 | 93 | 184 | 66% | 48 | 27 | 21 | 44% |

Part (a) Juvenile Petitions and Adjudications

Nebraska Revised Statute 24-1007 (a) Juveniles prosecuted in juvenile court under subdivision (1), (2), (3)(b), or (4) of section 43-247, including the total number of filings and adjudications.

The Juvenile Petitions and Adjudications tables report the number of new juvenile cases and corresponding percent of adjudications by case type and demographic group for cases filed in 2021. The data consists of both county court and separate juvenile court cases. Only the most serious offense is counted for cases with multiple charges, pleas or findings. Cases are counted in the Admit column if at least one charge was admitted to in court. Supplemental petitions are not included in this data set. Cases filed in 2021 may not have reached the adjudication stage of proceedings. Juvenile cases where the age is unknown, if any, are included in the report.

| | | | Juveni | ile Petit | ions ar | nd Adju Distric | | n by Ca | ase Type | e | | | | |
|------------------|------------|-----------------|------------------|-----------------------|---------|--------------------|-----------------------|---------|------------------|-----------------------|---------|------------------|-----------------------|--|
| | | Traffic Offense | | | St | Status Offense | | | Misdemeanor | | | Felony | | |
| Demo- graphic | Cohort | Filings | Adjudi- cated | % Adjudi- cated | Filings | Adjudi- cated | % Adjudi- cated | Filings | Adjudi- cated | % Adjudi- cated | Filings | Adjudi- cated | % Adjudi- cated | |
| | 14-15 | 2 | 1 | 50% | 1 | 0 | 0% | 25 | 14 | 56% | 1 | 0 | 0% | |
| Age Group | 16 | 0 | 0 | 0% | 5 | 1 | 20% | 22 | 11 | 50% | 3 | 2 | 67% | |
| | 17 | 0 | 0 | 0% | 2 | 1 | 50% | 16 | 9 | 56% | 5 | 2 | 40% | |
| | Female | 1 | 0 | 0% | 1 | 0 | 0% | 15 | 9 | 60% | 0 | 0 | 0% | |
| Sex | Male | 0 | 0 | 0% | 6 | 1 | 17% | 47 | 24 | 51% | 9 | 4 | 44% | |
| | Unknown | 1 | 1 | 100% | 1 | 1 | 100% | 1 | 1 | 100% | 0 | 0 | 0% | |
| | Am. Indian | 0 | 0 | 0% | 0 | 0 | 0% | 11 | 8 | 73% | 2 | 1 | 50% | |
| Race/ | Hispanic | 0 | 0 | 0% | 0 | 0 | 0% | 2 | 0 | 0% | 0 | 0 | 0% | |
| Ethnicity | White | 1 | 0 | 0% | 3 | 0 | 0% | 36 | 17 | 47% | 5 | 2 | 40% | |
| | Unknown | 1 | 1 | 100% | 5 | 2 | 40% | 14 | 9 | 64% | 2 | 1 | 50% | |
| District Tot | tal | 2 | 1 | 50% | 8 | 2 | 25% | 63 | 34 | 54% | 9 | 4 | 44% | |

| | Juvenile Cases and Adjudication by Case Type, County and Age Group | | | | | | | | | | | | |
|----------------|---------------------------------------------------------------------|---------|------------------|-----------------------|---------|------------------|-----------------------|---------|------------------|-----------------------|---------|------------------|-----------------------|
| | | Tr | affic Offe | nse | St | atus Offe | nse | N | 1isdemear | nor | Felony | | |
| County | Age Group | Filings | Adjudi- cated | % Adjudi- cated |
| Boyd | 17 | 0 | 0 | 0% | 0 | 0 | 0% | 1 | 0 | 0% | 0 | 0 | 0% |
| | 14-15 | 0 | 0 | 0% | 0 | 0 | 0% | 2 | 0 | 0% | 0 | 0 | 0% |
| Brown | 16 | 0 | 0 | 0% | 0 | 0 | 0% | 1 | 0 | 0% | 0 | 0 | 0% |
| | 17 | 0 | 0 | 0% | 0 | 0 | 0% | 1 | 0 | 0% | 0 | 0 | 0% |
| | 14-15 | 0 | 0 | 0% | 0 | 0 | 0% | 5 | 4 | 80% | 0 | 0 | 0% |
| Cherry | 16 | 0 | 0 | 0% | 0 | 0 | 0% | 4 | 2 | 50% | 2 | 1 | 50% |
| | 17 | 0 | 0 | 0% | 0 | 0 | 0% | 3 | 2 | 67% | 3 | 1 | 33% |
| | 14-15 | 0 | 0 | 0% | 1 | 0 | 0% | 2 | 1 | 50% | 1 | 0 | 0% |
| Custer | 16 | 0 | 0 | 0% | 2 | 0 | 0% | 2 | 0 | 0% | 1 | 1 | 100% |
| | 17 | 0 | 0 | 0% | 1 | 1 | 100% | 0 | 0 | 0% | 0 | 0 | 0% |
| | 14-15 | 1 | 0 | 0% | 0 | 0 | 0% | 1 | 0 | 0% | 0 | 0 | 0% |
| Garfield | 16 | 0 | 0 | 0% | 0 | 0 | 0% | 2 | 2 | 100% | 0 | 0 | 0% |
| | 17 | 0 | 0 | 0% | 0 | 0 | 0% | 2 | 2 | 100% | 0 | 0 | 0% |
| | 14-15 | 0 | 0 | 0% | 0 | 0 | 0% | 2 | 0 | 0% | 0 | 0 | 0% |
| Greeley | 16 | 0 | 0 | 0% | 1 | 0 | 0% | 2 | 0 | 0% | 0 | 0 | 0% |
| | 17 | 0 | 0 | 0% | 0 | 0 | 0% | 2 | 1 | 50% | 0 | 0 | 0% |
| | 14-15 | 0 | 0 | 0% | 0 | 0 | 0% | 5 | 3 | 60% | 0 | 0 | 0% |
| Holt | 16 | 0 | 0 | 0% | 0 | 0 | 0% | 5 | 4 | 80% | 0 | 0 | 0% |
| | 17 | 0 | 0 | 0% | 0 | 0 | 0% | 3 | 3 | 100% | 1 | 1 | 100% |
| | 14-15 | 0 | 0 | 0% | 0 | 0 | 0% | 4 | 3 | 75% | 0 | 0 | 0% |
| Howard | 16 | 0 | 0 | 0% | 0 | 0 | 0% | 4 | 2 | 50% | 0 | 0 | 0% |
| | 17 | 0 | 0 | 0% | 0 | 0 | 0% | 3 | 1 | 33% | 0 | 0 | 0% |
| Keya Paha | 16 | 0 | 0 | 0% | 0 | 0 | 0% | 1 | 0 | 0% | 0 | 0 | 0% |
| Rock | 16 | 0 | 0 | 0% | 1 | 1 | 100% | 0 | 0 | 0% | 0 | 0 | 0% |
| | 14-15 | 0 | 0 | 0% | 0 | 0 | 0% | 3 | 2 | 67% | 0 | 0 | 0% |
| Sherman | 16 | 0 | 0 | 0% | 1 | 0 | 0% | 1 | 1 | 100% | 0 | 0 | 0% |
| | 17 | 0 | 0 | 0% | 0 | 0 | 0% | 1 | 0 | 0% | 0 | 0 | 0% |
| | 14-15 | 1 | 1 | 100% | 0 | 0 | 0% | 1 | 1 | 100% | 0 | 0 | 0% |
| Valley | 17 | 0 | 0 | 0% | 1 | 0 | 0% | 0 | 0 | 0% | 1 | 0 | 0% |
| District Total | | 2 | 1 | 50% | 8 | 2 | 25% | 63 | 34 | 54% | 9 | 4 | 44% |

| | | | Juve | nile Ca | | d Adjud unty an | | by Cas | e Type, | | | | |
|---------------|---------|---------|------------------|-----------------------|----------------|--------------------|-----------------------|---------|------------------|-----------------------|---------|------------------|-----------------------|
| | | Tr | raffic Offe | nse | Status Offense | | | N | ⁄lisdemear | nor | Felony | | |
| County | Sex | Filings | Adjudi- cated | % Adjudi- cated | Filings | Adjudi- cated | % Adjudi- cated | Filings | Adjudi- cated | % Adjudi- cated | Filings | Adjudi- cated | % Adjudi- cated |
| Boyd | Male | 0 | 0 | 0% | 0 | 0 | 0% | 1 | 0 | 0% | 0 | 0 | 0% |
| B | Female | 0 | 0 | 0% | 0 | 0 | 0% | 3 | 0 | 0% | 0 | 0 | 0% |
| Brown | Male | 0 | 0 | 0% | 0 | 0 | 0% | 1 | 0 | 0% | 0 | 0 | 0% |
| Charn | Female | 0 | 0 | 0% | 0 | 0 | 0% | 4 | 3 | 75% | 0 | 0 | 0% |
| Cherry | Male | 0 | 0 | 0% | 0 | 0 | 0% | 8 | 5 | 62% | 5 | 2 | 40% |
| | Female | 0 | 0 | 0% | 0 | 0 | 0% | 1 | 1 | 100% | 0 | 0 | 0% |
| Custer | Male | 0 | 0 | 0% | 3 | 0 | 0% | 3 | 0 | 0% | 2 | 1 | 50% |
| | Unknown | 0 | 0 | 0% | 1 | 1 | 100% | 0 | 0 | 0% | 0 | 0 | 0% |
| | Female | 1 | 0 | 0% | 0 | 0 | 0% | 1 | 1 | 100% | 0 | 0 | 0% |
| Garfield | Male | 0 | 0 | 0% | 0 | 0 | 0% | 3 | 2 | 67% | 0 | 0 | 0% |
| | Unknown | 0 | 0 | 0% | 0 | 0 | 0% | 1 | 1 | 100% | 0 | 0 | 0% |
| C | Female | 0 | 0 | 0% | 1 | 0 | 0% | 1 | 0 | 0% | 0 | 0 | 0% |
| Greeley | Male | 0 | 0 | 0% | 0 | 0 | 0% | 5 | 1 | 20% | 0 | 0 | 0% |
| 11-14 | Female | 0 | 0 | 0% | 0 | 0 | 0% | 2 | 2 | 100% | 0 | 0 | 0% |
| Holt | Male | 0 | 0 | 0% | 0 | 0 | 0% | 11 | 8 | 73% | 1 | 1 | 100% |
| Howard | Male | 0 | 0 | 0% | 0 | 0 | 0% | 11 | 6 | 55% | 0 | 0 | 0% |
| Keya Paha | Male | 0 | 0 | 0% | 0 | 0 | 0% | 1 | 0 | 0% | 0 | 0 | 0% |
| Rock | Male | 0 | 0 | 0% | 1 | 1 | 100% | 0 | 0 | 0% | 0 | 0 | 0% |
| Chawara | Female | 0 | 0 | 0% | 0 | 0 | 0% | 3 | 2 | 67% | 0 | 0 | 0% |
| Sherman | Male | 0 | 0 | 0% | 1 | 0 | 0% | 2 | 1 | 50% | 0 | 0 | 0% |
| Vallari | Male | 0 | 0 | 0% | 1 | 0 | 0% | 1 | 1 | 100% | 1 | 0 | 0% |
| Valley | Unknown | 1 | 1 | 100% | 0 | 0 | 0% | 0 | 0 | 0% | 0 | 0 | 0% |
| District Tota | l | 2 | 1 | 50% | 8 | 2 | 25% | 63 | 34 | 54% | 9 | 4 | 44% |

| | | | Juve | | | | cation l e/Ethni | | e Type, | | | | |
|--------------|------------|-----------------|------------------|-----------------------|----------------|------------------|-----------------------|---------|------------------|-----------------------|---------|------------------|-----------------------|
| | | Traffic Offense | | | Status Offense | | | N | /lisdemear | nor | Felony | | |
| County | Race | Filings | Adjudi- cated | % Adjudi- cated | Filings | Adjudi- cated | % Adjudi- cated | Filings | Adjudi- cated | % Adjudi- cated | Filings | Adjudi- cated | % Adjudi- cated |
| Boyd | Unknown | 0 | 0 | 0% | 0 | 0 | 0% | 1 | 0 | 0% | 0 | 0 | 0% |
| Proum | Hispanic | 0 | 0 | 0% | 0 | 0 | 0% | 1 | 0 | 0% | 0 | 0 | 0% |
| Brown | White | 0 | 0 | 0% | 0 | 0 | 0% | 3 | 0 | 0% | 0 | 0 | 0% |
| | Am. Indian | 0 | 0 | 0% | 0 | 0 | 0% | 10 | 7 | 70% | 2 | 1 | 50% |
| Cherry | White | 0 | 0 | 0% | 0 | 0 | 0% | 0 | 0 | 0% | 1 | 0 | 0% |
| | Unknown | 0 | 0 | 0% | 0 | 0 | 0% | 2 | 1 | 50% | 2 | 1 | 50% |
| | Hispanic | 0 | 0 | 0% | 0 | 0 | 0% | 1 | 0 | 0% | 0 | 0 | 0% |
| Custer | White | 0 | 0 | 0% | 1 | 0 | 0% | 2 | 0 | 0% | 2 | 1 | 50% |
| | Unknown | 0 | 0 | 0% | 3 | 1 | 33% | 1 | 1 | 100% | 0 | 0 | 0% |
| 6 6 1 1 | White | 1 | 0 | 0% | 0 | 0 | 0% | 2 | 2 | 100% | 0 | 0 | 0% |
| Garfield | Unknown | 0 | 0 | 0% | 0 | 0 | 0% | 3 | 2 | 67% | 0 | 0 | 0% |
| Greeley | White | 0 | 0 | 0% | 1 | 0 | 0% | 6 | 1 | 17% | 0 | 0 | 0% |
| Holt | White | 0 | 0 | 0% | 0 | 0 | 0% | 13 | 10 | 77% | 1 | 1 | 100% |
| | White | 0 | 0 | 0% | 0 | 0 | 0% | 4 | 1 | 25% | 0 | 0 | 0% |
| Howard | Unknown | 0 | 0 | 0% | 0 | 0 | 0% | 7 | 5 | 71% | 0 | 0 | 0% |
| Keya Paha | White | 0 | 0 | 0% | 0 | 0 | 0% | 1 | 0 | 0% | 0 | 0 | 0% |
| Rock | Unknown | 0 | 0 | 0% | 1 | 1 | 100% | 0 | 0 | 0% | 0 | 0 | 0% |
| Classic | Am. Indian | 0 | 0 | 0% | 0 | 0 | 0% | 1 | 1 | 100% | 0 | 0 | 0% |
| Sherman | White | 0 | 0 | 0% | 1 | 0 | 0% | 4 | 2 | 50% | 0 | 0 | 0% |
| V-II- | White | 0 | 0 | 0% | 0 | 0 | 0% | 1 | 1 | 100% | 1 | 0 | 0% |
| Valley | Unknown | 1 | 1 | 100% | 1 | 0 | 0% | 0 | 0 | 0% | 0 | 0 | 0% |
| District Tot | al | 2 | 1 | 50% | 8 | 2 | 25% | 63 | 34 | 54% | 9 | 4 | 44% |

Part (b) Juveniles Prosecuted in Adult Criminal Court - Case Type

Nebraska Revised Statute 24-1007 (b) Juveniles prosecuted in adult criminal court for felonies, misdemeanors, and traffic offenses. The information shall include juveniles sentenced to terms in adult jails and prisons and juveniles placed on adult probation.

Juveniles Prosecuted in Adult Criminal Court tables consist of criminal and traffic cases in county court and criminal cases in district court that reached the point of sentencing in 2021. Cases with multiple charges are counted once per case and reported as the most severe offense. Cases for juveniles ages 13 and below must be filed and stay in juvenile court; however, judges have the authority to allow these cases in criminal court. Therefore, only juveniles ages 14 through 17 at the time of the offense appear in adult criminal court data.

| Juveniles Prosecuted in Adult Criminal Court by Case Type District | | | | | | | | | | |
|--------------------------------------------------------------------------|--------|----------------|---------------|----------------|-----------------------------------------------|--|--|--|--|--|
| | | All C | Cases | Misde | meanor | | | | | |
| Demographic | Cohort | Total Cases | % of Total | Total Cases | % of Total for Case Type Group | | | | | |
| Age Group | 17 | 1 | 100% | 1 | 100% | | | | | |
| Race/Ethnicity | White | 1 | 100% | 1 | 100% | | | | | |
| Sex | Male | 1 | 100% | 1 | 100% | | | | | |
| District Total | | 1 | 100% | 1 | 100% | | | | | |

| Juven | | by (| Case Ty | lult Criminal (pe, e Group | Court |
|------------|--------------|--------------|---------|-----------------------------------|--------|
| County | Age Group | All Cases | Traffic | Misdemeanor | Felony |
| | отоир | # | # | # | # |
| Brown | 17 | 1 | 0 | 1 | 0 |
| District 7 | Γotal | 1 | 0 | 1 | 0 |

| Juveniles Prosecuted in Adult Criminal Court by Case Type, County and Sex | | | | | | | | |
|---------------------------------------------------------------------------------|------|--------------|---------|-------------|--------|--|--|--|
| County | Sex | All Cases | Traffic | Misdemeanor | Felony | | | |
| | | # | # | # | # | | | |
| Brown | Male | 1 | 0 | 1 | 0 | | | |
| District Total | | 1 | 0 | 1 | 0 | | | |

Juveniles Prosecuted in Adult Criminal Court by Case Type, County and Race/Ethnicity

| County | Race | All Cases | Misdemeanor | |
|------------|-------|--------------|-------------|--|
| | | # | # | |
| Brown | White | 1 | 1 | |
| District 7 | Total | 1 | 1 | |

Part (b) Juveniles Prosecuted in Adult Criminal Court - Sentence

Nebraska Revised Statute 24-1007 (b) Juveniles prosecuted in adult criminal court for felonies, misdemeanors, and traffic offenses. The information shall include juveniles sentenced to terms in adult jails and prisons and juveniles placed on adult probation.

Juveniles Prosecuted in Adult Criminal Court tables include criminal and traffic cases in county court and criminal cases in district court that reached the point of sentencing in 2021. All sentencing types are included where multiple sentencing types occur within a case (ex. probation/jail). Youth who are sentenced to probation in Adult Court are supervised by Adult Probation. Average age at judgment is the mean calculated for each cohort at the time of their judgment date.

| | Juveniles Prosecuted in Adult Criminal Court by Sentencing District | | | | | | | | | | | |
|----------------|---------------------------------------------------------------------|---------------------|---------------|--------------------------------|--------------------|----------------|--------------------------------|--------------------|----------------|--------------------------------|--------------------|----------------|
| | | Total Cases Probati | | | robation | ation Jail | | | Prison | | | |
| Demographic | Cohort | Number of Cases | % of Total | Average Age at Judgement | Number of Cases | % of Cohort | Average Age at Judgement | Number of Cases | % of Cohort | Average Age at Judgement | Number of Cases | % of Cohort |
| Age Group | 17 | 1 | 100% | 18 | 1 | 100% | 18 | 0 | 0% | 18 | 0 | 0% |
| Sex | Male | 1 | 100% | 18 | 1 | 100% | 18 | 0 | 0% | 18 | 0 | 0% |
| Race/Ethnicity | White | 1 | 100% | 18 | 1 | 100% | 18 | 0 | 0% | 18 | 0 | 0% |
| District Total | | 1 | 100% | 18 | 1 | 100% | 18 | 0 | 0% | 18 | 0 | 0% |

Juveniles Prosecuted in Adult Criminal Court by Sentence, County and Age Group Total Probation Jail Prison Cases Age County Average Average Average Group Number Number Number Number Age at Age at Age at of Cases of Cases of Cases of Cases Judgement Judgement Judgement 17 1 18 18 0 Brown 1 18 0 18 0 18 District Total 1 18 1 0

Juveniles Prosecuted in Adult Criminal Court by Sentence, **County and Sex** Total Probation Jail Prison Cases County Sex Average Average Average Number Number Number Number Age at Age at Age at of Cases of Cases of Cases of Cases Judgement Judgement Judgement 18 18 0 18 0 Brown Male 1 1 District Total 18 0 0 1 18 1 18

Juveniles Prosecuted in Adult Criminal Court by Sentence, County and Race/Ethnicity Total Probation Jail Prison Cases County Race Average Average Average Number Number Number Number Age at Age at Age at of Cases of Cases of Cases of Cases Judgement Judgement Judgement White 18 18 18 0 Brown 1 1 0 18 0 District Total 1 18 1 18 0

Part (c) Motions to Transfer Cases and Cases Transferred

Nebraska Revised Statute 24-1007 (c) The number of motions to transfer and the number of cases transferred to adult court from juvenile court and from adult criminal court to juvenile court.

The data represents motions to transfer filed in 2021 and transfers between court types which occurred in 2021. Therefore, the exact same subset of cases may not be represented in both columns. There can be multiple motions to transfer within a single case which, if filed in the same calendar year, would all be included in the counts below. Some cases may have a motion to transfer, but no transfer actually occurs.

| Motions to Transfer Courts and Transfers District | | | | | | | | | | |
|------------------------------------------------------|------------|---------------------------------------------|---------------|------------------------------|---------------|---------------------------------------------|---------------|---------------------------|---------------|--|
| | | Juveni | le Court | t to Adult C | ourt | Adu | lt Court | to Juvenile Cour | t | |
| Demographic | Cohort | Motion to Transfer Juv to Adult | % of Total | Transfers Juv to Adult | % of Total | Motion to Transfer Adult to Juv | % of Total | Transfers Adult to Juv | % of Total | |
| Ago Croup | 14-15 | 0 | - | 0 | - | 1 | 50% | 2 | 40% | |
| Age Group | 17 | 2 | 100% | 0 | - | 1 | 50% | 3 | 60% | |
| | Am. Indian | 0 | - | 0 | - | 0 | - | 3 | 60% | |
| Race/Ethnicity | White | 2 | 100% | 0 | - | 1 | 100% | 2 | 40% | |
| | Unknown | 0 | - | 0 | - | 1 | - | 0 | - | |
| Sav | Female | 0 | - | 0 | - | 1 | 50% | 2 | 40% | |
| Sex | Male | 2 | 100% | 0 | - | 1 | 50% | 3 | 60% | |
| District Total | | 2 | - | 0 | - | 2 | - | 5 | - | |

| Motions to Transfer Courts and Transfers, County and Age Group | | | | | | | | | |
|-------------------------------------------------------------------|--------------|--------------------------|------------------------|----------------------------------|---------------------|--|--|--|--|
| | | - | e Court to It Court | Adult Court to Juvenile Court | | | | | |
| County | Age Group | Motion to Transfer | to Cases | | Cases Transfered | | | | |
| Cl | 14-15 | 0 | 0 | 1 | 2 | | | | |
| Cherry | 17 | 0 | 0 | 0 | 1 | | | | |
| Holt | 17 | 1 | 0 | 1 | 1 | | | | |
| Howard | 17 | 0 | 0 | 0 | 1 | | | | |
| Valley | 17 | 1 0 | | 0 | 0 | | | | |
| District Total | | 2 | 0 | 2 | 5 | | | | |

| Motions to Transfer Courts and Transfers, County and Sex | | | | | | | | | |
|-------------------------------------------------------------|--------|--------------------------|------------------------|----------------------------------|---------------------|--|--|--|--|
| | | | e Court to It Court | Adult Court to Juvenile Court | | | | | |
| County | Sex | Motion to Transfer | Cases Transfered | Motion to Transfer | Cases Transfered | | | | |
| Cherry | Male | 0 | 0 | 1 | 3 | | | | |
| Halk | Female | 0 | 0 | 1 | 1 | | | | |
| Holt | Male | 1 | 0 | 0 | 0 | | | | |
| Howard | Female | 0 | 0 | 0 | 1 | | | | |
| Valley | Male | 1 0 | | 0 | 0 | | | | |
| District Total | | 2 | 0 | 2 | 5 | | | | |

| Motions to Transfer Courts and Transfers, County and Race/Ethnicity | | | | | | | | | |
|------------------------------------------------------------------------|--------------------|--------------------------|------------------------|----------------------------------|---------------------|--|--|--|--|
| | | | e Court to It Court | Adult Court to Juvenile Court | | | | | |
| County | Race/ Ethnicity | Motion to Transfer | Cases Transfered | Motion to Transfer | Cases Transfered | | | | |
| Ch a um i | Am. Indian | 0 | 0 | 0 | 3 | | | | |
| Cherry | Unknown | 0 | 0 | 1 | 0 | | | | |
| Holt | White | 1 | 0 | 1 | 1 | | | | |
| Howard | White | 0 | 0 | 0 | 1 | | | | |
| Valley | White | 1 0 | | 0 | 0 | | | | |
| District T | District Total | | 0 | 2 | 5 | | | | |

Part (d) Juvenile Probation Activity

Nebraska Revised Statute 24-1007 (d) Juveniles placed on juvenile probation, the number of juveniles on probation in out-of-home care, the number of juveniles completing probation, the number of motions to revoke probation and probation revocations, and the average length of time on probation.

The Juvenile Probation Activity - Youth data is provided from the Administrative Office of Probation's case management system, Nebraska Probation Application for Community Safety (NPACS). The table reports the number and percent of youth with various activity during the year. Youth are counted once in each category, regardless of the number of out-of-home placements, motions to revoke, or cases they may have in the year. Age groups are calculated specific to the activity as footnoted.

| Juvenile Probation Activity District | | | | | | | | | |
|-----------------------------------------|--------------|------------------------|---------------|------------------------------|---------------|-------------------------|---------------|--|--|
| Demographic | Cohort | Placed on Probation | | Out-of- home Placement | | Satisfactory Release | | | |
| | | # of Youth | % of Total | # of Youth | % of Total | # of Youth | % of Total | | |
| | 11-13 | 14 | 13% | 4 | 11% | 20 | 22% | | |
| | 14-15 | 24 | 23% | 16 | 42% | 34 | 38% | | |
| Age Group | 16 | 24 | 23% | 6 | 16% | 6 | 7% | | |
| | 17 | 30 | 28% | 6 | 16% | 26 | 29% | | |
| | 18 | 14 | 13% | 6 | 16% | 4 | 4% | | |
| Sex | Female | 18 | 17% | 18 | 47% | 24 | 27% | | |
| sex | Male | 88 | 83% | 20 | 53% | 66 | 73% | | |
| | Black | 0 | 0% | 2 | 5% | 0 | 0% | | |
| Race | Indian | 18 | 17% | 4 | 11% | 10 | 11% | | |
| Race | Other | 2 | 2% | 4 | 11% | 4 | 4% | | |
| | White | 86 | 81% | 28 | 74% | 76 | 84% | | |
| Ethnicity | Hispanic | 4 | 4% | 4 | 11% | 6 | 7% | | |
| Ethnicity | Not Hispanic | 102 | 96% | 34 | 89% | 84 | 93% | | |
| District Total | | 106 | 100% | 38 | 100% | 90 | 100% | | |

^{1.} Age at which the probation term began. 2. Age at the first admission to out-of-home placement. 3. Age as of the file date for motion to revoke. 4. Age as of the disposition date for motion to revoke. 5. Age as of the disposition date for discharge from probation.

| Juvenile Probation Activity District | | | | | | | | | |
|--------------------------------------|-------|----------------|---------------|-----------------------|---------------|-------------------------|---------------|--|--|
| County | Age | Place Proba | | Out- hor Placer | me | Satisfactory Release | | | |
| | Group | # of Youth | % of Total | # of Youth | % of Total | # of Youth | % of Total | | |
| | 14-15 | 0 | 0% | 0 | 0% | 2 | 2% | | |
| Brown | 17 | 2 | 2% | 0 | 0% | 8 | 9% | | |
| | 18 | 0 | 0% | 2 | 5% | 0 | 0% | | |
| | 11-13 | 8 | 8% | 0 | 0% | 10 | 11% | | |
| | 14-15 | 2 | 2% | 2 | 5% | 2 | 2% | | |
| Cherry | 16 | 2 | 2% | 0 | 0% | 0 | 0% | | |
| | 17 | 8 | 8% | 0 | 0% | 2 | 2% | | |
| | 18 | 2 | 2% | 0 | 0% | 0 | 0% | | |
| | 11-13 | 2 | 2% | 2 | 5% | 6 | 7% | | |
| Custer | 14-15 | 6 | 6% | 10 | 26% | 4 | 4% | | |
| | 16 | 2 | 2% | 0 | 0% | 0 | 0% | | |
| | 14-15 | 0 | 0% | 0 | 0% | 2 | 2% | | |
| Garfield | 16 | 4 | 4% | 0 | 0% | 0 | 0% | | |
| Garrieta | 17 | 4 | 4% | 0 | 0% | 0 | 0% | | |
| | 18 | 0 | 0% | 2 | 5% | 2 | 2% | | |
| Greeley | 17 | 0 | 0% | 2 | 5% | 0 | 0% | | |
| | 11-13 | 2 | 2% | 2 | 5% | 4 | 4% | | |
| | 14-15 | 6 | 6% | 0 | 0% | 4 | 4% | | |
| Holt | 16 | 4 | 4% | 2 | 5% | 2 | 2% | | |
| | 17 | 2 | 2% | 2 | 5% | 2 | 2% | | |
| | 18 | 4 | 4% | 0 | 0% | 2 | 2% | | |
| | 14-15 | 6 | 6% | 2 | 5% | 6 | 7% | | |
| Howard | 16 | 6 | 6% | 2 | 5% | 4 | 4% | | |
| HOWard | 17 | 10 | 9% | 0 | 0% | 12 | 13% | | |
| | 18 | 4 | 4% | 2 | 5% | 0 | 0% | | |
| | 14-15 | 0 | 0% | 0 | 0% | 14 | 16% | | |
| Rock | 16 | 2 | 2% | 2 | 5% | 0 | 0% | | |
| | 18 | 2 | 2% | 0 | 0% | 0 | 0% | | |
| Sherman | 14-15 | 2 | 2% | 0 | 0% | 0 | 0% | | |

| | Juvenile Probation Activity District | | | | | | | | | | | |
|-------------|--------------------------------------|----------------|---------------|----------------------|---------------|-------------------------|---------------|--|--|--|--|--|
| County | Age | Place Proba | | Out- hor Place | me | Satisfactory Release | | | | | | |
| | Group | # of Youth | % of Total | # of Youth | % of Total | # of Youth | % of Total | | | | | |
| | 16 | 2 | 2% | 0 | 0% | 0 | 0% | | | | | |
| Sherman | 17 | 4 | 4% | 0 | 0% | 2 | 2% | | | | | |
| | 18 | 2 | 2% | 0 | 0% | 0 | 0% | | | | | |
| | 11-13 | 2 | 2% | 0 | 0% | 0 | 0% | | | | | |
| Valley | 14-15 | 2 | 2% | 2 | 5% | 0 | 0% | | | | | |
| Valley | 16 | 2 | 2% | 0 | 0% | 0 | 0% | | | | | |
| | 17 | 0 | 0% | 2 | 5% | 0 | 0% | | | | | |
| District To | otal | 106 | 100% | 38 | 100% | 90 | 100% | | | | | |

| | Ju | venile F | Probat Distri | | tivity | | | |
|-------------|--------|----------------|------------------|----------------------|---------------|-------------------------|---------------|--|
| County | Sex | Place Proba | | Out- hor Place | ne | Satisfactory Release | | |
| | | # of Youth | % of Total | # of Youth | % of Total | # of Youth | % of Total | |
| Brown | Female | 0 | 0% | 2 | 5% | 6 | 7% | |
| Brown | Male | 2 | 2% | 0 | 0% | 4 | 4% | |
| Charm. | Female | 8 | 8% | 2 | 5% | 8 | 9% | |
| Cherry | Male | 14 | 13% | 0 | 0% | 6 | 7% | |
| Custon | Female | 2 | 2% | 6 | 16% | 2 | 2% | |
| Custer | Male | 8 | 8% | 6 | 16% | 8 | 9% | |
| Garfield | Female | 2 | 2% | 0 | 0% | 0 | 0% | |
| Garrield | Male | 6 | 6% | 2 | 5% | 4 | 4% | |
| Greeley | Female | 0 | 0% | 2 | 5% | 0 | 0% | |
| Liele | Female | 0 | 0% | 2 | 5% | 4 | 4% | |
| Holt | Male | 18 | 17% | 4 | 11% | 10 | 11% | |
| Howard | Female | 0 | 0% | 2 | 5% | 4 | 4% | |
| Howard | Male | 26 | 25% | 4 | 11% | 18 | 20% | |
| Rock | Male | 4 | 4% | 2 | 5% | 14 | 16% | |
| Charmer | Female | 6 | 6% | 0 | 0% | 0 | 0% | |
| Sherman | Male | 4 | 4% | 0 | 0% | 2 | 2% | |
| Valley | Female | 0 | 0% | 2 | 5% | 0 | 0% | |
| Valley | Male | 6 | 6% | 2 | 5% | 0 | 0% | |
| District To | tal | 106 | 100% | 38 | 100% | 90 | 100% | |

| | Ju | venile I | Probat Distri | | tivity | | |
|-------------|--------|----------------|------------------|----------------------|---------------|-------------------------|---------------|
| County | Race | Place Proba | | Out- hor Place | ne | Satisfactory Release | |
| | | # of Youth | % of Total | # of Youth | % of Total | # of Youth | % of Total |
| Brown | White | 2 | 2% | 2 | 5% | 10 | 11% |
| Chaun. | Indian | 16 | 15% | 2 | 5% | 8 | 9% |
| Cherry | White | 6 | 6% | 0 | 0% | 6 | 7% |
| | Other | 2 | 2% | 2 | 5% | 2 | 2% |
| Custer | White | 8 | 8% | 8 | 21% | 8 | 9% |
| | Indian | 0 | 0% | 2 | 5% | 0 | 0% |
| Garfield | White | 8 | 8% | 2 | 5% | 4 | 4% |
| Greeley | Other | 0 | 0% | 2 | 5% | 0 | 0% |
| I I a la | White | 18 | 17% | 6 | 16% | 12 | 13% |
| Holt | Other | 0 | 0% | 0 | 0% | 2 | 2% |
| Howard | White | 26 | 25% | 6 | 16% | 22 | 24% |
| Rock | White | 4 | 4% | 2 | 5% | 14 | 16% |
| Charman | Indian | 2 | 2% | 0 | 0% | 2 | 2% |
| Sherman | White | 8 | 8% | 0 | 0% | 0 | 0% |
| \/=II= | White | 6 | 6% | 2 | 5% | 0 | 0% |
| Valley | Black | 0 | 0% | 2 | 5% | 0 | 0% |
| District To | tal | 106 | 100% | 38 | 100% | 90 | 100% |

| | Juvenile Probation Activity District | | | | | | | | | | |
|-------------|-----------------------------------------|----------------|---------------|----------------------|---------------|-------------------------|---------------|--|--|--|--|
| County | Ethnicity | Place Proba | | Out- hor Place | ne | Satisfactory Release | | | | | |
| | | # of Youth | % of Total | # of Youth | % of Total | # of Youth | % of Total | | | | |
| Brown | Not Hispanic | 2 | 2% | 2 | 5% | 10 | 11% | | | | |
| Cla a min | Hispanic | 2 | 2% | 0 | 0% | 2 | 2% | | | | |
| Cherry | Not Hispanic | | 19% | 2 | 5% | 12 | 13% | | | | |
| C t | Hispanic | 2 | 2% | 2 | 5% | 2 | 2% | | | | |
| Custer | Not Hispanic | 8 | 8% | 10 | 26% | 8 | 9% | | | | |
| Garfield | Not Hispanic | 8 | 8% | 2 | 5% | 4 | 4% | | | | |
| Greeley | Hispanic | 0 | 0% | 2 | 5% | 0 | 0% | | | | |
| 11-15 | Hispanic | 0 | 0% | 0 | 0% | 2 | 2% | | | | |
| Holt | Not Hispanic | 18 | 17% | 6 | 16% | 12 | 13% | | | | |
| Howard | Not Hispanic | 26 | 25% | 6 | 16% | 22 | 24% | | | | |
| Rock | Not Hispanic | 4 | 4% | 2 | 5% | 14 | 16% | | | | |
| Sherman | Not Hispanic | 10 | 9% | 0 | 0% | 2 | 2% | | | | |
| Valley | Not Hispanic | 6 | 6% | 4 | 11% | 0 | 0% | | | | |
| District To | otal | 106 | 100% | 38 | 100% | 90 | 100% | | | | |

District 8

Part (d) Juvenile Probation - Youth Risk Level and Length of Probation

Nebraska Revised Statute 24-1007 (d) Juveniles placed on juvenile probation, the number of juveniles on probation in out-of-home care, the number of juveniles completing probation, the number of motions to revoke probation and probation revocations, and the average length of time on probation.

Youth Level of Service/Case Management Inventory (YLS/CMI) is an assessment tool used to systematically measure risk for recidivism and appropriate supervision intensity for youth on probation. The following table shows the classification results of youth that entered into Probation in 2021, and another set of youth that discharged from Probation in 2021. Youth that are assessed at low or moderate low risk are matched to JCBR supervision and those assessed at high or moderate high risk are matched to JCBI supervision intensity

| | Youth Risk Levels and Length of Probation District | | | | | | | | | | | |
|------------------|----------------------------------------------------|----------------------------------|---------------|--------------------|--------------|------------------------------------|-----------------------------|----------------|-------------------------------|--|--|--|
| | | Youth Starting Probation | | | | Discharged t | Average Length of Probation | | | | | |
| Demo- graphic | Cohort | JCBR/ Low/ Moderate Low | JCBI/ High | No Assessment** | JCBR/ Low | JCBI/ High/ Moderate High | No Assessment** | Total Youth | Avg Length of Probation | | | |
| | 11-13 | 8 | 6 | - | 6 | 6 | 1 | 12 | 9.2 | | | |
| | 14-15 | 10 | 14 | - | 8 | 8 | - | 16 | 11.2 | | | |
| Age Group | 16 | 14 | 10 | - | 14 | 6 | 1 | 20 | 13.2 | | | |
| | 17 | 16 | 14 | - | 10 | 2 | - | 12 | 8.2 | | | |
| | 18 | 2 | 10 | 2 | 8 | 12 | 2 | 22 | 17.7 | | | |
| Carr | Female | 4 | 14 | - | 6 | 14 | - | 20 | 13.1 | | | |
| Sex | Male | 46 | 40 | 2 | 40 | 20 | 2 | 62 | 12.6 | | | |
| | Am. Indian | 8 | 8 | 2 | 6 | 6 | - | 12 | 6.2 | | | |
| Race | Black | - | - | - | - | 2 | - | 2 | 16.0 | | | |
| Race | White | 42 | 44 | - | 38 | 24 | 2 | 64 | 13.4 | | | |
| | Other | - | 2 | - | 2 | 2 | - | 4 | 20.0 | | | |
| Ethnicity | Hispanic | 2 | 2 | - | 2 | 4 | - | 6 | 15.3 | | | |
| Ethnicity | Ethnicity Not Hispanic | | 52 | 2 | 44 | 30 | 2 | 76 | 12.5 | | | |
| District Tota | District Total | | 54 | 2 | 46 | 34 | 2 | 82 | 12.7 | | | |

| | | Y | outh F | Risk Levels and by County a | | | ation | | | |
|----------|--------------|----------------------------------|---------------|--------------------------------|--------------|------------------------------------|--------------------|-----------------------------|-------------------------------|--|
| | | Youth | Starting | g Probation | Youth | Discharged 1 | from Probation | Average Length of Probation | | |
| County | Age Group | JCBR/ Low/ Moderate Low | JCBI/ High | No Assessment** | JCBR/ Low | JCBI/ High/ Moderate High | No Assessment** | Total Youth | Avg Length of Probation | |
| | 14-15 | - | - | - | 2 | - | - | 2 | 6.0 | |
| Brown | 17 | 2 | - | - | - | - | - | 0 | - | |
| | 18 | 1 | - | • | 2 | 2 | - | 4 | 10.0 | |
| | 11-13 | 6 | 2 | - | 4 | 4 | - | 8 | 5.5 | |
| | 14-15 | - | 2 | 1 | 2 | 4 | - | 6 | 7.3 | |
| Cherry | 16 | 2 | - | - | - | - | - | 0 | - | |
| | 17 | 4 | 4 | - | - | - | - | 0 | - | |
| | 18 | - | - | 2 | 2 | - | - | 2 | 4.0 | |
| | 11-13 | 2 | - | - | 2 | 2 | - | 4 | 16.5 | |
| Custon | 14-15 | - | 6 | - | 2 | 2 | - | 4 | 9.0 | |
| Custer | 16 | - | 2 | - | 2 | - | - | 2 | 8.0 | |
| | 17 | - | - | - | 2 | - | - | 2 | 8.0 | |
| | 16 | 4 | - | - | 2 | - | - | 2 | 11.0 | |
| Garfield | 17 | 4 | - | - | - | - | - | 0 | - | |
| | 18 | - | - | - | 2 | - | - | 2 | 8.0 | |
| | 11-13 | - | 2 | - | - | - | - | 0 | - | |
| | 14-15 | 6 | - | - | 2 | - | - | 2 | 28.0 | |
| Holt | 16 | - | 4 | - | 6 | - | - | 6 | 15.7 | |
| | 17 | - | 2 | - | - | - | - | 0 | - | |
| | 18 | 2 | 2 | - | 2 | 4 | - | 6 | 20.3 | |
| | 14-15 | 4 | 2 | - | - | - | - | 0 | - | |
| | 16 | 6 | - | - | 4 | 2 | - | 6 | 13.0 | |
| Howard | 17 | 4 | 6 | - | 6 | 2 | - | 8 | 8.8 | |
| | 18 | - | 4 | - | - | 2 | 2 | 4 | 13.5 | |
| | 16 | - | 2 | - | 2 | 4 | - | 6 | 12.7 | |
| Rock | 18 | - | 2 | - | - | - | - | 0 | - | |
| | 14-15 | - | 2 | - | - | - | - | 0 | - | |
| Sherman | 16 | - | 2 | - | - | - | - | 0 | - | |
| | 17 | 2 | 2 | - | 2 | - | - | 2 | 6.0 | |

| | Youth Risk Levels and Length of Probation by County and Age Group | | | | | | | | | | |
|-------------|-------------------------------------------------------------------|-------|----------|--------------------|--------------|------------------------------------|--------------------|-----------------------------|-------------------------------|--|--|
| | | Youth | Starting | g Probation | Youth | Discharged f | from Probation | Average Length of Probation | | | |
| County | Age Group | - | | No Assessment** | JCBR/ Low | JCBI/ High/ Moderate High | No Assessment** | Total Youth | Avg Length of Probation | | |
| Sherman | 18 | - | 2 | - | - | - | - | 0 | - | | |
| | 11-13 | - | 2 | - | - | - | - | 0 | - | | |
| Vallan | 14-15 | - | 2 | - | - | 2 | - | 2 | 16.0 | | |
| Valley | 16 | 2 | - | - | - | - | - | 0 | - | | |
| | 18 | | - | - | 2 | - | 2 | 28.0 | | | |
| District To | trict Total 50 54 | | | 2 | 48 | 32 | 2 | 82 | 11.8 | | |

| | | ١ | outh I | Risk Levels and by Count | _ | | tion | | | |
|-------------|--------|------------------------------|---------------|-----------------------------|--------------|--------------------------------|--------------------|--------------------------------|-------------------------------|--|
| | | Youth | Starting | Probation | Youth | Discharged f | rom Probation | Average Length of Probation | | |
| County | Sex | JCBR/Low/ Moderate Low | JCBI/ High | No Assessment** | JCBR/ Low | JCBI/High/ Moderate High | No Assessment** | Total Youth | Avg Length of Probation | |
| Brown | Female | - | - | - | - | 2 | - | 2 | 14.0 | |
| BIOWII | Male | 2 | ı | - | 4 | - | - | 4 | 6.0 | |
| Cherry | Female | 2 | 6 | - | 2 | 6 | - | 8 | 5.5 | |
| Cherry | Male | 10 | 2 | 2 | 6 | 2 | 1 | 8 | 6.5 | |
| Custer | Female | - | 2 | - | 2 | - | - | 2 | 6.0 | |
| Male | Male | 2 | 6 | - | 6 | 4 | - | 10 | 12.2 | |
| Garfield | Female | 2 | ı | - | - | - | - | 0 | - | |
| Garrieto | Male | 6 | ı | - | 4 | - | - | 4 | 9.5 | |
| Holt | Female | - | ı | - | - | 2 | - | 2 | 46.0 | |
| пош | Male | 8 | 10 | - | 10 | 2 | - | 12 | 15.0 | |
| Howard | Female | - | ı | - | 2 | 2 | - | 4 | 13.5 | |
| noward | Male | 14 | 12 | - | 8 | 6 | 2 | 16 | 15.1 | |
| Rock | Male | - | 4 | - | 2 | 4 | - | 6 | 12.7 | |
| Sherman | Female | - | 6 | - | - | - | - | 0 | - | |
| Sileiffiail | Male | 2 | 2 | - | 2 | - | - | 2 | 6.0 | |
| Valley | Female | - | 1 | - | - | 2 | - | 2 | 16.0 | |
| valley | Male | 2 | 4 | - | - | 2 | - | 2 | 28.0 | |
| District To | tal | 50 | 54 | 2 | 48 | 34 | 2 | 2 84 | | |

| | | You | ıth Ris | k Levels and by County | _ | | tion | | | |
|-------------|------------|----------------------------------|---------------|---------------------------|--------------|------------------------------------|--------------------|-----------------------------|-------------------------------|--|
| | | Youth Starting Probation | | | | Discharged t | from Probation | Average Length of Probation | | |
| County | Race | JCBR/ Low/ Moderate Low | JCBI/ High | No Assessment** | JCBR/ Low | JCBI/ High/ Moderate High | No Assessment** | Total Youth | Avg Length of Probation | |
| Brown | White | 2 | - | - | 4 | 2 | - | 6 | 8.7 | |
| Cherry | Am. Indian | 6 | 8 | 2 | 4 | 6 | - | 10 | 6.2 | |
| Cherry | White | 6 | - | - | 4 | 2 | - | 6 | 5.7 | |
| Custer | White | 2 | 6 | - | 8 | 2 | - | 10 | 11.0 | |
| Custer | Other | - | 2 | - | - | 2 | - | 2 | 12.0 | |
| Garfield | White | 8 | - | - | 2 | - | - | 2 | 8.0 | |
| Holt | White | 8 | 10 | - | 8 | 4 | - | 12 | 18.0 | |
| HOIL | Other | - | - | - | 2 | - | - | 2 | 28.0 | |
| Howard | White | 14 | 12 | - | 10 | 6 | 2 | 18 | 11.2 | |
| Rock | White | - | 4 | - | 2 | 4 | - | 6 | 12.7 | |
| Sherman | Am. Indian | 2 | - | - | 2 | - | - | 2 | 6.0 | |
| Sherman | White | - | 8 | - | - | - | - | 0 | - | |
| V-II | Black | - | - | - | - | 2 | - | 2 | 16.0 | |
| Valley | White | 2 | 4 | - | - | 2 | - | 2 | 28.0 | |
| District To | otal | 50 | 54 | 2 | 46 | 32 | 2 | 80 | 11.8 | |

| | Youth Risk Levels and Length of Probation by County and Ethnicity | | | | | | | | | | | |
|-------------|-------------------------------------------------------------------|----------------------------------|---------------|--------------------|--------------|------------------------------------|--------------------------------|----------------|-------------------------------|--|--|--|
| | | Youth | Starting | g Probation | Youth | Discharged f | Average Length of Probation | | | | | |
| County | Ethnicity | JCBR/ Low/ Moderate Low | JCBI/ High | No Assessment** | JCBR/ Low | JCBI/ High/ Moderate High | No Assessment** | Total Youth | Avg Length of Probation | | | |
| Brown | Not Hispanic | 2 | - | - | 4 | 2 | - | 6 | 8.7 | | | |
| Charm | Hispanic | 2 | - | - | - | 2 | - | 2 | 6.0 | | | |
| Cherry | Not Hispanic | 10 | 8 | 2 | 8 | 6 | - | 14 | 6.0 | | | |
| Custer | Hispanic | - | 2 | - | - | 2 | - | 2 | 12.0 | | | |
| Custer | Not Hispanic | 2 | 6 | - | 8 | 2 | - | 10 | 11.0 | | | |
| Garfield | Not Hispanic | 8 | - | - | 4 | - | - | 4 | 9.5 | | | |
| Holt | Hispanic | - | - | - | 2 | - | - | 2 | 28.0 | | | |
| HOIL | Not Hispanic | 8 | 10 | - | 8 | 4 | - | 12 | 18.0 | | | |
| Howard | Not Hispanic | 14 | 12 | - | 10 | 8 | 2 | 20 | 14.8 | | | |
| Rock | Not Hispanic | - | 4 | - | 2 | 4 | - | 6 | 12.7 | | | |
| Sherman | Not Hispanic | 2 | 8 | - | 2 | - | - | 2 | 6.0 | | | |
| Valley | Not Hispanic | 2 | 4 | - | - | 4 | - | 4 | 22.0 | | | |
| District To | tal | 50 | 54 | 2 | 48 | 34 | 2 | 84 | 12.7 | | | |

District 8

Part (e) Juveniles Access to Counsel

Nebraska Revised Statute 24-1007 (e) juveniles with and without access to counsel in juvenile and adult court, both appointed and retained.

The Juveniles Access to Counsel table displays the percent of juveniles represented by an attorney in criminal cases from county court and district court and juvenile cases from county court and separate juvenile court. Data includes new cases filed and cases transferred from one county to another during calendar year 2021. Cases filed in 2021 may not have reached the sentencing/adjudication stage of proceedings. Cases for juveniles ages 13 and below must be filed and stay in juvenile court.

| | | | Juvenile . | Access to District | | el | | | | |
|----------------|------------|-------------------------------------|-------------------------|-----------------------|-------------------|-------------------------------------|-------------------------|-------------------|-------------------|--|
| | | | Criminal C | ourt Cases | | Juvenile Court Cases | | | | |
| Demographic | Cohort | Total Criminal Court Cases | # Without Counsel | # With Counsel | % With Counsel | Total Juvenile Court Cases | # Without Counsel | # With Counsel | % With Counsel | |
| | 11-13 | - | - | - | - | 23 | 11 | 12 | 52% | |
| Age Group | 14-15 | 6 | 4 | 2 | 33% | 37 | 22 | 15 | 41% | |
| Age Group | 16 | 12 | 9 | 3 | 25% | 37 | 21 | 16 | 43% | |
| | 17 | 17 | 10 | 7 | 41% | 28 | 12 | 16 | 57% | |
| | Female | 8 | 7 | 1 | 12% | 30 | 15 | 15 | 50% | |
| Sex | Male | 25 | 14 | 11 | 44% | 88 | 49 | 39 | 44% | |
| | Unknown | 2 | 2 | 0 | 0% | 7 | 2 | 5 | 71% | |
| | Am. Indian | 3 | 3 | 0 | 0% | 19 | 13 | 6 | 32% | |
| | Hispanic | 1 | 1 | 0 | 0% | 4 | 4 | 0 | 0% | |
| Race/Ethnicity | White | 26 | 17 | 9 | 35% | 64 | 32 | 32 | 50% | |
| | Other | - | - | 1 | - | 1 | 1 | 0 | 0% | |
| | Unknown | 5 | 2 | 3 | 60% | 37 | 16 | 21 | 57% | |
| District Total | | 35 | 23 | 12 | 34% | 125 | 66 | 59 | 47% | |

| | | | | | ss to Cou d Age G | | | | |
|-----------|--------------|-------------------------------------|-------------------------|-------------------|----------------------|-------------------------------------|-------------------------|-------------------|-------------------|
| | | | Criminal C | ourt Cases | | | Juvenile C | ourt Cases | |
| County | Age Group | Total Criminal Court Cases | # Without Counsel | # With Counsel | % With Counsel | Total Juvenile Court Cases | # Without Counsel | # With Counsel | % With Counsel |
| Boyd | 17 | - | - | - | - | 1 | 0 | 1 | 100% |
| | 14-15 | 1 | - | - | - | 2 | 2 | 0 | 0% |
| Brown | 16 | - | - | - | - | 3 | 1 | 2 | 67% |
| | 17 | - | - | - | - | 1 | 1 | 0 | 0% |
| | 11-13 | - | - | - | - | 6 | 2 | 4 | 67% |
| Chava | 14-15 | 4 | 2 | 2 | 50% | 8 | 7 | 1 | 12% |
| Cherry | 16 | - | - | - | - | 6 | 4 | 2 | 33% |
| | 17 | 2 | 1 | 1 | 50% | 8 | 5 | 3 | 38% |
| | 11-13 | - | - | - | - | 8 | 5 | 3 | 38% |
| Custer | 14-15 | 1 | 1 | 0 | 0% | 4 | 2 | 2 | 50% |
| Custer | 16 | 3 | 1 | 2 | 67% | 8 | 4 | 4 | 50% |
| | 17 | 7 | 4 | 3 | 43% | 1 | 0 | 1 | 100% |
| | 14-15 | - | - | - | - | 2 | 1 | 1 | 50% |
| Garfield | 16 | 1 | 1 | 0 | 0% | 2 | 1 | 1 | 50% |
| | 17 | 1 | 1 | 0 | 0% | 2 | 1 | 1 | 50% |
| | 14-15 | - | - | - | - | 2 | 2 | 0 | 0% |
| Greeley | 16 | - | - | - | - | 3 | 3 | 0 | 0% |
| | 17 | 1 | 1 | 0 | 0% | 2 | 1 | 1 | 50% |
| | 11-13 | - | - | - | - | 1 | 0 | 1 | 100% |
| | 14-15 | 1 | 1 | 0 | 0% | 5 | 3 | 2 | 40% |
| Holt | 16 | 4 | 4 | 0 | 0% | 5 | 4 | 1 | 20% |
| | 17 | 1 | 0 | 1 | 100% | 4 | 1 | 3 | 75% |
| | 11-13 | - | - | - | - | 6 | 3 | 3 | 50% |
| Dan I | 14-15 | - | - | - | - | 6 | 3 | 3 | 50% |
| Howard | 16 | 2 | 2 | 0 | 0% | 5 | 2 | 3 | 60% |
| | 17 | 4 | 2 | 2 | 50% | 5 | 2 | 3 | 60% |
| Keya Paha | 16 | - | - | - | - | 1 | 0 | 1 | 100% |
| Loup | 16 | 1 | 0 | 1 | 100% | - | - | - | - |
| Rock | 16 | - | - | - | - | 1 | 0 | 1 | 100% |

| | Juvenile Access to Counsel by County and Age Group | | | | | | | | | | | |
|--------------|-----------------------------------------------------|-------------------------------------|-------------------------|-------------------|-------------------|-------------------------------------|-------------------------|-------------------|-------------------|--|--|--|
| | | | Criminal C | ourt Cases | | Juvenile Court Cases | | | | | | |
| County | Age Group | Total Criminal Court Cases | # Without Counsel | # With Counsel | % With Counsel | Total Juvenile Court Cases | # Without Counsel | # With Counsel | % With Counsel | | | |
| Rock | 17 | - | - | - | - | 1 | 0 | 1 | 100% | | | |
| | 14-15 | - | - | - | - | 4 | 1 | 3 | 75% | | | |
| Sherman | 16 | - | - | - | - | 2 | 1 | 1 | 50% | | | |
| | 17 | 1 | 1 | 0 | 0% | 1 | 0 | 1 | 100% | | | |
| | 11-13 | - | - | - | - | 2 | 1 | 1 | 50% | | | |
| \/allay | 14-15 | - | - | - | - | 4 | 1 | 3 | 75% | | | |
| Valley | 16 | 1 | 1 | 0 | 0% | 1 | 1 | 0 | 0% | | | |
| | 17 | - | - | - | - | 2 | 1 | 1 | 50% | | | |
| District Tot | al | 35 | 23 | 12 | 34% | 125 | 66 | 59 | 47% | | | |

| | Juvenile Access to Counsel by County and Sex | | | | | | | | | | | |
|--------------|----------------------------------------------|-------------------------------------|-------------------------|-------------------|-------------------|-------------------------------------|-------------------------|-------------------|-------------------|--|--|--|
| | | | Criminal C | ourt Cases | | | Juvenile C | ourt Cases | | | | |
| County | Sex | Total Criminal Court Cases | # Without Counsel | # With Counsel | % With Counsel | Total Juvenile Court Cases | # Without Counsel | # With Counsel | % With Counsel | | | |
| Boyd | Male | - | - | - | - | 1 | 0 | 1 | 100% | | | |
| D | Female | - | - | - | - | 4 | 3 | 1 | 25% | | | |
| Brown | Male | - | - | - | - | 2 | 1 | 1 | 50% | | | |
| Ch | Female | - | - | - | - | 9 | 4 | 5 | 56% | | | |
| Cherry | Male | 6 | 3 | 3 | 50% | 19 | 14 | 5 | 26% | | | |
| | Female | 2 | 2 | 0 | 0% | 7 | 2 | 5 | 71% | | | |
| Custer | Male | 9 | 4 | 5 | 56% | 13 | 9 | 4 | 31% | | | |
| | Unknown | - | - | - | - | 1 | 0 | 1 | 100% | | | |
| | Female | - | - | - | - | 2 | 2 | 0 | 0% | | | |
| Garfield | Male | 1 | 1 | 0 | 0% | 3 | 1 | 2 | 67% | | | |
| | Unknown | 1 | 1 | 0 | 0% | 1 | 0 | 1 | 100% | | | |
| | Female | - | - | - | - | 2 | 2 | 0 | 0% | | | |
| Greeley | Male | - | - | - | - | 5 | 4 | 1 | 20% | | | |
| | Unknown | 1 | 1 | 0 | 0% | - | - | - | - | | | |
| 11-14 | Female | 4 | 3 | 1 | 25% | 2 | 1 | 1 | 50% | | | |
| Holt | Male | 2 | 2 | 0 | 0% | 13 | 7 | 6 | 46% | | | |
| | Female | 2 | 2 | 0 | 0% | - | - | - | - | | | |
| Howard | Male | 4 | 2 | 2 | 50% | 21 | 9 | 12 | 57% | | | |
| | Unknown | - | - | - | - | 1 | 1 | 0 | 0% | | | |
| Keya Paha | Male | - | - | - | - | 1 | 0 | 1 | 100% | | | |
| Loup | Male | 1 | 0 | 1 | 100% | - | - | - | - | | | |
| Daale | Male | - | - | - | - | 1 | 0 | 1 | 100% | | | |
| Rock | Unknown | - | - | - | - | 1 | 0 | 1 | 100% | | | |
| Classing | Female | - | - | - | - | 3 | 1 | 2 | 67% | | | |
| Sherman | Male | 1 | 1 | 0 | 0% | 4 | 1 | 3 | 75% | | | |
| | Female | - | - | - | - | 1 | 0 | 1 | 100% | | | |
| Valley | Male | 1 | 1 | 0 | 0% | 5 | 3 | 2 | 40% | | | |
| | Unknown | - | - | - | - | 3 | 1 | 2 | 67% | | | |
| District Tot | al | 35 | 23 | 12 | 34% | 125 | 66 | 59 | 47% | | | |

| | Juvenile Access to Counsel by County and Race/Ethnicity | | | | | | | | | | | | |
|--------------|------------------------------------------------------------|-------------------------------------|-------------------------|-------------------|-------------------|-------------------------------------|-------------------------|-------------------|-------------------|--|--|--|--|
| | | | Juvenile C | ourt Cases | | | Criminal C | ourt Cases | | | | | |
| County | Race/ Ethnicity | Total Juvenile Court Cases | # Without Counsel | # With Counsel | % With Counsel | Total Criminal Court Cases | # Without Counsel | # With Counsel | % With Counsel | | | | |
| Boyd | Unknown | 1 | 0 | 1 | 100% | - | - | - | - | | | | |
| Prouin | Hispanic | 1 | 1 | 0 | 0% | - | - | - | - | | | | |
| Brown | White | 5 | 3 | 2 | 40% | - | - | - | - | | | | |
| | Am. Indian | 18 | 12 | 6 | 33% | 3 | 3 | 0 | 0% | | | | |
| Chorn | White | 4 | 3 | 1 | 25% | 1 | 0 | 1 | 100% | | | | |
| Cherry | Other | 1 | 1 | 0 | 0% | - | - | - | - | | | | |
| | Unknown | 5 | 2 | 3 | 60% | 2 | 0 | 2 | 100% | | | | |
| | Hispanic | 3 | 3 | 0 | 0% | - | - | - | - | | | | |
| Custer | White | 13 | 6 | 7 | 54% | 11 | 6 | 5 | 45% | | | | |
| - | Unknown | 5 | 2 | 3 | 60% | - | - | - | - | | | | |
| Causiala | White | 3 | 2 | 1 | 33% | 1 | 1 | 0 | 0% | | | | |
| Garfield | Unknown | 3 | 1 | 2 | 67% | 1 | 1 | 0 | 0% | | | | |
| Crooley | White | 7 | 6 | 1 | 14% | - | - | - | - | | | | |
| Greeley | Unknown | - | - | - | - | 1 | 1 | 0 | 0% | | | | |
| Holt | Hispanic | - | - | - | - | 1 | 1 | 0 | 0% | | | | |
| HOIL | White | 15 | 8 | 7 | 47% | 5 | 4 | 1 | 20% | | | | |
| Howard | White | 6 | 1 | 5 | 83% | 5 | 4 | 1 | 20% | | | | |
| noward | Unknown | 16 | 9 | 7 | 44% | 1 | 0 | 1 | 100% | | | | |
| Keya Paha | White | 1 | 0 | 1 | 100% | - | - | - | - | | | | |
| Loup | White | - | - | - | - | 1 | 0 | 1 | 100% | | | | |
| Rock | Unknown | 2 | 0 | 2 | 100% | - | - | - | - | | | | |
| Chamara | Am. Indian | 1 | 1 | 0 | 0% | - | - | - | - | | | | |
| Sherman | White | 6 | 1 | 5 | 83% | 1 | 1 | 0 | 0% | | | | |
| \/alla:: | White | 4 | 2 | 2 | 50% | 1 | 1 | 0 | 0% | | | | |
| Valley | Unknown | 5 | 2 | 3 | 60% | - | - | - | - | | | | |
| District Tot | al | 125 | 66 | 59 | 47% | 35 | 23 | 12 | 34% | | | | |

District 9

Part (a) Juvenile Petitions and Adjudications

Nebraska Revised Statute 24-1007 (a) Juveniles prosecuted in juvenile court under subdivision (1), (2), (3)(b), or (4) of section 43-247, including the total number of filings and adjudications.

The Juvenile Petitions and Adjudications tables report the number of new juvenile cases and corresponding percent of adjudications by case type and demographic group for cases filed in 2021. The data consists of both county court and separate juvenile court cases. Only the most serious offense is counted for cases with multiple charges, pleas or findings. Cases are counted in the Admit column if at least one charge was admitted to in court. Supplemental petitions are not included in this data set. Cases filed in 2021 may not have reached the adjudication stage of proceedings. Juvenile cases where the age is unknown, if any, are included in the report.

| | Juvenile Petitions and Adjudication by Case Type District | | | | | | | | | | | |
|--------------------|--------------------------------------------------------------|---------|------------------|-----------------------|---------|------------------|-----------------------|---------|------------------|-----------------------|--|--|
| | | St | atus Offe | nse | М | lisdemea | nor | Felony | | | | |
| Demo- graphic | Cohort | Filings | Adjudi- cated | % Adjudi- cated | Filings | Adjudi- cated | % Adjudi- cated | Filings | Adjudi- cated | % Adjudi- cated | | |
| | 14-15 | 4 | 4 | 100% | 89 | 64 | 72% | 22 | 19 | 86% | | |
| Age Group | 16 | 4 | 4 | 100% | 50 | 38 | 76% | 16 | 13 | 81% | | |
| 17 | 17 | 1 | 1 | 100% | 61 | 44 | 72% | 11 | 10 | 91% | | |
| | Female | 5 | 5 | 100% | 58 | 42 | 72% | 11 | 9 | 82% | | |
| Sex | Male | 4 | 4 | 100% | 130 | 98 | 75% | 34 | 30 | 88% | | |
| | Unknown | 0 | 0 | 0% | 12 | 6 | 50% | 4 | 10 | 75% | | |
| | Am. Indian | 0 | 0 | 0% | 0 | 0 | 0% | 1 | 0 | 0% | | |
| | Black | 1 | 1 | 100% | 0 | 0 | 0% | 0 | 0 | 0% | | |
| Race/ Ethnicity | Hispanic | 1 | 1 | 100% | 0 | 0 | 0% | 0 | 0 | 0% | | |
| | White | 0 | 0 | 0% | 8 | 6 | 75% | 0 | 0 | 0% | | |
| | Unknown | 7 | 7 | 100% | 192 | 140 | 73% | 48 | 42 | 88% | | |
| District Tot | tal | 9 | 9 | 100% | 200 | 146 | 73% | 49 | 42 | 86% | | |

| | Juvenile Cases and Adjudication by Case Type, County and Age Group | | | | | | | | | | | | |
|-------------|-----------------------------------------------------------------------|---------|------------------|-----------------------|---------|------------------|-----------------------|---------|------------------|-----------------------|--|--|--|
| | | St | atus Offe | nse | N | 1 is demear | nor | | Felony | | | | |
| County | County Age Group | Filings | Adjudi- cated | % Adjudi- cated | Filings | Adjudi- cated | % Adjudi- cated | Filings | Adjudi- cated | % Adjudi- cated | | | |
| | 14-15 | 1 | 1 | 100% | 22 | 12 | 55% | 3 | 3 | 100% | | | |
| Buffalo | 16 | 2 | 2 | 100% | 9 | 8 | 89% | 4 | 1 | 25% | | | |
| | 17 | 1 | 1 | 100% | 13 | 11 | 85% | 2 | 2 | 100% | | | |
| | 14-15 | 3 | 3 | 100% | 67 | 52 | 78% | 19 | 16 | 84% | | | |
| Hall | 16 | 2 | 2 | 100% | 41 | 30 | 73% | 12 | 12 | 100% | | | |
| | 17 | 0 | 0 | 0% | 48 | 33 | 69% | 9 | 8 | 89% | | | |
| District To | otal | 9 | 9 | 100% | 200 | 146 | 73% | 49 | 42 | 86% | | | |

| | Juvenile Cases and Adjudication by Case Type, County and Sex | | | | | | | | | | | |
|------------|-----------------------------------------------------------------|---------|------------------|-----------------------|---------|------------------|-----------------------|---------|------------------|-----------------------|--|--|
| | | St | tatus Offei | nse | N | 1isdemear | or | | Felony | | | |
| County | Sex | Filings | Adjudi- cated | % Adjudi- cated | Filings | Adjudi- cated | % Adjudi- cated | Filings | Adjudi- cated | % Adjudi- cated | | |
| - " | Female | 3 | 3 | 100% | 16 | 11 | 69% | 4 | 3 | 75% | | |
| Buffalo | Male | 1 | 1 | 100% | 28 | 20 | 71% | 5 | 3 | 60% | | |
| | Female | 2 | 2 | 100% | 42 | 31 | 74% | 7 | 6 | 86% | | |
| Hall | Male | 3 | 3 | 100% | 102 | 78 | 76% | 29 | 27 | 93% | | |
| | Unknown | 0 | 0 | 0% | 12 | 6 | 50% | 4 | 3 | 75% | | |
| District T | otal | 9 | 9 | 100% | 200 | 146 | 73% | 49 | 42 | 86% | | |

| | Juvenile Cases and Adjudication by Case Type, County and Race/Ethnicity | | | | | | | | | | | | |
|------------|----------------------------------------------------------------------------|---------|------------------|-----------------------|---------|------------------|-----------------------|---------|------------------|-----------------------|--|--|--|
| | | St | tatus Offe | nse | N | 1isdemear | or | | Felony | | | | |
| County | Race | Filings | Adjudi- cated | % Adjudi- cated | Filings | Adjudi- cated | % Adjudi- cated | Filings | Adjudi- cated | % Adjudi- cated | | | |
| Am. Ir | Am. Indian | 0 | 0 | 0% | 0 | 0 | 0% | 1 | 0 | 0% | | | |
| | Black | 1 | 1 | 100% | 0 | 0 | 0% | 0 | 0 | 0% | | | |
| Buffalo | Hispanic | 1 | 1 | 100% | 0 | 0 | 0% | 0 | 0 | 0% | | | |
| | White | 0 | 0 | 0% | 8 | 6 | 75% | 0 | 0 | 0% | | | |
| | Unknown | 2 | 2 | 100% | 36 | 25 | 69% | 8 | 6 | 75% | | | |
| Hall | Unknown | 5 | 5 | 100% | 156 | 115 | 74% | 40 | 36 | 90% | | | |
| District 7 | Γotal | 9 | 9 | 100% | 200 | 146 | 73% | 49 | 42 | 86% | | | |

District 9

Part (b) Juveniles Prosecuted in Adult Criminal Court - Case Type

Nebraska Revised Statute 24-1007 (b) Juveniles prosecuted in adult criminal court for felonies, misdemeanors, and traffic offenses. The information shall include juveniles sentenced to terms in adult jails and prisons and juveniles placed on adult probation.

Juveniles Prosecuted in Adult Criminal Court tables consist of criminal and traffic cases in county court and criminal cases in district court that reached the point of sentencing in 2021. Cases with multiple charges are counted once per case and reported as the most severe offense. Cases for juveniles ages 13 and below must be filed and stay in juvenile court; however, judges have the authority to allow these cases in criminal court. Therefore, only juveniles ages 14 through 17 at the time of the offense appear in adult criminal court data.

| | Juveniles Prosecuted in Adult Criminal Court by Case Type District | | | | | | | | | | | | |
|----------------|--------------------------------------------------------------------------|----------------|---------------|----------------|-----------------------------------------------|----------------|-----------------------------------------------|----------------|-----------------------------------------------|--|--|--|--|
| | | All C | Cases | Traffic | | Misde | meanor | Felony | | | | | |
| Demographic | Cohort | Total Cases | % of Total | Total Cases | % of Total for Case Type Group | Total Cases | % of Total for Case Type Group | Total Cases | % of Total for Case Type Group | | | | |
| Age Group | 14-15 | 1 | 14% | 0 | - | 0 | - | 1 | 25% | | | | |
| | 16 | 1 | 14% | 0 | - | 0 | - | 1 | 25% | | | | |
| | 17 | 5 | 71% | 1 | 100% | 2 | 100% | 2 | 50% | | | | |
| Race/Ethnicity | Hispanic | 3 | 43% | 0 | - | 0 | - | 3 | 75% | | | | |
| | White | 4 | 57% | 1 | 100% | 2 | 100% | 1 | 25% | | | | |
| Sex | Male | 7 | 100% | 1 | 100% | 2 | 100% | 4 | 100% | | | | |
| District Total | | 7 | 100% | 1 | 14% | 2 | 29% | 4 | 57% | | | | |

| Juven | Juveniles Prosecuted in Adult Criminal Court by Case Type, County and Age Group | | | | | | | | | | | |
|------------|---------------------------------------------------------------------------------------|---|---|---|---|--|--|--|--|--|--|--|
| County | County Age Group All Cases Traffic Misdemeanor Felony | | | | | | | | | | | |
| | бібир | # | # | # | # | | | | | | | |
| Buffalo | 17 | 3 | 1 | 2 | 0 | | | | | | | |
| | 14-15 | 1 | 0 | 0 | 1 | | | | | | | |
| Hall | 16 | 1 | 0 | 0 | 1 | | | | | | | |
| | 17 | 2 | 0 | 0 | 2 | | | | | | | |
| District 7 | Γotal | 7 | 1 | 2 | 4 | | | | | | | |

| Juveni | Juveniles Prosecuted in Adult Criminal Court by Case Type, County and Sex | | | | | | | | | | | |
|------------|---------------------------------------------------------------------------------|--------------|---------|-------------|--------|--|--|--|--|--|--|--|
| County | Sex | All Cases | Traffic | Misdemeanor | Felony | | | | | | | |
| | | # | # | # | # | | | | | | | |
| Buffalo | Male | 3 | 1 | 2 | 0 | | | | | | | |
| Hall | Male | 4 | 0 | 0 | 4 | | | | | | | |
| District 7 | Total | 7 | 1 | 2 | 4 | | | | | | | |

| Juveni | Juveniles Prosecuted in Adult Criminal Court by Case Type, County and Race/Ethnicity | | | | | | | | | | | |
|------------|--------------------------------------------------------------------------------------------|---|---|---|---|--|--|--|--|--|--|--|
| County | County Race All Cases Traffic Misdemeanor Felony | | | | | | | | | | | |
| | | # | # | # | # | | | | | | | |
| Buffalo | White | 3 | 1 | 2 | 0 | | | | | | | |
| Hall | Hispanic | 3 | 0 | 0 | 3 | | | | | | | |
| Hall | White | 1 | 0 | 0 | 1 | | | | | | | |
| District 7 | Total | 7 | 1 | 2 | 4 | | | | | | | |

District 9

Part (b) Juveniles Prosecuted in Adult Criminal Court - Sentence

Nebraska Revised Statute 24-1007 (b) Juveniles prosecuted in adult criminal court for felonies, misdemeanors, and traffic offenses. The information shall include juveniles sentenced to terms in adult jails and prisons and juveniles placed on adult probation.

Juveniles Prosecuted in Adult Criminal Court tables include criminal and traffic cases in county court and criminal cases in district court that reached the point of sentencing in 2021. All sentencing types are included where multiple sentencing types occur within a case (ex. probation/jail). Youth who are sentenced to probation in Adult Court are supervised by Adult Probation. Average age at judgment is the mean calculated for each cohort at the time of their judgment date.

| | Juveniles Prosecuted in Adult Criminal Court by Sentencing District | | | | | | | | | | | | |
|-----------------|---------------------------------------------------------------------|--------------------|---------------|--------------------------------|--------------------|----------------|--------------------------------|--------------------|----------------|--------------------------------|--------------------|----------------|--|
| | | Total Cases | | Probation | | | Jail | | | | Prison | | |
| Demographic | Cohort | Number of Cases | % of Total | Average Age at Judgement | Number of Cases | % of Cohort | Average Age at Judgement | Number of Cases | % of Cohort | Average Age at Judgement | Number of Cases | % of Cohort | |
| | 14-15 | 1 | 14% | 17 | 0 | 0% | 17 | 0 | 0% | 17 | 1 | 100% | |
| Age Group | 16 | 1 | 14% | 18 | 0 | 0% | 18 | 0 | 0% | 18 | 1 | 100% | |
| | 17 | 5 | 71% | 17 | 4 | 80% | 17 | 0 | 0% | 17 | 1 | 20% | |
| Sex | Male | 7 | 100% | 17 | 4 | 0% | 17 | 0 | 0% | 17 | 3 | 100% | |
| D / [t] : - : t | Hispanic | 3 | 43% | 17 | 1 | 0% | 17 | 0 | 0% | 17 | 2 | 100% | |
| Race/Ethnicity | White | 4 | 57% | 17 | 3 | 0% | 17 | 0 | 0% | 17 | 1 | 100% | |
| District Total | District Total 7 | | | | 4 | 0% | 17 | 0 | 0% | 17 | 3 | 100% | |

Juveniles Prosecuted in Adult Criminal Court by Sentence, **County and Age Group** Total Probation Jail Prison Cases Age County Average Average Average Group Number Number Number Number Age at Age at Age at of Cases of Cases of Cases of Cases Judgement Judgement Judgement Buffalo 17 17 3 17 17 0 3 0 14-15 1 17 0 17 0 17 1 Hall 16 1 0 0 18 1 18 18 17 2 18 1 18 0 18 1 7 District Total 17 4 17 0 17 3

| | Juveniles Prosecuted in Adult Criminal Court by Sentence, County and Sex | | | | | | | | | | |
|------------|-----------------------------------------------------------------------------|--------------------|--------------------------------|--------------------|--------------------------------|-----------------|--------|--------------------|--|--|--|
| | | Total Cases | Probation | | Jai | l | Prison | | | | |
| County Sex | Sex | Number of Cases | Average Age at Judgement | Number of Cases | Average Age at Judgement | Age at Of Cases | | Number of Cases | | | |
| Buffalo | Male | 3 | 17 | 3 | 17 | 0 | 17 | 0 | | | |
| Hall | Male | 4 | 17 1 | | 17 | 0 | 17 | 3 | | | |
| District 7 | Total | 7 | 17 | 4 | 17 | 0 | 17 | 3 | | | |

| | Juveniles Prosecuted in Adult Criminal Court by Sentence, County and Race/Ethnicity | | | | | | | | | |
|-------------|----------------------------------------------------------------------------------------|-----------|------|------|--------------------|--------------------------------|--------------------|--------------------------------|--------------------|--------------------------------|
| County Race | Total Cases | Probation | | Jai | l | Prison | | | | |
| | Race | Race | Race | Race | Number of Cases | Average Age at Judgement | Number of Cases | Average Age at Judgement | Number of Cases | Average Age at Judgement |
| Buffalo | White | 3 | 17 | 3 | 17 | 0 | 17 | 0 | | |
| Hall | Hispanic | 3 | 17 | 1 | 17 | 0 | 17 | 2 | | |
| Hall | White | 1 | 18 | 0 | 18 | 0 | 18 | 1 | | |
| District 7 | Γotal | 7 | 17 | 4 | 17 | 0 | 17 | 3 | | |

District 9

Part (c) Motions to Transfer Cases and Cases Transferred

Nebraska Revised Statute 24-1007 (c) The number of motions to transfer and the number of cases transferred to adult court from juvenile court and from adult criminal court to juvenile court.

The data represents motions to transfer filed in 2021 and transfers between court types which occurred in 2021. Therefore, the exact same subset of cases may not be represented in both columns. There can be multiple motions to transfer within a single case which, if filed in the same calendar year, would all be included in the counts below. Some cases may have a motion to transfer, but no transfer actually occurs.

| | Motions to Transfer Courts and Transfers District | | | | | | | | | | |
|----------------|---------------------------------------------------|---------------------------------------------|---------------|------------------------------|---------------|---------------------------------------------|---------------|---------------------------|---------------|--|--|
| | | Juvenile Court to Adult Court | | | | Adu | lt Court | to Juvenile Cour | t | | |
| Demographic | Cohort | Motion to Transfer Juv to Adult | % of Total | Transfers Juv to Adult | % of Total | Motion to Transfer Adult to Juv | % of Total | Transfers Adult to Juv | % of Total | | |
| | 14-15 | 1 | 50% | 0 | - | 0 | - | 0 | - | | |
| Age Group | 16 | 0 | - | 0 | - | 1 | 12% | 0 | - | | |
| | 17 | 1 | 50% | 0 | - | 7 | 88% | 1 | 100% | | |
| | Am. Indian | 0 | - | 0 | - | 1 | 12% | 0 | - | | |
| | Black | 0 | - | 0 | - | 3 | 38% | 0 | - | | |
| Race/Ethnicity | Hispanic | 0 | - | 0 | - | 3 | 38% | 1 | 100% | | |
| | White | 0 | - | 0 | - | 1 | 12% | 0 | - | | |
| | Unknown | 2 | - | 0 | - | 0 | - | 0 | - | | |
| Sex | Male | 2 | 100% | 0 | - | 8 | 100% | 1 | 100% | | |
| District Total | | 2 | - | 0 | - | 8 | - | 1 | - | | |

| | Motions to Transfer Courts and Transfers, County and Age Group | | | | | | | | | |
|------------|-------------------------------------------------------------------|--------------------------|------------------------|----------------------------------|---------------------|--|--|--|--|--|
| | Age Group | - | e Court to It Court | Adult Court to Juvenile Court | | | | | | |
| County | | Motion to Transfer | Cases Transfered | Motion to Transfer | Cases Transfered | | | | | |
| Buffalo | 17 | 1 | 0 | 3 | 1 | | | | | |
| | 14-15 | 1 | 0 | 0 | 0 | | | | | |
| Hall | 16 | 0 | 0 | 1 | 0 | | | | | |
| | 17 | 0 | 0 | 4 | 0 | | | | | |
| District 7 | Total | 2 | 0 | 8 | 1 | | | | | |

| ı | Motions to Transfer Courts and Transfers, County and Sex | | | | | | | | | |
|------------|-------------------------------------------------------------|--------------------------|------------------------|----------------------------------|---------------------|--|--|--|--|--|
| | Sex | - | e Court to It Court | Adult Court to Juvenile Court | | | | | | |
| County | | Motion to Transfer | Cases Transfered | Motion to Transfer | Cases Transfered | | | | | |
| Buffalo | Male | 1 | 0 | 3 | 1 | | | | | |
| Hall | Male | 1 0 | | 5 | 0 | | | | | |
| District 7 | Γotal | 2 | 0 | 8 | 1 | | | | | |

| | Motions to Transfer Courts and Transfers, County and Race/Ethnicity | | | | | | | | | |
|------------|------------------------------------------------------------------------|--------------------------|------------------------|----------------------------------|---------------------|--|--|--|--|--|
| County | | _ | e Court to It Court | Adult Court to Juvenile Court | | | | | | |
| | Race/ Ethnicity | Motion to Transfer | Cases Transfered | Motion to Transfer | Cases Transfered | | | | | |
| | Am. Indian | 0 | 0 | 1 | 0 | | | | | |
| Buffalo | Black | 0 | 0 | 2 | 0 | | | | | |
| Dullato | Hispanic | 0 | 0 | 0 | 1 | | | | | |
| | Unknown | 1 | 0 | 0 | 0 | | | | | |
| | Black | 0 | 0 | 1 | 0 | | | | | |
| Hall | Hispanic | 0 | 0 | 3 | 0 | | | | | |
| าสแ | White | 0 | 0 | 1 | 0 | | | | | |
| | Unknown | 1 | 0 | 0 | 0 | | | | | |
| District 7 | Total | 2 | 0 | 8 | 1 | | | | | |

District 9

Part (d) Juvenile Probation Activity

Nebraska Revised Statute 24-1007 (d) Juveniles placed on juvenile probation, the number of juveniles on probation in out-of-home care, the number of juveniles completing probation, the number of motions to revoke probation and probation revocations, and the average length of time on probation.

The Juvenile Probation Activity - Youth data is provided from the Administrative Office of Probation's case management system, Nebraska Probation Application for Community Safety (NPACS). The table reports the number and percent of youth with various activity during the year. Youth are counted once in each category, regardless of the number of out-of-home placements, motions to revoke, or cases they may have in the year. Age groups are calculated specific to the activity as footnoted.

| Juvenile Probation Activity District | | | | | | | | | |
|-----------------------------------------|--------------|---------------|------------------------|---------------|------------------------------|---------------|-------------------------|--|--|
| Demographic | Cohort | | Placed on Probation | | Out-of- home Placement | | Satisfactory Release | | |
| | | # of Youth | % of Total | # of Youth | % of Total | # of Youth | % of Total | | |
| | 11-13 | 28 | 9% | 26 | 13% | 28 | 7% | | |
| | 14-15 | 104 | 33% | 72 | 35% | 170 | 42% | | |
| Age Group | 16 | 86 | 27% | 40 | 20% | 102 | 25% | | |
| | 17 | 70 | 22% | 48 | 24% | 86 | 21% | | |
| | 18 | 28 | 9% | 18 | 9% | 20 | 5% | | |
| Sex | Female | 106 | 34% | 64 | 31% | 136 | 33% | | |
| Sex | Male | 210 | 66% | 140 | 69% | 270 | 67% | | |
| | Black | 18 | 6% | 24 | 12% | 20 | 5% | | |
| Race | Indian | 6 | 2% | 4 | 2% | 16 | 4% | | |
| Race | Other | 90 | 28% | 64 | 31% | 128 | 32% | | |
| | White | 202 | 64% | 112 | 55% | 242 | 60% | | |
| Ethnicity | Hispanic | 136 | 43% | 80 | 39% | 164 | 40% | | |
| Ethnicity | Not Hispanic | 180 | 57% | 124 | 61% | 242 | 60% | | |
| District Total | | 316 | 100% | 204 | 100% | 406 | 100% | | |

^{1.} Age at which the probation term began. 2. Age at the first admission to out-of-home placement. 3. Age as of the file date for motion to revoke. 4. Age as of the disposition date for motion to revoke. 5. Age as of the disposition date for discharge from probation.

| | Juvenile Probation Activity District | | | | | | | | | | |
|----------|-----------------------------------------|------------------------|---------------|----------------------|---------------|-------------------------|---------------|--|--|--|--|
| County | Age | Placed on Probation | | Out- hor Place | ne | Satisfactory Release | | | | | |
| | Group | # of Youth | % of Total | # of Youth | % of Total | # of Youth | % of Total | | | | |
| | 11-13 | 8 | 3% | 10 | 5% | 14 | 3% | | | | |
| | 14-15 | 30 | 9% | 16 | 8% | 48 | 12% | | | | |
| Buffalo | 16 | 28 | 9% | 14 | 7% | 48 | 12% | | | | |
| | 17 | 18 | 6% | 24 | 12% | 38 | 9% | | | | |
| | 18 | 10 | 3% | 8 | 4% | 8 | 2% | | | | |
| | 11-13 | 20 | 6% | 16 | 8% | 14 | 3% | | | | |
| | 14-15 | 74 | 23% | 56 | 27% | 122 | 30% | | | | |
| Hall | 16 | 58 | 18% | 26 | 13% | 54 | 13% | | | | |
| | 17 | 52 | 16% | 24 | 12% | 48 | 12% | | | | |
| | 18 | 18 | 6% | 10 | 5% | 12 | 3% | | | | |
| District | Total | 316 | 100% | 204 | 100% | 406 | 100% | | | | |

| Juvenile Probation Activity District | | | | | | | | | |
|-----------------------------------------|--------|------------------------|---------------|---------------------|---------------|-------------------------|---------------|--|--|
| County | Sex | Placed on Probation | | Out hor Place | me | Satisfactory Release | | | |
| | | # of Youth | % of Total | # of Youth | % of Total | # of Youth | % of Total | | |
| Buffalo | Female | 42 | 13% | 28 | 14% | 62 | 15% | | |
| Бипаю | Male | 52 | 16% | 44 | 22% | 94 | 23% | | |
| Hall | Female | 64 | 20% | 36 | 18% | 74 | 18% | | |
| Hall | Male | 158 | 50% | 96 | 47% | 176 | 43% | | |
| District 7 | Total | 316 | 100% | 204 | 100% | 406 | 100% | | |

| | Juvenile Probation Activity District | | | | | | | | | | |
|------------|-----------------------------------------|------------------------|---------------|----------------------|---------------|-------------------------|---------------|--|--|--|--|
| County | Race | Placed on Probation | | Out- hor Place | me | Satisfactory Release | | | | | |
| | | # of Youth | % of Total | # of Youth | % of Total | # of Youth | % of Total | | | | |
| | Black | 2 | 1% | 8 | 4% | 10 | 2% | | | | |
| Buffalo | Indian | 4 | 1% | 2 | 1% | 6 | 1% | | | | |
| Бипаю | Other | 10 | 3% | 6 | 3% | 16 | 4% | | | | |
| | White | 78 | 25% | 56 | 27% | 124 | 31% | | | | |
| | Black | 16 | 5% | 16 | 8% | 10 | 2% | | | | |
| ⊔all | Indian | 2 | 1% | 2 | 1% | 10 | 2% | | | | |
| Hall | Other | 80 | 25% | 58 | 28% | 112 | 28% | | | | |
| | White | 124 | 39% | 56 | 27% | 118 | 29% | | | | |
| District 7 | Γotal | 316 | 100% | 204 | 100% | 406 | 100% | | | | |

| Juvenile Probation Activity District | | | | | | | | | |
|-----------------------------------------|--------------|------------------------|---------------|---------------------|---------------|-------------------------|---------------|--|--|
| County | Ethnicity | Placed on Probation | | Out hor Place | me | Satisfactory Release | | | |
| | | # of Youth | % of Total | # of Youth | % of Total | # of Youth | % of Total | | |
| Buffalo | Hispanic | 12 | 4% | 8 | 4% | 22 | 5% | | |
| DUITALO | Not Hispanic | 82 | 26% | 64 | 31% | 134 | 33% | | |
| Uall | Hispanic | 124 | 39% | 72 | 35% | 142 | 35% | | |
| Hall | Not Hispanic | 98 | 31% | 60 | 29% | 108 | 27% | | |
| District 7 | Total | 316 | 100% | 204 | 100% | 406 | 100% | | |

Part (d) Juvenile Probation - Youth Risk Level and Length of Probation

Nebraska Revised Statute 24-1007 (d) Juveniles placed on juvenile probation, the number of juveniles on probation in out-of-home care, the number of juveniles completing probation, the number of motions to revoke probation and probation revocations, and the average length of time on probation.

Youth Level of Service/Case Management Inventory (YLS/CMI) is an assessment tool used to systematically measure risk for recidivism and appropriate supervision intensity for youth on probation. The following table shows the classification results of youth that entered into Probation in 2021, and another set of youth that discharged from Probation in 2021. Youth that are assessed at low or moderate low risk are matched to JCBR supervision and those assessed at high or moderate high risk are matched to JCBI supervision intensity

| | Y | outh Risk I | Levels | and Length of Probation District | | | | | | |
|------------------|--------------|----------------------------------|---------------|-------------------------------------|------------------------------------|--------------------|-----------------------------|-------------------------------|--|--|
| | | Youth Sta Probati | _ | Youth | Discharged t | from Probation | Average Length of Probation | | | |
| Demo- graphic | Cohort | JCBR/ Low/ Moderate Low | JCBI/ High | JCBR/ Low | JCBI/ High/ Moderate High | No Assessment** | Total Youth | Avg Length of Probation | | |
| | 11-13 | 6 | 22 | 2 | 4 | 1 | 6 | 10.0 | | |
| | 14-15 | 14 | 90 | 14 | 34 | - | 48 | 10.7 | | |
| Age Group | 16 | 20 | 66 | 28 | 42 | 1 | 70 | 13.3 | | |
| | 17 | 10 | 60 | 30 | 46 | • | 76 | 14.2 | | |
| | 18 | 6 | 22 | 28 | 94 | 2 | 124 | 21.6 | | |
| Cav | Female | 8 | 98 | 34 | 74 | • | 108 | 12.9 | | |
| Sex | Male | 48 | 162 | 68 | 146 | 2 | 216 | 17.9 | | |
| | Am. Indian | 2 | 4 | - | 8 | - | 8 | 30.0 | | |
| Race | Black | 4 | 14 | - | 18 | - | 18 | 26.7 | | |
| Race | White | 40 | 162 | 74 | 120 | - | 194 | 15.1 | | |
| | Other | 10 | 80 | 28 | 74 | 2 | 104 | 15.5 | | |
| Ethnicity | Hispanic | 18 | 118 | 30 | 100 | 2 | 132 | 16.7 | | |
| Ethnicity | Not Hispanic | 38 | 142 | 72 | 120 | - | 192 | 15.9 | | |
| District Tota | ıl | 56 | 260 | 102 | 220 | 2 | 324 | 16.2 | | |

| | | Youth F | | | nd Length and Age G | of Probation roup | | |
|------------|--------------|----------------------------------|---------------|--------------|------------------------------------|----------------------|----------------|-------------------------------|
| | | Youth Sta Probati | _ | Youth | Discharged f | from Probation | | ge Length robation |
| County | Age Group | JCBR/ Low/ Moderate Low | JCBI/ High | JCBR/ Low | JCBI/ High/ Moderate High | No Assessment** | Total Youth | Avg Length of Probation |
| | 11-13 | - | 0 | - | | | | |
| | 14-15 | 2 | 28 | 8 | 8 | - | 16 | 12.2 |
| Buffalo | 16 | 4 | 24 | 14 | 6 | - | 20 | 14.5 |
| | 17 | 6 | 12 | 16 | 20 | - | 36 | 12.6 |
| | 18 | 2 | 8 | 20 | 30 | 2 | 52 | 18.4 |
| | 11-13 | 2 | 18 | 2 | 4 | - | 6 | 10.0 |
| | 14-15 | 12 | 62 | 6 | 26 | - | 32 | 9.9 |
| Hall | 16 | 16 | 42 | 14 | 36 | - | 50 | 12.8 |
| | 17 | 4 | 48 | 14 | 26 | 1 | 40 | 15.8 |
| | 18 | 4 | 14 | 8 | 56 | - | 64 | 22.2 |
| District 1 | Γotal | 56 | 260 | 102 | 212 | 2 | 316 | 15.7 |

| | Youth Risk Levels and Length of Probation by County and Sex | | | | | | | | | | | | | |
|--------------|----------------------------------------------------------------------------|------------------------------|---------------|--------------|--------------------------------|--------------------|----------------|----------------------------|--|--|--|--|--|--|
| | Youth Starting Youth Discharged from Probation Average Length of Probation | | | | | | | | | | | | | |
| County | Sex | JCBR/Low/ Moderate Low | JCBI/ High | JCBR/ Low | JCBI/High/ Moderate High | No Assessment** | Total Youth | Avg Length of Probation | | | | | | |
| Dff-1- | Female | 4 | 38 | 30 | 22 | - | 52 | 12.3 | | | | | | |
| Buffalo | Male | 14 | 38 | 28 | 44 | 2 | 74 | 18.0 | | | | | | |
| Hall | Female | 4 | 60 | 4 | 52 | - | 56 | 13.3 | | | | | | |
| Hall | Male 34 124 40 94 - 134 17.1 | | | | | | | | | | | | | |
| District Tot | 2 | 316 | 15.9 | | | | | | | | | | | |

| | | Youth Ris | | | Length of and Race | F Probation | | | |
|------------|------------|----------------------------------|---------------|--------------|------------------------------------|--------------------|----------------|-------------------------------|--|
| | | Youth Sta Probati | _ | Youth | Discharged f | from Probation | | ge Length robation | |
| County | Race | JCBR/ Low/ Moderate Low | JCBI/ High | JCBR/ Low | JCBI/ High/ Moderate High | No Assessment** | Total Youth | Avg Length of Probation | |
| | Am. Indian | 2 | 2 | - | 2 | - | 2 | 53.0 | |
| Buffalo | Black | 2 | - | - | 6 | - | 6 | 23.3 | |
| Dullato | White | 14 | 64 | 44 | 56 | - | 100 | 15.3 | |
| | Other | - | 10 | 14 | 2 | 2 | 18 | 10.7 | |
| | Am. Indian | - | 2 | - | 4 | - | 4 | 27.5 | |
| Hall | Black | 2 | 14 | - | 10 | - | 10 | 26.4 | |
| riall | White | 26 | 98 | 30 | 60 | - | 90 | 13.9 | |
| | Other | 10 | 70 | 14 | 14 72 | | 86 | 16.5 | |
| District 7 | Total | 56 | | | | | | | |

| | Youth Risk Levels and Length of Probation by County and Ethnicity | | | | | | | | | | | | |
|-------------|-------------------------------------------------------------------|------------------------------|---------------|--------------|--------------------------------|--------------------|----------------|-------------------------------|--|--|--|--|--|
| | | Youth Sta Probati | _ | Youth | n Discharged fr | om Probation | _ | e Length of obation | | | | | |
| County | Ethnicity | JCBR/Low/ Moderate Low | JCBI/ High | JCBR/ Low | JCBI/High/ Moderate High | No Assessment** | Total Youth | Avg Length of Probation | | | | | |
| Duffala | Hispanic | - | 12 | 14 | 8 | 2 | 24 | 16.4 | | | | | |
| Buffalo | Not Hispanic | 18 | 64 | 44 | 58 | - | 102 | 15.3 | | | | | |
| Hall | Hispanic | 18 | 106 | 16 | 90 | - | 106 | 16.2 | | | | | |
| паш | Not Hispanic | 20 | 78 | 28 | 56 | - | 84 | 15.8 | | | | | |
| District To | tal | 56 | 260 | 102 | 212 | 2 | 316 | 15.8 | | | | | |

Part (e) Juveniles Access to Counsel

Nebraska Revised Statute 24-1007 (e) juveniles with and without access to counsel in juvenile and adult court, both appointed and retained.

The Juveniles Access to Counsel table displays the percent of juveniles represented by an attorney in criminal cases from county court and district court and juvenile cases from county court and separate juvenile court. Data includes new cases filed and cases transferred from one county to another during calendar year 2021. Cases filed in 2021 may not have reached the sentencing/adjudication stage of proceedings. Cases for juveniles ages 13 and below must be filed and stay in juvenile court.

| | | | Juvenile . | Access to District | | el | | | |
|-------------------|------------|-------------------------------------|-------------------------|-----------------------|-------------------|-------------------------------------|-------------------------|-------------------|-------------------|
| | | | Criminal C | ourt Cases | | | Juvenile C | ourt Cases | |
| Demographic | Cohort | Total Criminal Court Cases | # Without Counsel | # With Counsel | % With Counsel | Total Juvenile Court Cases | # Without Counsel | # With Counsel | % With Counsel |
| | 11-13 | - | - | - | ı | 90 | 7 | 83 | 92% |
| Aga Craup | 14-15 | 3 | 3 | 0% | 217 | 36 | 181 | 83% | |
| Age Group | 16 | 26 | 16 | 10 | 38% | 147 | 19 | 128 | 87% |
| | 17 | 59 | 33 | 26 | 44% | 144 | 27 | 117 | 81% |
| | Female | 16 | 13 | 3 | 19% | 168 | 29 | 139 | 83% |
| Sex | Male | 71 | 38 | 33 | 46% | 354 | 50 | 304 | 86% |
| | Unknown | 1 | 1 | 0 | 0% | 76 | 10 | 66 | 87% |
| | Am. Indian | - | - | - | - | 3 | 0 | 3 | 100% |
| | Asian/P.I. | 3 | 3 | 0 | 0% | - | - | - | - |
| Daga (Ethaniaita) | Black | 8 | 3 | 5 | 62% | 3 | 0 | 3 | 100% |
| Race/Ethnicity | Hispanic | 34 | 16 | 18 | 53% | 4 | 0 | 4 | 100% |
| | White | 41 | 29 | 12 | 29% | 16 | 2 | 14 | 88% |
| | Unknown | 2 | 1 | 1 | 50% | 572 | 87 | 485 | 85% |
| District Total | | 88 | 52 | 36 | 41% | 598 | 89 | 509 | 85% |

| | | | | | ess to Co nd Age (| | | | |
|------------|--------------|-------------------------------------|-------------------------|-------------------|-----------------------|-------------------------------------|-------------------------|-------------------|-------------------|
| | | | Criminal C | ourt Cases | | | Juvenile C | ourt Cases | |
| County | Age Group | Total Criminal Court Cases | # Without Counsel | # With Counsel | % With Counsel | Total Juvenile Court Cases | # Without Counsel | # With Counsel | % With Counsel |
| | 11-13 | - | - | - | - | 22 | 1 | 21 | 95% |
| Buffalo | 14-15 | - | - | - | - | 38 | 7 | 31 | 82% |
| DUITALO | 16 | 8 | 7 | 1 | 12% | 29 | 1 | 28 | 97% |
| | 17 | 28 | 20 | 8 | 29% | 28 | 3 | 25 | 89% |
| | 11-13 | - | - | - | - | 68 | 6 | 62 | 91% |
| Hall | 14-15 | 3 | 3 | 0 | 0% | 179 | 29 | 150 | 84% |
| riall | 16 | 18 | 9 | 9 | 50% | 118 | 18 | 100 | 85% |
| | 17 | 31 | 13 | 18 | 58% | 116 | 24 | 92 | 79% |
| District 7 | Total | 88 | 52 | 36 | 41% | 598 | 89 | 509 | 85% |

| | Juvenile Access to Counsel by County and Sex | | | | | | | | | | | | |
|--------------------------------------------|-----------------------------------------------------------------------------------------------|-------------------------------------|-------------------------|-------------------|-------------------|-------------------------------------|-------------------------|-------------------|-------------------|--|--|--|--|
| | Criminal Court Cases Juvenile Court Cases | | | | | | | | | | | | |
| County | Sex | Total Criminal Court Cases | # Without Counsel | # With Counsel | % With Counsel | Total Juvenile Court Cases | # Without Counsel | # With Counsel | % With Counsel | | | | |
| Duffala | Female | 6 | 6 | 0 | 0% | 50 | 7 | 43 | 86% | | | | |
| Buffalo | Male | 30 | 21 | 9 | 30% | 67 | 5 | 62 | 93% | | | | |
| | Female | 10 | 7 | 3 | 30% | 118 | 22 | 96 | 81% | | | | |
| Hall | Male | 41 | 17 | 24 | 59% | 287 | 45 | 242 | 84% | | | | |
| | Unknown 1 1 0 0% 76 10 66 87% | | | | | | | | | | | | |
| District Total 88 52 36 41% 598 89 509 85% | | | | | | | | | | | | | |

| | Juvenile Access to Counsel by County and Race/Ethnicity | | | | | | | | | | | | | |
|------------|---------------------------------------------------------|-------------------------------------|-------------------------|-------------------|-------------------|-------------------------------------|-------------------------|-------------------|-------------------|--|--|--|--|--|
| | | | Juvenile C | ourt Cases | | | Criminal C | ourt Cases | | | | | | |
| County | Race/ Ethnicity | Total Juvenile Court Cases | # Without Counsel | # With Counsel | % With Counsel | Total Criminal Court Cases | # Without Counsel | # With Counsel | % With Counsel | | | | | |
| | Am. Indian | 3 | 0 | - | - | - | - | | | | | | | |
| | Asian/P.I. | - | - | - | - | 3 | 3 | 0 | 0% | | | | | |
| Duffela | Black | 3 | 0 | 3 | 100% | 2 | 1 | 1 | 50% | | | | | |
| Buffalo | Hispanic | 4 | 0 | 4 | 100% | 3 | 2 | 1 | 33% | | | | | |
| | White | 15 | 2 | 13 | 87% | 28 | 21 | 7 | 25% | | | | | |
| | Unknown | 92 | 10 | 82 | 89% | - | - | - | - | | | | | |
| | Black | - | - | - | - | 6 | 2 | 4 | 67% | | | | | |
| 1.1-11 | Hispanic | - | - | - | - | 31 | 14 | 17 | 55% | | | | | |
| Hall | White | 1 | 0 | 1 | 100% | 13 | 8 | 5 | 38% | | | | | |
| | Unknown | 480 | 77 | 403 | 84% | 2 | 1 | 1 | 50% | | | | | |
| District 7 | Total | 598 | 89 | 509 | 85% | 88 | 52 | 36 | 41% | | | | | |

Part (a) Juvenile Petitions and Adjudications

Nebraska Revised Statute 24-1007 (a) Juveniles prosecuted in juvenile court under subdivision (1), (2), (3)(b), or (4) of section 43-247, including the total number of filings and adjudications.

The Juvenile Petitions and Adjudications tables report the number of new juvenile cases and corresponding percent of adjudications by case type and demographic group for cases filed in 2021. The data consists of both county court and separate juvenile court cases. Only the most serious offense is counted for cases with multiple charges, pleas or findings. Cases are counted in the Admit column if at least one charge was admitted to in court. Supplemental petitions are not included in this data set. Cases filed in 2021 may not have reached the adjudication stage of proceedings. Juvenile cases where the age is unknown, if any, are included in the report.

| | Juvenile Petitions and Adjudication by Case Type District | | | | | | | | | | | | |
|------------------|--------------------------------------------------------------|---------|------------------|-----------------------|----------------|------------------|-----------------------|-------------|------------------|-----------------------|---------|------------------|-----------------------|
| | | Tra | affic Offe | ense | Status Offense | | | Misdemeanor | | | Felony | | |
| Demo- graphic | Cohort | Filings | Adjudi- cated | % Adjudi- cated | Filings | Adjudi- cated | % Adjudi- cated | Filings | Adjudi- cated | % Adjudi- cated | Filings | Adjudi- cated | % Adjudi- cated |
| | 14-15 | 20 | 19 | 95% | 10 | 9 | 90% | 60 | 49 | 82% | 7 | 7 | 100% |
| Age Group | 16 | 16 | 15 | 94% | 8 | 5 | 62% | 53 | 43 | 81% | 4 | 4 | 100% |
| 0.004 | 17 | 22 | 21 | 95% | 3 | 0 | 0% | 49 | 38 | 78% | 1 | 1 | 100% |
| | Female | 12 | 11 | 92% | 12 | 8 | 67% | 43 | 33 | 77% | 0 | 0 | 0% |
| Sex | Male | 29 | 28 | 97% | 6 | 3 | 50% | 117 | 95 | 81% | 12 | 12 | 100% |
| | Unknown | 17 | 16 | 94% | 3 | 3 | 100% | 2 | 2 | 100% | 0 | 0 | 0% |
| | Black | 5 | 5 | 100% | 0 | 0 | 0% | 8 | 8 | 100% | 2 | 2 | 100% |
| Race/ | Hispanic | 9 | 9 | 100% | 1 | 1 | 100% | 12 | 11 | 92% | 0 | 0 | 0% |
| Ethnicity | Ethnicity White 37 34 92% | | | | | 6 | 75% | 103 | 81 | 79% | 7 | 7 | 100% |
| | Unknown | 7 | 7 | 100% | 12 | 7 | 58% | 39 | 30 | 77% | 3 | 3 | 100% |
| District Tot | istrict Total 58 55 95% 21 14 67% 162 130 80% 12 12 100% | | | | | | | | | | | | |

| | | | | Juvenile | | | udicatio | | se Type, | | | | |
|--------------|--------------|---------|------------------|-----------------------|---------|------------------|-----------------------|---------|------------------|-----------------------|---------|------------------|-----------------------|
| | | Tr | affic Offe | nse | St | atus Offe | nse | N | 1isdemear | nor | | Felony | |
| County | Age Group | Filings | Adjudi- cated | % Adjudi- cated |
| | 14-15 | 13 | 13 | 100% | 2 | 2 | 100% | 29 | 26 | 90% | 2 | 2 | 100% |
| Adams | 16 | 10 | 9 | 90% | 3 | 3 | 100% | 28 | 25 | 89% | 1 | 1 | 100% |
| | 17 | 16 | 15 | 94% | 0 | 0 | 0% | 32 | 28 | 88% | 1 | 1 | 100% |
| | 14-15 | 2 | 2 | 100% | 1 | 1 | 100% | 5 | 4 | 80% | 2 | 2 | 100% |
| Clay | 16 | 3 | 3 | 100% | 2 | 1 | 50% | 5 | 4 | 80% | 2 | 2 | 100% |
| | 17 | 0 | 0 | 0% | 0 | 0 | 0% | 1 | 0 | 0% | 0 | 0 | 0% |
| | 14-15 | 0 | 0 | 0% | 1 | 1 | 100% | 1 | 1 | 100% | 0 | 0 | 0% |
| Fillmore | 16 | 1 | 1 | 100% | 0 | 0 | 0% | 1 | 1 | 100% | 1 | 1 | 100% |
| | 17 | 1 | 1 | 100% | 0 | 0 | 0% | 2 | 2 | 100% | 0 | 0 | 0% |
| | 14-15 | 0 | 0 | 0% | 0 | 0 | 0% | 7 | 3 | 43% | 2 | 2 | 100% |
| Harlan | 16 | 0 | 0 | 0% | 0 | 0 | 0% | 5 | 1 | 20% | 0 | 0 | 0% |
| | 17 | 0 | 0 | 0% | 0 | 0 | 0% | 2 | 1 | 50% | 0 | 0 | 0% |
| | 14-15 | 3 | 3 | 100% | 2 | 2 | 100% | 4 | 3 | 75% | 1 | 1 | 100% |
| Kearney | 16 | 1 | 1 | 100% | 0 | 0 | 0% | 3 | 3 | 100% | 0 | 0 | 0% |
| | 17 | 3 | 3 | 100% | 1 | 0 | 0% | 5 | 4 | 80% | 0 | 0 | 0% |
| | 14-15 | 1 | 0 | 0% | 0 | 0 | 0% | 3 | 2 | 67% | 0 | 0 | 0% |
| Nuckolls | 16 | 1 | 1 | 100% | 0 | 0 | 0% | 1 | 1 | 100% | 0 | 0 | 0% |
| | 17 | 0 | 0 | 0% | 0 | 0 | 0% | 1 | 1 | 100% | 0 | 0 | 0% |
| | 14-15 | 1 | 1 | 100% | 3 | 2 | 67% | 11 | 10 | 91% | 0 | 0 | 0% |
| Phelps | 16 | 0 | 0 | 0% | 1 | 0 | 0% | 8 | 6 | 75% | 0 | 0 | 0% |
| | 17 | 1 | 1 | 100% | 1 | 0 | 0% | 4 | 1 | 25% | 0 | 0 | 0% |
| | 14-15 | 0 | 0 | 0% | 1 | 1 | 100% | 0 | 0 | 0% | 0 | 0 | 0% |
| Webster | 16 | 0 | 0 | 0% | 2 | 1 | 50% | 2 | 2 | 100% | 0 | 0 | 0% |
| | 17 | 1 | 1 | 100% | 1 | 0 | 0% | 2 | 1 | 50% | 0 | 0 | 0% |
| District Tot | al | 58 | 55 | 95% | 21 | 14 | 67% | 162 | 130 | 80% | 12 | 12 | 100% |

| | | | Juve | enile Ca | | d Adjud ounty a | | by Ca | se Type | , | | | |
|--------------|----------------|---------|------------------|-----------------------|---------|--------------------|-----------------------|---------|------------------|-----------------------|---------|------------------|-----------------------|
| | | Tı | affic Offe | nse | St | tatus Offe | nse | N | ∕lisdemear | nor | | Felony | |
| County | Sex | Filings | Adjudi- cated | % Adjudi- cated | Filings | Adjudi- cated | % Adjudi- cated | Filings | Adjudi- cated | % Adjudi- cated | Filings | Adjudi- cated | % Adjudi- cated |
| | Female | 8 | ω | 100% | 4 | 4 | 100% | 29 | 24 | 83% | 0 | 0 | 0% |
| Adams | Male | 17 | 16 | 94% | 1 | 1 | 100% | 58 | 53 | 91% | 4 | 4 | 100% |
| | Unknown | 14 | 13 | 93% | 0 | 0 | 0% | 2 | 2 | 100% | 0 | 0 | 0% |
| | Female | 1 | 1 | 100% | 2 | 1 | 50% | 2 | 2 | 100% | 0 | 0 | 0% |
| Clay | Male | 4 | 4 | 100% | 0 | 0 | 0% | 9 | 6 | 67% | 4 | 4 | 100% |
| | Unknown | 0 | 0 | 0% | 1 | 1 | 100% | 0 | 0 | 0% | 0 | 0 | 0% |
| Fillmore | Female | 0 | 0 | 0% | 1 | 1 | 100% | 0 | 0 | 0% | 0 | 0 | 0% |
| riumore | Male | 2 | 2 | 100% | 0 | 0 | 0% | 4 | 4 | 100% | 1 | 1 | 100% |
| Harlan | Female | 0 | 0 | 0% | 0 | 0 | 0% | 4 | 2 | 50% | 0 | 0 | 0% |
| martan | Male | 0 | 0 | 0% | 0 | 0 | 0% | 10 | 3 | 30% | 2 | 2 | 100% |
| | Female | 0 | 0 | 0% | 1 | 1 | 100% | 3 | 2 | 67% | 0 | 0 | 0% |
| Kearney | Male | 4 | 4 | 100% | 2 | 1 | 50% | 9 | 8 | 89% | 1 | 1 | 100% |
| | Unknown | 3 | 3 | 100% | 0 | 0 | 0% | 0 | 0 | 0% | 0 | 0 | 0% |
| Nuckolls | Female | 2 | 1 | 50% | 0 | 0 | 0% | 1 | 0 | 0% | 0 | 0 | 0% |
| Nuckous | Male | 0 | 0 | 0% | 0 | 0 | 0% | 4 | 4 | 100% | 0 | 0 | 0% |
| Dhalna | Female | 0 | 0 | 0% | 2 | 1 | 50% | 1 | 1 | 100% | 0 | 0 | 0% |
| Phelps | Male | 2 | 2 | 100% | 3 | 1 | 33% | 22 | 16 | 73% | 0 | 0 | 0% |
| | Female | 1 | 1 | 100% | 2 | 0 | 0% | 3 | 2 | 67% | 0 | 0 | 0% |
| Webster | Male | 0 | 0 | 0% | 0 | 0 | 0% | 1 | 1 | 100% | 0 | 0 | 0% |
| | Unknown 0 0 0% | | | | | 2 | 100% | 0 | 0 | 0% | 0 | 0 | 0% |
| District Tot | tal | 58 | 55 | 95% | 21 | 14 | 67% | 162 | 130 | 80% | 12 | 12 | 100% |

| | | | Juve | | | | lication ce/Ethr | | se Type | , | | | |
|-------------|----------|-----------------|------------------|-----------------------|---------|------------------|-----------------------|---------|------------------|-----------------------|---------|------------------|-----------------------|
| | | Traffic Offense | | Status Offense | | | Misdemeanor | | | Felony | | | |
| County | Race | Filings | Adjudi- cated | % Adjudi- cated | Filings | Adjudi- cated | % Adjudi- cated | Filings | Adjudi- cated | % Adjudi- cated | Filings | Adjudi- cated | % Adjudi- cated |
| | Black | 4 | 4 | 100% | 0 | 0 | 0% | 8 | 8 | 100% | 2 | 2 | 100% |
| Adams | Hispanic | 5 | 5 | 100% | 0 | 0 | 0% | 9 | 8 | 89% | 0 | 0 | 0% |
| Audilis | White | 25 | 23 | 92% | 2 | 2 | 100% | 54 | 48 | 89% | 2 | 2 | 100% |
| | Unknown | 5 | 5 | 100% | 3 | 3 | 100% | 18 | 15 | 83% | 0 | 0 | 0% |
| | Hispanic | 1 | 1 | 100% | 1 | 1 | 100% | 1 | 1 | 100% | 0 | 0 | 0% |
| Clay | White | 4 | 4 | 100% | 0 | 0 | 0% | 6 | 4 | 67% | 2 | 2 | 100% |
| | Unknown | 0 | 0 | 0% | 2 | 1 | 50% | 4 | 3 | 75% | 2 | 2 | 100% |
| Fillmore | White | 1 | 1 | 100% | 0 | 0 | 0% | 2 | 2 | 100% | 0 | 0 | 0% |
| Tittinore | Unknown | 1 | 1 | 100% | 1 | 1 | 100% | 2 | 2 | 100% | 1 | 1 | 100% |
| Harlan | White | 0 | 0 | 0% | 0 | 0 | 0% | 13 | 5 | 38% | 2 | 2 | 100% |
| Tiartari | Unknown | 0 | 0 | 0% | 0 | 0 | 0% | 1 | 0 | 0% | 0 | 0 | 0% |
| | Black | 1 | 1 | 100% | 0 | 0 | 0% | 0 | 0 | 0% | 0 | 0 | 0% |
| Kearney | Hispanic | 3 | 3 | 100% | 0 | 0 | 0% | 1 | 1 | 100% | 0 | 0 | 0% |
| Realifiey | White | 3 | 3 | 100% | 1 | 1 | 100% | 6 | 6 | 100% | 1 | 1 | 100% |
| | Unknown | 0 | 0 | 0% | 2 | 1 | 50% | 5 | 3 | 60% | 0 | 0 | 0% |
| Nuckolls | White | 1 | 0 | 0% | 0 | 0 | 0% | 2 | 2 | 100% | 0 | 0 | 0% |
| TVUCKOUS | Unknown | 1 | 1 | 100% | 0 | 0 | 0% | 3 | 2 | 67% | 0 | 0 | 0% |
| Phelps | White | 2 | 2 | 100% | 4 | 2 | 50% | 20 | 14 | 70% | 0 | 0 | 0% |
| тпефз | Unknown | 0 | 0 | 0% | 1 | 0 | 0% | 3 | 3 | 100% | 0 | 0 | 0% |
| | Hispanic | 0 | 0 | 0% | 0 | 0 | 0% | 1 | 1 | 100% | 0 | 0 | 0% |
| Webster | White | 1 | 1 | 100% | 1 | 1 | 100% | 0 | 0 | 0% | 0 | 0 | 0% |
| | Unknown | 0 | 0 | 0% | 3 | 1 | 33% | 3 | 2 | 67% | 0 | 0 | 0% |
| District To | otal | 58 | 55 | 95% | 21 | 14 | 67% | 162 | 130 | 80% | 12 | 12 | 100% |

Part (b) Juveniles Prosecuted in Adult Criminal Court - Case Type

Nebraska Revised Statute 24-1007 (b) Juveniles prosecuted in adult criminal court for felonies, misdemeanors, and traffic offenses. The information shall include juveniles sentenced to terms in adult jails and prisons and juveniles placed on adult probation.

Juveniles Prosecuted in Adult Criminal Court tables consist of criminal and traffic cases in county court and criminal cases in district court that reached the point of sentencing in 2021. Cases with multiple charges are counted once per case and reported as the most severe offense. Cases for juveniles ages 13 and below must be filed and stay in juvenile court; however, judges have the authority to allow these cases in criminal court. Therefore, only juveniles ages 14 through 17 at the time of the offense appear in adult criminal court data.

| Juveniles Prosecuted in Adult Criminal Court by Case Type District | | | | | | | | | | | |
|--------------------------------------------------------------------------|---------|----------------|---------------|----------------|-----------------------------------------------|----------------|-----------------------------------------------|--|--|--|--|
| | | All C | Cases | Misde | meanor | Fel | ony | | | | |
| Demographic | Cohort | Total Cases | % of Total | Total Cases | % of Total for Case Type Group | Total Cases | % of Total for Case Type Group | | | | |
| Age Group | 16 | 1 | 50% | 1 | 100% | 0 | - | | | | |
| | 17 | 1 | 50% | 0 | - | 1 | 100% | | | | |
| Race/Ethnicity | White | 1 | 100% | 0 | - | 1 | 100% | | | | |
| | Unknown | 1 | - | 1 | - | 0 | - | | | | |
| Sex | Male | 1 | 100% | 0 | - | 1 | 100% | | | | |
| | Unknown | 1 | - | 1 | - | 0 | - | | | | |
| District Total | | 2 | 100% | 1 | 50% | 1 | 50% | | | | |

| Juvenile | Juveniles Prosecuted in Adult Criminal Court by Case Type, County and Age Group | | | | | | | | | |
|----------------------------|---------------------------------------------------------------------------------------|---|---|---|---|--|--|--|--|--|
| County Age Group # # # # # | | | | | | | | | | |
| Clay | 17 | 1 | 0 | 0 | 1 | | | | | |
| Kearney | Kearney 16 1 0 1 0 | | | | | | | | | |
| District T | District Total 2 0 1 1 | | | | | | | | | |

| Juveniles Prosecuted in Adult Criminal Court by Case Type, County and Sex | | | | | | | | | |
|---------------------------------------------------------------------------------|------------------------|---|---|---|---|--|--|--|--|
| County Sex Cases Traffic Misdemeanor Felony | | | | | | | | | |
| | | # | # | # | # | | | | |
| Clay | Male | 1 | 0 | 0 | 1 | | | | |
| Kearney | Unknown | 1 | 0 | 1 | 0 | | | | |
| District T | District Total 2 0 1 1 | | | | | | | | |

| Juveniles Prosecuted in Adult Criminal Court by Case Type, County and Race/Ethnicity | | | | | | | | | | |
|--------------------------------------------------------------------------------------------|-----------------------|--------------|-------------|--------|--|--|--|--|--|--|
| County | Race | All Cases | Misdemeanor | Felony | | | | | | |
| | | # | # | # | | | | | | |
| Clay | White | 1 | 0 | 1 | | | | | | |
| Kearney | Kearney Unknown 1 1 0 | | | | | | | | | |
| District T | otal | 2 | 1 | 1 | | | | | | |

Part (b) Juveniles Prosecuted in Adult Criminal Court - Sentence

Nebraska Revised Statute 24-1007 (b) Juveniles prosecuted in adult criminal court for felonies, misdemeanors, and traffic offenses. The information shall include juveniles sentenced to terms in adult jails and prisons and juveniles placed on adult probation.

Juveniles Prosecuted in Adult Criminal Court tables include criminal and traffic cases in county court and criminal cases in district court that reached the point of sentencing in 2021. All sentencing types are included where multiple sentencing types occur within a case (ex. probation/jail). Youth who are sentenced to probation in Adult Court are supervised by Adult Probation. Average age at judgment is the mean calculated for each cohort at the time of their judgment date.

| | Juveniles Prosecuted in Adult Criminal Court by Sentencing District | | | | | | | | | | | | |
|----------------|---------------------------------------------------------------------|--------------------|---------------|--------------------------------|--------------------|----------------|--------------------------------|--------------------|----------------|--------------------------------|--------------------|----------------|--|
| | | Total C | ases | | Proba | ation | | Ja | il | | Prison | | |
| Demographic | Cohort | Number of Cases | % of Total | Average Age at Judgement | Number of Cases | % of Cohort | Average Age at Judgement | Number of Cases | % of Cohort | Average Age at Judgement | Number of Cases | % of Cohort | |
| A == C===== | 16 | 1 | 50% | 24 | 1 | 100% | 24 | 0 | 0% | 24 | 0 | 0% | |
| Age Group | 17 | 1 | 50% | 18 | 1 | 100% | 18 | 0 | 0% | 18 | 0 | 0% | |
| C | Unknown | 1 | 0% | 24 | 1 | 100% | 24 | 0 | 0% | 24 | 0 | 0% | |
| Sex | Male | 1 | 100% | 18 | 1 | 100% | 18 | 0 | 0% | 18 | 0 | 0% | |
| Dasa/Ethnisity | Unknown | 1 | 0% | 24 | 1 | 100% | 24 | 0 | 0% | 24 | 0 | 0% | |
| Race/Ethnicity | White | 1 | 100% | 18 | 1 | 100% | 18 | 0 | 0% | 18 | 0 | 0% | |
| District Total | | 2 | 100% | 20 | 2 | 100% | 20 | 0 | 0% | 20 | 0 | 0% | |

| | Juveniles Prosecuted in Adult Criminal Court by Sentence, County and Age Group | | | | | | | | | | | |
|-------------------------------|-----------------------------------------------------------------------------------|--------------------|--------------------------------|----------------------------------------|----|------|----|--------|--|--|--|--|
| | ^ | Total Cases | Proba | tion | | Jail | | Prison | | | | |
| County | Age Group | Number of Cases | Average Age at Judgement | Age at Of Cases Age at Of Cases Age at | | | | | | | | |
| Clay | 17 | 1 | 18 | 1 | 18 | 0 | 18 | 0 | | | | |
| Kearney | 16 | 1 | 24 | 1 | 24 | 0 | 24 | 0 | | | | |
| District Total 2 20 2 20 0 20 | | | | | | | | 0 | | | | |

| | Juveniles Prosecuted in Adult Criminal Court by Sentence, County and Sex | | | | | | | | | | | |
|------------|-----------------------------------------------------------------------------|--------------------|--------------------------------|---------------------------------|-----|--------------------|--------------------------------|--------------------|--|--|--|--|
| | | Total Cases | Proba | tion | Jai | l | Prison | | | | | |
| County | Sex | Number of Cases | Average Age at Judgement | Age at Of Cases Age at Of Cases | | Number of Cases | Average Age at Judgement | Number of Cases | | | | |
| Clay | Male | 1 | 18 | 1 | 18 | 0 | 18 | 0 | | | | |
| Kearney | Unknown | 1 | 24 | 1 | 24 | 0 | 24 | 0 | | | | |
| District T | District Total 2 20 2 20 0 20 0 | | | | | | | | | | | |

Juveniles Prosecuted in Adult Criminal Court by Sentence, County and Race/Ethnicity Total Probation Jail Prison Cases County Race Average Average Average Number Number Number Number Age at Age at Age at of Cases of Cases of Cases of Cases Judgement Judgement Judgement White 18 1 18 0 18 0 Clay 1 24 Kearney Unknown 1 1 24 0 24 0 2 20 2 0 District Total 20 20 0

Part (c) Motions to Transfer Cases and Cases Transferred

Nebraska Revised Statute 24-1007 (c) The number of motions to transfer and the number of cases transferred to adult court from juvenile court and from adult criminal court to juvenile court.

The data represents motions to transfer filed in 2021 and transfers between court types which occurred in 2021. Therefore, the exact same subset of cases may not be represented in both columns. There can be multiple motions to transfer within a single case which, if filed in the same calendar year, would all be included in the counts below. Some cases may have a motion to transfer, but no transfer actually occurs.

| | Motions to Transfer Courts and Transfers District | | | | | | | | | | | |
|----------------|---------------------------------------------------|---------------------------------------------|---------------|------------------------------|---------------|---------------------------------------------|---------------|---------------------------|---------------|--|--|--|
| | | Juveni | le Court | t to Adult C | ourt | Adu | lt Court | to Juvenile Cour | t | | | |
| Demographic | Cohort | Motion to Transfer Juv to Adult | % of Total | Transfers Juv to Adult | % of Total | Motion to Transfer Adult to Juv | % of Total | Transfers Adult to Juv | % of Total | | | |
| | 14-15 | 0 | - | 0 | - | 0 | - | 13 | 31% | | | |
| Age Group | 16 | 0 | 1 | 0 | - | 0 | ı | 12 | 29% | | | |
| | 17 | 1 | 100% | 0 | - | 0 | - | 17 | 40% | | | |
| | Black | 0 | - | 0 | - | 0 | - | 4 | 11% | | | |
| D /54 : - : 4 | Hispanic | 0 | - | 0 | - | 0 | - | 6 | 17% | | | |
| Race/Ethnicity | White | 1 | 100% | 0 | - | 0 | - | 26 | 72% | | | |
| | Unknown | 0 | - | 0 | - | 0 | - | 6 | - | | | |
| Cav | Female | 1 | 100% | 0 | - | 0 | - | 14 | 33% | | | |
| Sex | Male | 0 | - | 0 | - | 0 | - | 28 | 67% | | | |
| District Total | | 1 | - | 0 | - | 0 | - | 42 | - | | | |

| Motions to Transfer Courts and Transfers, County and Age Group | | | | | | | | | | |
|-------------------------------------------------------------------|---------------------|---|------------------------|----------------------------------|---------------------|--|--|--|--|--|
| | | - | e Court to It Court | Adult Court to Juvenile Court | | | | | | |
| County | County Age Group | | Cases Transfered | Motion to Transfer | Cases Transfered | | | | | |
| | 14-15 | 0 | 0 | 0 | 12 | | | | | |
| Adams | 16 | 0 | 0 | 0 | 9 | | | | | |
| | 17 | 1 | 0 | 0 | 13 | | | | | |
| Fillmore | 16 | 0 | 0 | 0 | 2 | | | | | |
| | 14-15 | 0 | 0 | 0 | 1 | | | | | |
| Kearney | 16 | 0 | 0 | 0 | 1 | | | | | |
| | 17 | 0 | 0 | 0 | 4 | | | | | |
| District T | otal | 1 | 0 | 0 | 42 | | | | | |

| | Motions to Transfer Courts and Transfers, County and Sex | | | | | | | | | | |
|------------|-------------------------------------------------------------|-------------------------------------|------------------------|----------------------------------|---------------------|--|--|--|--|--|--|
| | | | e Court to It Court | Adult Court to Juvenile Court | | | | | | | |
| County | Sex | Motion to Transfer Transfered | | Motion to Transfer | Cases Transfered | | | | | | |
| A el e : | Female | 1 | 0 | 0 | 13 | | | | | | |
| Adams | Male | 0 | 0 | 0 | 21 | | | | | | |
| Fillmore | Male | 0 | 0 | 0 | 2 | | | | | | |
| Female | | 0 | 0 | 0 | 1 | | | | | | |
| Kearney | Male | 0 | 0 | 0 | 5 | | | | | | |
| District T | otal | 1 | 0 | 0 | 42 | | | | | | |

| Motions to Transfer Courts and Transfers, County and Race/Ethnicity | | | | | | | | | | |
|------------------------------------------------------------------------|--------------------|----------------------------|------------------------|----------------------------------|---------------------|--|--|--|--|--|
| | | • | e Court to It Court | Adult Court to Juvenile Court | | | | | | |
| County | Race/ Ethnicity | Motion to Cases Transfered | | Motion to Transfer | Cases Transfered | | | | | |
| | Black | 0 | 0 | 0 | 4 | | | | | |
| Adams | Hispanic | 0 | 0 | 0 | 3 | | | | | |
| Adams | White | 1 | 0 | 0 | 21 | | | | | |
| | Unknown | 0 | 0 | 0 | 6 | | | | | |
| Fillmore | White | 0 | 0 | 0 | 2 | | | | | |
| Vaarney | Hispanic | 0 | 0 | 0 | 3 | | | | | |
| Kearney | White | 0 | 0 | 0 | 3 | | | | | |
| District T | otal | 1 | 0 | 0 | 42 | | | | | |

Part (d) Juvenile Probation Activity

Nebraska Revised Statute 24-1007 (d) Juveniles placed on juvenile probation, the number of juveniles on probation in out-of-home care, the number of juveniles completing probation, the number of motions to revoke probation and probation revocations, and the average length of time on probation.

The Juvenile Probation Activity - Youth data is provided from the Administrative Office of Probation's case management system, Nebraska Probation Application for Community Safety (NPACS). The table reports the number and percent of youth with various activity during the year. Youth are counted once in each category, regardless of the number of out-of-home placements, motions to revoke, or cases they may have in the year. Age groups are calculated specific to the activity as footnoted.

| | Juvenile | Proba Distr | | ctivity | | | |
|----------------|------------------|------------------------|---------------|------------------------------|---------------|-------------------------|---------------|
| Demographic | Cohort | Placed on Probation | | Out-of- home Placement | | Satisfactory Release | |
| | | # of Youth | % of Total | # of Youth | % of Total | # of Youth | % of Total |
| | 11-13 | 23 | 13% | 9 | 12% | 28 | 16% |
| | 14-15 | 56 | 33% | 30 | 41% | 74 | 41% |
| Age Group | 16 | 42 | 25% | 12 | 16% | 44 | 24% |
| | 17 | 38 | 22% | 17 | 23% | 29 | 16% |
| | 18 | 12 | 7% | 6 | 8% | 5 | 3% |
| Sav | Female | 50 | 29% | 26 | 35% | 53 | 29% |
| Sex | Male | 121 | 71% | 48 | 65% | 127 | 71% |
| | Black | 9 | 5% | 9 | 12% | 16 | 9% |
| | Indian | 0 | 0% | 2 | 3% | 3 | 2% |
| Race | Other | 20 | 12% | 14 | 19% | 10 | 6% |
| | Pacific Islander | 0 | 0% | 0 | 0% | 2 | 1% |
| | White | 142 | 83% | 49 | 66% | 149 | 83% |
| Ethnisity | Hispanic | 28 | 16% | 14 | 19% | 24 | 13% |
| Ethnicity | Not Hispanic | 143 | 84% | 60 | 81% | 156 | 87% |
| District Total | | 171 | 100% | 74 | 100% | 180 | 100% |

^{1.} Age at which the probation term began. 2. Age at the first admission to out-of-home placement. 3. Age as of the file date for motion to revoke. 4. Age as of the disposition date for motion to revoke. 5. Age as of the disposition date for discharge from probation.

| | Ju | venile I | Probat Distri | | tivity | | |
|-----------|-------|----------------|------------------|-----------------------|---------------|-----------------|---------------|
| County | Age | Place Proba | | Out- hor Placer | me | Satisfa Rele | |
| | Group | # of Youth | % of Total | # of Youth | % of Total | # of Youth | % of Total |
| | 11-13 | 18 | 11% | 4 | 5% | 18 | 10% |
| | 14-15 | 44 | 26% | 22 | 30% | 50 | 28% |
| Adams | 16 | 26 | 15% | 6 | 8% | 36 | 20% |
| | 17 | 26 | 15% | 14 | 19% | 26 | 14% |
| | 18 | 6 | 4% | 6 | 8% | 2 | 1% |
| | 11-13 | 2 | 1% | 0 | 0% | 0 | 0% |
| Clay | 14-15 | 4 | 2% | 0 | 0% | 8 | 4% |
| Clay | 16 | 6 | 4% | 6 | 8% | 0 | 0% |
| | 17 | 4 | 2% | 0 | 0% | 0 | 0% |
| | 11-13 | 1 | 1% | 1 | 1% | 0 | 0% |
| F:II | 14-15 | 0 | 0% | 0 | 0% | 2 | 1% |
| Fillmore | 17 | 0 | 0% | 1 | 1% | 1 | 1% |
| | 18 | 0 | 0% | 0 | 0% | 1 | 1% |
| Franklin | 16 | 0 | 0% | 0 | 0% | 2 | 1% |
| Frankun | 18 | 2 | 1% | 0 | 0% | 0 | 0% |
| | 11-13 | 0 | 0% | 0 | 0% | 2 | 1% |
| Harlan | 14-15 | 2 | 1% | 0 | 0% | 0 | 0% |
| narian | 16 | 2 | 1% | 0 | 0% | 0 | 0% |
| | 17 | 2 | 1% | 0 | 0% | 2 | 1% |
| | 11-13 | 0 | 0% | 0 | 0% | 2 | 1% |
| | 14-15 | 4 | 2% | 2 | 3% | 4 | 2% |
| Kearney | 16 | 2 | 1% | 0 | 0% | 0 | 0% |
| | 17 | 2 | 1% | 0 | 0% | 0 | 0% |
| | 18 | 2 | 1% | 0 | 0% | 0 | 0% |
| Nicela II | 14-15 | 0 | 0% | 0 | 0% | 2 | 1% |
| Nuckolls | 16 | 0 | 0% | 0 | 0% | 2 | 1% |
| | 11-13 | 2 | 1% | 4 | 5% | 4 | 2% |
| Phelps | 14-15 | 2 | 1% | 4 | 5% | 6 | 3% |
| | 16 | 4 | 2% | 0 | 0% | 4 | 2% |

| | Juvenile Probation Activity District | | | | | | | | | | |
|-------------|--------------------------------------|------------------------|---------------|------------------------------|---------------|-------------------------|---------------|--|--|--|--|
| County | Age | Placed on Probation | | Out-of- home Placement | | Satisfactory Release | | | | | |
| | Group | # of Youth | % of Total | # of Youth | % of Total | # of Youth | % of Total | | | | |
| Dhalna | 17 | 4 | 2% | 2 | 3% | 0 | 0% | | | | |
| Phelps | 18 | 2 | 1% | 0 | 0% | 2 | 1% | | | | |
| | 11-13 | 0 | 0% | 0 | 0% | 2 | 1% | | | | |
| Webster | 14-15 | 0 | 0% | 2 | 3% | 2 | 1% | | | | |
| | 16 | 2 | 1% | 0 | 0% | 0 | 0% | | | | |
| District To | otal | 171 | 100% | 74 | 100% | 180 | 100% | | | | |

| | Ju | venile I | Probat Distri | | tivity | | |
|-------------|--------|----------------|------------------|---------------|------------------------------|---------------|---------------|
| County | Sex | Place Proba | | hor | Out-of- home Placement | | actory |
| | | # of Youth | % of Total | # of Youth | % of Total | # of Youth | % of Total |
| Adams | Female | 40 | 23% | 24 | 32% | 38 | 21% |
| Adams | Male | 80 | 47% | 28 | 38% | 94 | 52% |
| Clay | Female | 4 | 2% | 0 | 0% | 4 | 2% |
| Clay | Male | 12 | 7% | 6 | 8% | 4 | 2% |
| Fillmore | Female | 0 | 0% | 0 | 0% | 1 | 1% |
| Fillmore | Male | 1 | 1% | 2 | 3% | 3 | 2% |
| Franklin | Female | 0 | 0% | 0 | 0% | 2 | 1% |
| Franklin | Male | 2 | 1% | 0 | 0% | 0 | 0% |
| Harlan | Male | 6 | 4% | 0 | 0% | 4 | 2% |
| Ka awa au | Female | 2 | 1% | 0 | 0% | 0 | 0% |
| Kearney | Male | 8 | 5% | 2 | 3% | 6 | 3% |
| Nuckolls | Male | 0 | 0% | 0 | 0% | 4 | 2% |
| Dholne | Female | 4 | 2% | 2 | 3% | 8 | 4% |
| Phelps | Male | 10 | 6% | 8 | 11% | 8 | 4% |
| Webster | Male | 2 | 1% | 2 | 3% | 4 | 2% |
| District To | otal | 171 | 100% | 74 | 100% | 180 | 100% |

| | Juven | ile Prol Di: | bation strict | Activit | .y | | |
|-------------|------------------|-----------------|------------------|------------------------------|---------------|-------------------------|---------------|
| County | Race | Place Proba | | Out-of- home Placement | | Satisfactory Release | |
| | | # of Youth | % of Total | # of Youth | % of Total | # of Youth | % of Total |
| | Black | 6 | 4% | 6 | 8% | 16 | 9% |
| | Other | 18 | 11% | 14 | 19% | 10 | 6% |
| Adams | Pacific Islander | 0 | 0% | 0 | 0% | 2 | 1% |
| | White | 96 | 56% | 30 | 41% | 104 | 58% |
| | Indian | 0 | 0% | 2 | 3% | 0 | 0% |
| Class | White | 14 | 8% | 6 | 8% | 8 | 4% |
| Clay | Other | 2 | 1% | 0 | 0% | 0 | 0% |
| | Indian | 0 | 0% | 0 | 0% | 1 | 1% |
| Fillmore | White | 0 | 0% | 1 | 1% | 3 | 2% |
| | Black | 1 | 1% | 1 | 1% | 0 | 0% |
| Franklin | White | 2 | 1% | 0 | 0% | 2 | 1% |
| Harlan | White | 6 | 4% | 0 | 0% | 4 | 2% |
| | Indian | 0 | 0% | 0 | 0% | 2 | 1% |
| Kearney | White | 8 | 5% | 0 | 0% | 4 | 2% |
| | Black | 2 | 1% | 2 | 3% | 0 | 0% |
| Nuckolls | White | 0 | 0% | 0 | 0% | 4 | 2% |
| Phelps | White | 14 | 8% | 10 | 14% | 16 | 9% |
| Webster | White | 2 | 1% | 2 | 3% | 4 | 2% |
| District To | otal | 171 | 100% | 74 | 100% | 180 | 100% |

| | Juve | nile Pro D | batio istrict | n Activ | ity | | |
|-------------|--------------|------------------------|------------------|----------------------|---------------|-------------------------|---------------|
| County | Ethnicity | Placed on Probation | | Out- hor Place | ne | Satisfactory Release | |
| | | # of Youth | % of Total | # of Youth | % of Total | # of Youth | % of Total |
| Adams | Hispanic | 22 | 13% | 14 | 19% | 18 | 10% |
| Adams | Not Hispanic | 98 | 57% | 38 | 51% | 114 | 63% |
| Class | Hispanic | 4 | 2% | 0 | 0% | 0 | 0% |
| Clay | Not Hispanic | 12 | 7% | 6 | 8% | 8 | 4% |
| Fillmore | Not Hispanic | 1 | 1% | 2 | 3% | 4 | 2% |
| Franklin | Not Hispanic | 2 | 1% | 0 | 0% | 2 | 1% |
| Harlan | Not Hispanic | 6 | 4% | 0 | 0% | 4 | 2% |
| Kearney | Not Hispanic | 10 | 6% | 2 | 3% | 6 | 3% |
| Nuckolls | Not Hispanic | 0 | 0% | 0 | 0% | 4 | 2% |
| District | Hispanic | 0 | 0% | 0 | 0% | 4 | 2% |
| Phelps | Not Hispanic | 14 | 8% | 10 | 14% | 12 | 7% |
| \\/abatc: | Hispanic | 2 | 1% | 0 | 0% | 2 | 1% |
| Webster | Not Hispanic | 0 | 0% | 2 | 3% | 2 | 1% |
| District To | otal | 171 | 100% | 74 | 100% | 180 | 100% |

Part (d) Juvenile Probation - Youth Risk Level and Length of Probation

Nebraska Revised Statute 24-1007 (d) Juveniles placed on juvenile probation, the number of juveniles on probation in out-of-home care, the number of juveniles completing probation, the number of motions to revoke probation and probation revocations, and the average length of time on probation.

Youth Level of Service/Case Management Inventory (YLS/CMI) is an assessment tool used to systematically measure risk for recidivism and appropriate supervision intensity for youth on probation. The following table shows the classification results of youth that entered into Probation in 2021, and another set of youth that discharged from Probation in 2021. Youth that are assessed at low or moderate low risk are matched to JCBR supervision and those assessed at high or moderate high risk are matched to JCBI supervision intensity

| | Youth R | | and Le Distric | | of Probatio | on | | |
|------------------|--------------|----------------------------------|-------------------|--------------|------------------------------------|-----------------------------|-------------------------------|--|
| | | Youth Starting Probation | | | Discharged Probation | Average Length of Probation | | |
| Demo- graphic | Cohort | JCBR/ Low/ Moderate Low | JCBI/ High | JCBR/ Low | JCBI/ High/ Moderate High | Total Youth | Avg Length of Probation | |
| | 11-13 | 4 | 19 | 2 | 6 | 8 | 10.8 | |
| | 14-15 | 14 | 42 | 14 | 21 | 35 | 13.5 | |
| Age Group | 16 | 16 | 26 | 8 | 13 | 21 | 10.7 | |
| | 17 | 6 | 32 | 12 | 30 | 42 | 15.0 | |
| | 18 | 4 | 8 | 5 | 30 | 35 | 17.5 | |
| Sex | Female | 10 | 40 | 8 | 31 | 39 | 15.5 | |
| Sex | Male | 34 | 87 | 33 | 69 | 102 | 13.9 | |
| | Am. Indian | - | - | - | 3 | 3 | 6.3 | |
| | Asian/P.I. | - | - | - | 2 | 2 | 11.0 | |
| Race | Black | - | 9 | 2 | 8 | 10 | 18.4 | |
| | White | 40 | 102 | 39 | 77 | 116 | 13.1 | |
| | Other | 4 | 16 | - | 10 | 10 | 27.4 | |
| Ethnisit. | Hispanic | 8 | 20 | 2 | 14 | 16 | 15.9 | |
| Ethnicity | Not Hispanic | 36 | 107 | 39 | 86 | 125 | 14.1 | |
| District Tota | al | 44 | 127 | 41 | 100 | 141 | 14.3 | |

| | Youth Risk Levels and Length of Probation by County and Age Group | | | | | | | | | | | |
|----------|-------------------------------------------------------------------|----------------------------------|---------------|--------------|------------------------------------|-----------------------------|-------------------------------|--|--|--|--|--|
| | | Youth Sta Probati | _ | | Discharged Probation | Average Length of Probation | | | | | | |
| County | Age Group | JCBR/ Low/ Moderate Low | JCBI/ High | JCBR/ Low | JCBI/ High/ Moderate High | Total Youth | Avg Length of Probation | | | | | |
| | 11-13 | 2 | 16 | 2 | 4 | 6 | 10.7 | | | | | |
| | 14-15 | 10 | 34 | 8 | 8 | 16 | 12.8 | | | | | |
| Adams | 16 | 12 | 14 | 6 | 10 | 16 | 9.8 | | | | | |
| | 17 | 4 | 22 | 80 | 22 | 30 | 14.9 | | | | | |
| | 18 | 2 | 4 | 4 | 20 | 24 | 18.0 | | | | | |
| | 11-13 | 2 | - | - | - | 0 | - | | | | | |
| | 14-15 | 2 | 2 | 2 | - | 2 | 12.0 | | | | | |
| Clay | 16 | 2 | 4 | 2 | - | 2 | 11.0 | | | | | |
| | 17 | - | 4 | - | 2 | 2 | 22.0 | | | | | |
| | 18 | - | - | - | 2 | 2 | 29.0 | | | | | |
| | 11-13 | - | 1 | - | - | 0 | - | | | | | |
| e:11 | 14-15 | - | - | - | 1 | 1 | 9.0 | | | | | |
| Fillmore | 16 | - | - | - | 1 | 1 | 18.0 | | | | | |
| | 18 | - | - | 1 | 2 | 3 | 8.0 | | | | | |
| Franklin | 18 | - | 2 | - | 2 | 2 | 26.0 | | | | | |
| | 14-15 | 2 | - | 2 | - | 2 | 24.0 | | | | | |
| Harlan | 16 | - | 2 | - | - | 0 | - | | | | | |
| | 17 | - | 2 | - | 2 | 2 | 1.0 | | | | | |
| | 14-15 | - | 4 | 2 | 2 | 4 | 14.0 | | | | | |
| | 16 | - | 2 | - | 2 | 2 | 14.0 | | | | | |
| Kearney | 17 | - | 2 | - | - | 0 | - | | | | | |
| | 18 | 2 | - | - | - | 0 | - | | | | | |
| | 17 | - | - | 2 | 2 | 4 | 14.0 | | | | | |
| Nuckolls | 18 | - | - | - | 2 | 2 | 15.0 | | | | | |
| | 11-13 | - | 2 | - | 2 | 2 | 11.0 | | | | | |
| | 14-15 | - | 2 | - | 8 | 8 | 13.0 | | | | | |
| Phelps | 16 | 2 | 2 | - | - | 0 | - | | | | | |
| | 17 | 2 | 2 | 2 | - | 2 | 13.0 | | | | | |
| | 18 | - | 2 | - | 2 | 2 | 8.0 | | | | | |

| | Youth Risk Levels and Length of Probation by County and Age Group | | | | | | | | | |
|-------------|-------------------------------------------------------------------|----------------------------------|---------------|--------------|------------------------------------|----------------|-------------------------------|--|--|--|
| | | | | | Youth Discharged from Probation | | Average Length of Probation | | | |
| County | Age Group | JCBR/ Low/ Moderate Low | JCBI/ High | JCBR/ Low | JCBI/ High/ Moderate High | Total Youth | Avg Length of Probation | | | |
| | 14-15 | - | - | - | 2 | 2 | 13.0 | | | |
| Webster | 16 | - | 2 | - | - | 0 | - | | | |
| | 17 | - | - | - | 2 | 2 | 27.0 | | | |
| District To | otal | 44 | 127 | 41 | 100 | 141 | 14.3 | | | |

| Youth Risk Levels and Length of Probation by County and Sex | | | | | | | | | | |
|-------------------------------------------------------------|--------|---------------------------|---------------|-----------|--------------------------------|--------------------------------|----------------------------|--|--|--|
| | | Youth Starting | Probation | | charged from obation | Average Length of Probation | | | | |
| County | Sex | JCBR/Low/ Moderate Low | JCBI/ High | JCBR/ Low | JCBI/High/ Moderate High | Total Youth | Avg Length of Probation | | | |
| Adams | Female | 6 | 34 | 2 | 22 | 24 | 16.2 | | | |
| Adams | Male | 24 | 56 | 26 | 42 | 68 | 13.4 | | | |
| Clay | Female | 4 | - | 4 | - | 4 | 11.5 | | | |
| Clay | Male | 2 | 10 | - | 4 | 4 | 25.5 | | | |
| Fillmore | Female | - | - | - | 1 | 1 | 9.0 | | | |
| ritilliore | Male | - | 1 | 1 | 2 | 3 | 10.0 | | | |
| Franklin | Female | - | - | - | 2 | 2 | 26.0 | | | |
| Frankun | Male | - | 2 | - | - | 0 | - | | | |
| Harlan | Male | 2 | 4 | 2 | 2 | 4 | 12.5 | | | |
| Kearney | Female | - | 2 | - | - | 0 | • | | | |
| Rearriey | Male | 2 | 6 | 2 | 4 | 6 | 14.0 | | | |
| Nuckolls | Female | - | - | - | 2 | 2 | 15.0 | | | |
| INUCKOUS | Male | - | - | 2 | 2 | 4 | 14.0 | | | |
| Phelps | Female | - | 4 | 2 | 4 | 6 | 13.0 | | | |
| Luerh2 | Male | 4 | 6 | - | 8 | 8 | 11.2 | | | |
| Webster | Male | - | 2 | - | 4 | 4 | 20.0 | | | |
| District Total | | 44 | 127 | 41 | 99 | 140 | 14.4 | | | |

| | Youth | | | Length and Ra | of Probat | tion | | |
|-------------|------------|----------------------------------|---------------|------------------|------------------------------------|-----------------------------|-------------------------------|--|
| | | Youth Sta Probati | _ | | Discharged Probation | Average Length of Probation | | |
| County | Race | JCBR/ Low/ Moderate Low | JCBI/ High | JCBR/ Low | JCBI/ High/ Moderate High | Total Youth | Avg Length of Probation | |
| | Asian/P.I. | - | - | - | 2 | 2 | 11.0 | |
| Adams | Black | - | 6 | 2 | 8 | 10 | 18.4 | |
| Adams | White | 26 | 70 | 26 | 46 | 72 | 12.2 | |
| | Other | 4 | 14 | - | 8 | 8 | 27.0 | |
| Clay | White | 6 | 8 | 4 | 2 | 6 | 15.0 | |
| Clay | Other | - | 2 | - | 2 | 2 | 29.0 | |
| | Am. Indian | - | - | - | 1 | 1 | 9.0 | |
| Fillmore | Black | - | 1 | - | - | 0 | - | |
| | White | - | - | 1 | 2 | 3 | 10.0 | |
| Franklin | White | - | 2 | - | 2 | 2 | 26.0 | |
| Harlan | White | 2 | 4 | 2 | 2 | 4 | 12.5 | |
| | Am. Indian | - | - | - | 2 | 2 | 5.0 | |
| Kearney | Black | - | 2 | - | - | 0 | - | |
| | White | 2 | 6 | 2 | 2 | 4 | 18.5 | |
| Nuckolls | White | - | - | 2 | 4 | 6 | 14.3 | |
| Phelps | White | 4 | 10 | 2 | 12 | 14 | 12.0 | |
| Webster | White | - | 2 | - | 4 | 4 | 20.0 | |
| District To | otal | 44 | 127 | 41 | 99 | 140 | 14.4 | |

| | | Youth Risk Le | | ength of I | | | |
|----------------|----------------------------|------------------------------|---------------|--------------|--------------------------------|----------------|----------------------------|
| | | Youth Starting | g Probation | | scharged from obation | _ | e Length of obation |
| County | Ethnicity | JCBR/Low/ Moderate Low | JCBI/ High | JCBR/ Low | JCBI/High/ Moderate High | Total Youth | Avg Length of Probation |
| Adams | Hispanic | 6 | 16 | - | 10 | 10 | 11.6 |
| Additis | Not Hispanic | 24 | 74 | 28 | 54 | 82 | 14.5 |
| Clay | Hispanic | 2 | 2 | - | 2 | 2 | 29.0 |
| Clay | Not Hispanic | 4 | 8 | 4 | 2 | 6 | 15.0 |
| Fillmore | Not Hispanic | - | 1 | 1 | 4 | 5 | 10.2 |
| Franklin | Not Hispanic | - | 2 | - | 2 | 2 | 26.0 |
| Harlan | Not Hispanic | 2 | 4 | 2 | 2 | 4 | 12.5 |
| Kearney | Not Hispanic | 2 | 8 | 2 | 4 | 6 | 14.0 |
| Nuckolls | Not Hispanic | - | - | 2 | 4 | 6 | 14.3 |
| Dhalaa | Hispanic | - | - | 2 | - | 2 | 13.0 |
| Phelps | Not Hispanic | 4 | 10 | - | 12 | 12 | 11.8 |
| M/a hata u | Hispanic | - | 2 | - | 2 | 2 | 27.0 |
| Webster | Not Hispanic | - | - | - | 2 | 2 | 13.0 |
| District Total | ct Total 44 127 41 100 141 | | | | | | 14.3 |

Part (e) Juveniles Access to Counsel

Nebraska Revised Statute 24-1007 (e) juveniles with and without access to counsel in juvenile and adult court, both appointed and retained.

The Juveniles Access to Counsel table displays the percent of juveniles represented by an attorney in criminal cases from county court and district court and juvenile cases from county court and separate juvenile court. Data includes new cases filed and cases transferred from one county to another during calendar year 2021. Cases filed in 2021 may not have reached the sentencing/adjudication stage of proceedings. Cases for juveniles ages 13 and below must be filed and stay in juvenile court.

| | | | Juvenile | Access t District | | el | | | |
|----------------|----------|-------------------------------------|-------------------------|----------------------|-------------------|-------------------------------------|-------------------------|-------------------|-------------------|
| | | | Criminal C | ourt Cases | | | Juvenile C | ourt Cases | |
| Demographic | Cohort | Total Criminal Court Cases | # Without Counsel | # With Counsel | % With Counsel | Total Juvenile Court Cases | # Without Counsel | # With Counsel | % With Counsel |
| | 11-13 | 3 | 0 | 3 | 100% | 63 | 27 | 36 | 57% |
| Ago Croup | 14-15 | 6 | 6 | 0 | 0% | 120 | 58 | 62 | 52% |
| Age Group | 16 | 11 | 7 | 4 | 36% | 103 | 52 | 51 | 50% |
| | 17 | 7 | 6 | 1 | 14% | 87 | 52 | 35 | 40% |
| | Female | 6 | 6 | 0 | 0% | 98 | 57 | 41 | 42% |
| Sex | Male | 19 | 13 | 6 | 32% | 246 | 116 | 130 | 53% |
| | Unknown | 2 | 0 | 2 | 100% | 29 | 16 | 13 | 45% |
| | Black | 1 | 1 | 0 | 0% | 19 | 6 | 13 | 68% |
| Bass /Ethnisit | Hispanic | 5 | 5 | 0 | 0% | 34 | 22 | 12 | 35% |
| Race/Ethnicity | White | 14 | 10 | 4 | 29% | 222 | 114 | 108 | 49% |
| | Unknown | 7 | 3 | 4 | <i>57</i> % | 98 | 47 | 51 | 52% |
| District Total | | 27 | 19 | 8 | 30% | 373 | 189 | 184 | 49% |

| | Juvenile Access to Counsel by County and Age Group Criminal Court Cases Juvenile Court Cases | | | | | | | | | | | | |
|------------|-------------------------------------------------------------------------------------------------|-------------------------------------|-------------------------|-------------------|-------------------|-------------------------------------|-------------------------|-------------------|-------------------|--|--|--|--|
| | | | Criminal C | ourt Cases | | | Juvenile C | ourt Cases | | | | | |
| County | Age Group | Total Criminal Court Cases | # Without Counsel | # With Counsel | % With Counsel | Total Juvenile Court Cases | # Without Counsel | # With Counsel | % With Counsel | | | | |
| | 11-13 | - | - | - | - | 48 | 18 | 30 | 62% | | | | |
| Adams | 14-15 | 4 | 4 | 0 | 0% | 60 | 27 | 33 | 55% | | | | |
| Adams | 16 | 8 | 6 | 2 | 25% | 51 | 21 | 30 | 59% | | | | |
| | 17 | 2 | 2 | 0 | 0% | 55 | 30 | 25 | 45% | | | | |
| | 11-13 | - | - | - | - | 2 | 1 | 1 | 50% | | | | |
| Clave | 14-15 | - | - | - | - | 12 | 3 | 9 | 75% | | | | |
| Clay | 16 | - | - | - | - | 16 | 9 | 7 | 44% | | | | |
| | 17 | - | - | - | - | 3 | 1 | 2 | 67% | | | | |
| | 11-13 | - | - | - | - | 2 | 0 | 2 | 100% | | | | |
| =:11 | 14-15 | - | - | - | - | 3 | 3 | 0 | 0% | | | | |
| Fillmore | 16 | - | - | - | - | 3 | 3 | 0 | 0% | | | | |
| | 17 | 1 | 1 | 0 | 0% | 3 | 3 | 0 | 0% | | | | |
| Franklin | 14-15 | - | - | - | - | 3 | 0 | 3 | 100% | | | | |
| | 14-15 | - | - | - | - | 10 | 7 | 3 | 30% | | | | |
| Harlan | 16 | - | - | - | - | 8 | 4 | 4 | 50% | | | | |
| | 17 | - | - | - | - | 3 | 1 | 2 | 67% | | | | |
| | 11-13 | 1 | 0 | 1 | 100% | 5 | 4 | 1 | 20% | | | | |
| Kaawaaa | 14-15 | 1 | 1 | 0 | 0% | 10 | 5 | 5 | 50% | | | | |
| Kearney | 16 | 2 | 0 | 2 | 100% | 6 | 3 | 3 | 50% | | | | |
| | 17 | 4 | 3 | 1 | 25% | 10 | 5 | 5 | 50% | | | | |
| | 11-13 | 2 | 0 | 2 | 100% | 3 | 2 | 1 | 33% | | | | |
| Niveleelle | 14-15 | - | - | - | - | 6 | 1 | 5 | 83% | | | | |
| Nuckolls | 16 | - | - | - | - | 2 | 1 | 1 | 50% | | | | |
| | 17 | - | - | - | - | 2 | 1 | 1 | 50% | | | | |
| | 11-13 | - | - | - | - | 2 | 2 | 0 | 0% | | | | |
| Dhala | 14-15 | 1 | 1 | 0 | 0% | 15 | 11 | 4 | 27% | | | | |
| Phelps | 16 | 1 | 1 | 0 | 0% | 12 | 6 | 6 | 50% | | | | |
| | 17 | - | - | - | - | 7 | 7 | 0 | 0% | | | | |
| Webster | 11-13 | - | - | - | - | 1 | 0 | 1 | 100% | | | | |

| | | | | nile Acce County a | | | | | | | | |
|-------------|--------------|-------------------------------------|-------------------------------------------------------------------------------------------------------------------------------------------------------------------------------------------------------------------------------------------------------------------------------------------------------------------------------------------------------------------------------------------------------------------------------------------------------------------------------------------------------------------------------------------------------------------------------------------------------------------------------------------------------------------------------------------------------------------------------------------------------------------------------------------------------------------------------------------------------------------------------------------------------------------------------------------------------------------------------------------------------------------------------------------------------------------------------------------------------------------------------------------------------------------------------------------------------------------------------------------------------------------------------------------------------------------------------------------------------------------------------------------------------------------------------------------------------------------------------------------------------------------------------------------------------------------------------------------------------------------------------------------------------------------------------------------------------------------------------------------------------------------------------------------------------------------------------------------------------------------------------------------------------------------------------------------------------------------------------------------------------------------------------------------------------------------------------------------------------------------------------|-----------------------|-----|-----|------------|------------|-----|--|--|--|
| | | | Criminal C | ourt Cases | | | Juvenile C | ourt Cases | | | | |
| County | Age Group | Total Criminal Court Cases | riminal Without Counsel Counsel Court Counsel Counsel Coursel Counsel | | | | | | | | | |
| | 14-15 | - | - | - | - | 1 | 1 | 0 | 0% | | | |
| Webster | 16 | - | - | - | - | 5 | 5 | 0 | 0% | | | |
| | 17 4 4 0 0% | | | | | | | | | | | |
| District To | otal | 27 | 19 | 8 | 30% | 373 | 189 | 184 | 49% | | | |

| | | | | ile Acces / County | | | | | |
|-------------|---------|-------------------------------------|-------------------------|-----------------------|-------------------|-------------------------------------|-------------------------|-------------------|-------------------|
| | | | Criminal C | ourt Cases | | | Juvenile C | ourt Cases | |
| County | Sex | Total Criminal Court Cases | # Without Counsel | # With Counsel | % With Counsel | Total Juvenile Court Cases | # Without Counsel | # With Counsel | % With Counsel |
| | Female | 4 | 4 | 0 | 0% | 59 | 29 | 30 | 51% |
| Adams | Male | 10 | 8 | 2 | 20% | 135 | 55 | 80 | 59% |
| | Unknown | - | - | - | - | 20 | 12 | 8 | 40% |
| | Female | - | - | - | - | 8 | 5 | 3 | 38% |
| Clay | Male | - | - | - | - | 21 | 8 | 13 | 62% |
| | Unknown | - | - | - | - | 4 | 1 | 3 | 75% |
| T:llman va | Female | 1 | 1 | 0 | 0% | 1 | 1 | 0 | 0% |
| Fillmore | Male | - | - | - | - | 10 | 8 | 2 | 20% |
| Franklin | Male | - | - | - | - | 3 | 0 | 3 | 100% |
| Harlan | Female | - | - | - | - | 4 | 4 | 0 | 0% |
| ⊓artan | Male | 1 | 1 | - | - | 17 | 8 | 9 | 53% |
| | Female | 1 | 1 | 0 | 0% | 8 | 5 | 3 | 38% |
| Kearney | Male | 5 | 3 | 2 | 40% | 20 | 11 | 9 | 45% |
| | Unknown | 2 | 0 | 2 | 100% | 3 | 1 | 2 | 67% |
| Nuckolls | Female | 1 | - | - | - | 5 | 3 | 2 | 40% |
| Nuckous | Male | 2 | 0 | 2 | 100% | 8 | 2 | 6 | 75% |
| Phelps | Female | - | - | - | - | 7 | 4 | 3 | 43% |
| rifeths | Male | 2 | 2 | 0 | 0% | 29 | 22 | 7 | 24% |
| | Female | 1 | - | - | - | 6 | 6 | 0 | 0% |
| Webster | Male | - | - | - | - | 3 | 2 | 1 | 33% |
| | Unknown | - | - | - | - | 2 | 2 | 0 | 0% |
| District To | otal | 27 | 19 | 8 | 30% | 373 | 189 | 184 | 49% |

| | Juvenile Access to Counsel by County and Race/Ethnicity Criminal Court Cases Juvenile Court Cases | | | | | | | | | | | | |
|-------------|------------------------------------------------------------------------------------------------------|-------------------------------------|-------------------------|-------------------|-------------------|-------------------------------------|-------------------------|-------------------|-------------------|--|--|--|--|
| | | | Criminal C | ourt Cases | | | Juvenile C | ourt Cases | | | | | |
| County | Race/ Ethnicity | Total Criminal Court Cases | # Without Counsel | # With Counsel | % With Counsel | Total Juvenile Court Cases | # Without Counsel | # With Counsel | % With Counsel | | | | |
| | Black | 1 | 1 | 0 | 0% | 17 | 5 | 12 | 71% | | | | |
| Adams | Hispanic | 2 | 2 | 0 | 0% | 24 | 13 | 11 | 46% | | | | |
| Adams | White | 9 | 7 | 2 | 22% | 132 | 59 | 73 | 55% | | | | |
| | Unknown | 2 | 2 | 0 | 0% | 41 | 19 | 22 | 54% | | | | |
| | Hispanic | - | - | - | - | 4 | 3 | 1 | 25% | | | | |
| Clay | White | - | - | - | - | 16 | 8 | 8 | 50% | | | | |
| | Unknown | - | - | - | - | 13 | 3 | 10 | 77% | | | | |
| F:11 | White | 1 | 1 | 0 | 0% | 3 | 3 | 0 | 0% | | | | |
| Fillmore | Unknown | - | - | - | - | 8 | 6 | 2 | 25% | | | | |
| Farable. | White | - | - | - | - | 1 | 0 | 1 | 100% | | | | |
| Franklin | Unknown | - | - | - | - | 2 | 0 | 2 | 100% | | | | |
| Haulau | White | - | - | - | - | 20 | 12 | 8 | 40% | | | | |
| Harlan | Unknown | - | - | - | - | 1 | 0 | 1 | 100% | | | | |
| | Black | - | - | - | - | 1 | 1 | 0 | 0% | | | | |
| | Hispanic | 3 | 3 | 0 | 0% | 5 | 5 | 0 | 0% | | | | |
| Kearney | White | 3 | 1 | 2 | 67% | 14 | 3 | 11 | 79% | | | | |
| | Unknown | 2 | 0 | 2 | 100% | 11 | 8 | 3 | 27% | | | | |
| Nicologija | White | - | - | - | - | 3 | 2 | 1 | 33% | | | | |
| Nuckolls | Unknown | 2 | 0 | 2 | 100% | 10 | 3 | 7 | 70% | | | | |
| | Black | - | - | - | - | 1 | 0 | 1 | 100% | | | | |
| Phelps | White | 1 | 1 | 0 | 0% | 31 | 25 | 6 | 19% | | | | |
| | Unknown | 1 | 1 | 0 | 0% | 4 | 1 | 3 | 75% | | | | |
| | Hispanic | - | - | - | - | 1 | 1 | 0 | 0% | | | | |
| Webster | White | - | - | - | - | 2 | 2 | 0 | 0% | | | | |
| | Unknown | - | - | - | - | 8 | 7 | 1 | 12% | | | | |
| District To | otal | 27 | 19 | 8 | 30% | 373 | 189 | 184 | 49% | | | | |

Part (a) Juvenile Petitions and Adjudications

Nebraska Revised Statute 24-1007 (a) Juveniles prosecuted in juvenile court under subdivision (1), (2), (3)(b), or (4) of section 43-247, including the total number of filings and adjudications.

The Juvenile Petitions and Adjudications tables report the number of new juvenile cases and corresponding percent of adjudications by case type and demographic group for cases filed in 2021. The data consists of both county court and separate juvenile court cases. Only the most serious offense is counted for cases with multiple charges, pleas or findings. Cases are counted in the Admit column if at least one charge was admitted to in court. Supplemental petitions are not included in this data set. Cases filed in 2021 may not have reached the adjudication stage of proceedings. Juvenile cases where the age is unknown, if any, are included in the report.

| | | | Juven | ile Peti | tions a | nd Adju Distri | | n by C | ase Typ | е | | | |
|------------------|------------|---------|------------------|-----------------------|---------|-------------------|-----------------------|---------|------------------|-----------------------|---------|------------------|-----------------------|
| | | Tr | affic Offe | nse | St | atus Offe | nse | М | isdemea | nor | | Felony | |
| Demo- graphic | Cohort | Filings | Adjudi- cated | % Adjudi- cated | Filings | Adjudi- cated | % Adjudi- cated | Filings | Adjudi- cated | % Adjudi- cated | Filings | Adjudi- cated | % Adjudi- cated |
| | 14-15 | 0 | 0 | 0% | 10 | 8 | 80% | 84 | 63 | 75% | 14 | 13 | 93% |
| Age Group | 16 | 1 | 1 | 100% | 6 | 6 | 100% | 63 | 49 | 78% | 3 | 3 | 100% |
| J. J. J. P | 17 | 0 | 0 | 0% | 6 | 6 | 100% | 53 | 30 | 57% | 7 | 6 | 86% |
| | Female | 0 | 0 | 0% | 13 | 11 | 85% | 77 | 48 | 62% | 4 | 2 | 50% |
| Sex | Male | 1 | 1 | 100% | 9 | 9 | 100% | 120 | 93 | 78% | 20 | 20 | 100% |
| | Unknown | 0 | 0 | 0% | 0 | 0 | 0% | 3 | 1 | 33% | 0 | 0 | 0% |
| | Asian/P.I. | 0 | 0 | 0% | 0 | 0 | 0% | 2 | 2 | 100% | 0 | 0 | 0% |
| | Black | 0 | 0 | 0% | 1 | 1 | 100% | 10 | 10 | 100% | 1 | 1 | 100% |
| Race/ | Hispanic | 0 | 0 | 0% | 3 | 2 | 67% | 30 | 21 | 70% | 4 | 3 | 75% |
| Ethnicity | White | 0 | 0 | 0% | 17 | 16 | 94% | 147 | 101 | 69% | 18 | 17 | 94% |
| | Other | 0 | 0 | 0% | 0 | 0 | 0% | 1 | 1 | 100% | 0 | 0 | 0% |
| | Unknown | 1 | 1 | 100% | 1 | 1 | 100% | 10 | 7 | 70% | 1 | 1 | 100% |
| District Tot | tal | 1 | 1 | 100% | 22 | 20 | 91% | 200 | 142 | 71% | 24 | 22 | 92% |

| | Juvenile Cases and Adjudication by Case Type, County and Age Group | | | | | | | | | | | | |
|----------------|---------------------------------------------------------------------|---------|------------------|-----------------------|---------|------------------|-----------------------|---------|------------------|-----------------------|---------|------------------|-----------------------|
| | | Tr | raffic Offe | nse | St | tatus Offe | nse | N | 1isdemear | nor | | Felony | |
| County | Age Group | Filings | Adjudi- cated | % Adjudi- cated |
| | 14-15 | 0 | 0 | 0% | 3 | 2 | 67% | 18 | 15 | 83% | 3 | 3 | 100% |
| Dawson | 16 | 0 | 0 | 0% | 1 | 1 | 100% | 21 | 16 | 76% | 1 | 1 | 100% |
| | 17 | 0 | 0 | 0% | 3 | 3 | 100% | 9 | 5 | 56% | 3 | 2 | 67% |
| Frontier | 14-15 | 0 | 0 | 0% | 1 | 1 | 100% | 1 | 1 | 100% | 1 | 1 | 100% |
| Furnas | 14-15 | 0 | 0 | 0% | 0 | 0 | 0% | 3 | 3 | 100% | 0 | 0 | 0% |
| Coener | 14-15 | 0 | 0 | 0% | 0 | 0 | 0% | 3 | 2 | 67% | 0 | 0 | 0% |
| Gosper | 17 | 0 | 0 | 0% | 0 | 0 | 0% | 1 | 1 | 100% | 0 | 0 | 0% |
| Hayes | 16 | 0 | 0 | 0% | 0 | 0 | 0% | 1 | 0 | 0% | 0 | 0 | 0% |
| | 14-15 | 0 | 0 | 0% | 0 | 0 | 0% | 6 | 2 | 33% | 0 | 0 | 0% |
| Hitchcock | 16 | 0 | 0 | 0% | 0 | 0 | 0% | 2 | 1 | 50% | 0 | 0 | 0% |
| | 17 | 0 | 0 | 0% | 0 | 0 | 0% | 7 | 2 | 29% | 0 | 0 | 0% |
| | 14-15 | 0 | 0 | 0% | 1 | 1 | 100% | 6 | 3 | 50% | 1 | 1 | 100% |
| Keith | 16 | 0 | 0 | 0% | 1 | 1 | 100% | 6 | 5 | 83% | 2 | 2 | 100% |
| | 17 | 0 | 0 | 0% | 0 | 0 | 0% | 4 | 2 | 50% | 3 | 3 | 100% |
| | 14-15 | 0 | 0 | 0% | 3 | 2 | 67% | 31 | 24 | 77% | 9 | 8 | 89% |
| Lincoln | 16 | 0 | 0 | 0% | 3 | 3 | 100% | 18 | 16 | 89% | 0 | 0 | 0% |
| | 17 | 0 | 0 | 0% | 0 | 0 | 0% | 14 | 8 | 57% | 1 | 1 | 100% |
| Logan | 16 | 1 | 1 | 100% | 0 | 0 | 0% | 0 | 0 | 0% | 0 | 0 | 0% |
| Mcpherson | 17 | 0 | 0 | 0% | 0 | 0 | 0% | 1 | 0 | 0% | 0 | 0 | 0% |
| Perkins | 14-15 | 0 | 0 | 0% | 0 | 0 | 0% | 1 | 0 | 0% | 0 | 0 | 0% |
| Perkins | 17 | 0 | 0 | 0% | 0 | 0 | 0% | 3 | 3 | 100% | 0 | 0 | 0% |
| | 14-15 | 0 | 0 | 0% | 2 | 2 | 100% | 15 | 13 | 87% | 0 | 0 | 0% |
| Red Willow | 16 | 0 | 0 | 0% | 1 | 1 | 100% | 15 | 11 | 73% | 0 | 0 | 0% |
| | 17 | 0 | 0 | 0% | 3 | 3 | 100% | 14 | 9 | 64% | 0 | 0 | 0% |
| District Total | | 1 | 1 | 100% | 22 | 20 | 91% | 200 | 142 | 71% | 24 | 22 | 92% |

| | | | Juve | nile Cas | | Adjudi unty an | | by Case | e Type, | | | | |
|----------------|---------|---------|------------------|-----------------------|---------|-------------------|-----------------------|---------|------------------|-----------------------|---------|------------------|-----------------------|
| | | Tı | affic Offe | nse | Si | tatus Offe | nse | N | ∕lisdemear | nor | | Felony | |
| County | Sex | Filings | Adjudi- cated | % Adjudi- cated | Filings | Adjudi- cated | % Adjudi- cated | Filings | Adjudi- cated | % Adjudi- cated | Filings | Adjudi- cated | % Adjudi- cated |
| D | Female | 0 | 0 | 0% | 5 | 4 | 80% | 20 | 19 | 95% | 2 | 1 | 50% |
| Dawson | Male | 0 | 0 | 0% | 2 | 2 | 100% | 28 | 17 | 61% | 5 | 5 | 100% |
| Fuenties | Female | 0 | 0 | 0% | 1 | 1 | 100% | 1 | 1 | 100% | 0 | 0 | 0% |
| Frontier | Male | 0 | 0 | 0% | 0 | 0 | 0% | 0 | 0 | 0% | 1 | 1 | 100% |
| Furnas | Male | 0 | 0 | 0% | 0 | 0 | 0% | 3 | 3 | 100% | 0 | 0 | 0% |
| Gosper | Male | 0 | 0 | 0% | 0 | 0 | 0% | 4 | 3 | 75% | 0 | 0 | 0% |
| Hayes | Male | 0 | 0 | 0% | 0 | 0 | 0% | 1 | 0 | 0% | 0 | 0 | 0% |
| l litabaaal | Female | 0 | 0 | 0% | 0 | 0 | 0% | 12 | 2 | 17% | 0 | 0 | 0% |
| Hitchcock | Male | 0 | 0 | 0% | 0 | 0 | 0% | 3 | 3 | 100% | 0 | 0 | 0% |
| | Female | 0 | 0 | 0% | 1 | 1 | 100% | 6 | 2 | 33% | 0 | 0 | 0% |
| Keith | Male | 0 | 0 | 0% | 1 | 1 | 100% | 9 | 8 | 89% | 6 | 6 | 100% |
| | Unknown | 0 | 0 | 0% | 0 | 0 | 0% | 1 | 0 | 0% | 0 | 0 | 0% |
| Lincoln | Female | 0 | 0 | 0% | 2 | 1 | 50% | 20 | 14 | 70% | 2 | 1 | 50% |
| Lincoln | Male | 0 | 0 | 0% | 4 | 4 | 100% | 43 | 34 | 79% | 8 | 8 | 100% |
| Logan | Male | 1 | 1 | 100% | 0 | 0 | 0% | 0 | 0 | 0% | 0 | 0 | 0% |
| Mcpherson | Female | 0 | 0 | 0% | 0 | 0 | 0% | 1 | 0 | 0% | 0 | 0 | 0% |
| Perkins | Male | 0 | 0 | 0% | 0 | 0 | 0% | 4 | 3 | 75% | 0 | 0 | 0% |
| | Female | 0 | 0 | 0% | 4 | 4 | 100% | 17 | 10 | 59% | 0 | 0 | 0% |
| Red Willow | Male | 0 | 0 | 0% | 2 | 2 | 100% | 25 | 22 | 88% | 0 | 0 | 0% |
| | Unknown | 0 | 0 | 0% | 0 | 0 | 0% | 2 | 1 | 50% | 0 | 0 | 0% |
| District Total | | 1 | 1 | 100% | 22 | 20 | 91% | 200 | 142 | 71% | 24 | 22 | 92% |

| | | | Juve | | | | cation l e/Ethni | | e Type, | | | | |
|---------------|------------|---------|------------------|-----------------------|---------|------------------|-----------------------|---------|------------------|-----------------------|---------|------------------|----------------------|
| | | Tı | raffic Offe | | | tatus Offe | | | 1isdemear | nor | | Felony | |
| County | Race | Filings | Adjudi- cated | % Adjudi- cated | Filings | Adjudi- cated | % Adjudi- cated | Filings | Adjudi- cated | % Adjudi- cated | Filings | Adjudi- cated | % Adjudi cated |
| | Asian/P.I. | 0 | 0 | 0% | 0 | 0 | 0% | 1 | 1 | 100% | 0 | 0 | 0% |
| | Black | 0 | 0 | 0% | 1 | 1 | 100% | 5 | 5 | 100% | 0 | 0 | 0% |
| _ | Hispanic | 0 | 0 | 0% | 2 | 2 | 100% | 20 | 13 | 65% | 2 | 1 | 50% |
| Dawson | White | 0 | 0 | 0% | 4 | 3 | 75% | 20 | 15 | 75% | 5 | 5 | 100% |
| | Other | 0 | 0 | 0% | 0 | 0 | 0% | 1 | 1 | 100% | 0 | 0 | 0% |
| | Unknown | 0 | 0 | 0% | 0 | 0 | 0% | 1 | 1 | 100% | 0 | 0 | 0% |
| _ | Hispanic | 0 | 0 | 0% | 0 | 0 | 0% | 0 | 0 | 0% | 1 | 1 | 100% |
| Frontier | White | 0 | 0 | 0% | 1 | 1 | 100% | 1 | 1 | 100% | 0 | 0 | 0% |
| _ | White | 0 | 0 | 0% | 0 | 0 | 0% | 1 | 1 | 100% | 0 | 0 | 0% |
| Furnas | Unknown | 0 | 0 | 0% | 0 | 0 | 0% | 2 | 2 | 100% | 0 | 0 | 0% |
| Gosper | White | 0 | 0 | 0% | 0 | 0 | 0% | 4 | 3 | 75% | 0 | 0 | 0% |
| Hayes | White | 0 | 0 | 0% | 0 | 0 | 0% | 1 | 0 | 0% | 0 | 0 | 0% |
| Hitchcock | White | 0 | 0 | 0% | 0 | 0 | 0% | 15 | 5 | 33% | 0 | 0 | 0% |
| | Hispanic | 0 | 0 | 0% | 0 | 0 | 0% | 1 | 0 | 0% | 1 | 1 | 1009 |
| Keith | White | 0 | 0 | 0% | 1 | 1 | 100% | 11 | 7 | 64% | 4 | 4 | 1009 |
| | Unknown | 0 | 0 | 0% | 1 | 1 | 100% | 4 | 3 | 75% | 1 | 1 | 1009 |
| | Asian/P.I. | 0 | 0 | 0% | 0 | 0 | 0% | 1 | 1 | 100% | 0 | 0 | 0% |
| | Black | 0 | 0 | 0% | 0 | 0 | 0% | 3 | 3 | 100% | 1 | 1 | 1009 |
| Lincoln | Hispanic | 0 | 0 | 0% | 1 | 0 | 0% | 9 | 8 | 89% | 0 | 0 | 0% |
| | White | 0 | 0 | 0% | 5 | 5 | 100% | 49 | 35 | 71% | 9 | 8 | 89% |
| | Unknown | 0 | 0 | 0% | 0 | 0 | 0% | 1 | 1 | 100% | 0 | 0 | 0% |
| Logan | Unknown | 1 | 1 | 100% | 0 | 0 | 0% | 0 | 0 | 0% | 0 | 0 | 0% |
| Mcpherson | Unknown | 0 | 0 | 0% | 0 | 0 | 0% | 1 | 0 | 0% | 0 | 0 | 0% |
| | Black | 0 | 0 | 0% | 0 | 0 | 0% | 1 | 1 | 100% | 0 | 0 | 0% |
| Perkins | White | 0 | 0 | 0% | 0 | 0 | 0% | 3 | 2 | 67% | 0 | 0 | 0% |
| | Black | 0 | 0 | 0% | 0 | 0 | 0% | 1 | 1 | 100% | 0 | 0 | 0% |
| Red Willow | White | 0 | 0 | 0% | 6 | 6 | 100% | 42 | 32 | 76% | 0 | 0 | 0% |
| | Unknown | 0 | 0 | 0% | 0 | 0 | 0% | 1 | 0 | 0% | 0 | 0 | 0% |
| District Tota | l | 1 | 1 | 100% | 22 | 20 | 91% | 200 | 142 | 71% | 24 | 22 | 92% |

Part (b) Juveniles Prosecuted in Adult Criminal Court - Case Type

Nebraska Revised Statute 24-1007 (b) Juveniles prosecuted in adult criminal court for felonies, misdemeanors, and traffic offenses. The information shall include juveniles sentenced to terms in adult jails and prisons and juveniles placed on adult probation.

Juveniles Prosecuted in Adult Criminal Court tables consist of criminal and traffic cases in county court and criminal cases in district court that reached the point of sentencing in 2021. Cases with multiple charges are counted once per case and reported as the most severe offense. Cases for juveniles ages 13 and below must be filed and stay in juvenile court; however, judges have the authority to allow these cases in criminal court. Therefore, only juveniles ages 14 through 17 at the time of the offense appear in adult criminal court data.

| | Juven | iles Pro | by | ed in Ac Case Ty District | | ninal C | ourt | | |
|----------------|----------|----------------|---------------|---------------------------------|-----------------------------------------------|----------------|-----------------------------------------------|----------------|-----------------------------------------------|
| | | All C | Cases | Tra | affic | Misde | meanor | Felony | |
| Demographic | Cohort | Total Cases | % of Total | Total Cases | % of Total for Case Type Group | Total Cases | % of Total for Case Type Group | Total Cases | % of Total for Case Type Group |
| Age Group | 14-15 | 9 | 35% | 8 | 40% | 1 | 50% | 0 | - |
| | 16 | 11 | 42% | 9 | 45% | 0 | - | 2 | 50% |
| | 17 | 6 | 23% | 3 | 15% | 1 | 50% | 2 | 50% |
| Race/Ethnicity | Black | 1 | 5% | 1 | 6% | 0 | - | 0 | - |
| | Hispanic | 7 | 32% | 5 | 29% | 1 | 50% | 1 | 33% |
| | White | 14 | 64% | 11 | 65% | 1 | 50% | 2 | 67% |
| | Unknown | 4 | - | 3 | - | 0 | - | 1 | - |
| Sex | Female | 10 | 38% | 10 | 50% | 0 | - | 0 | - |
| | Male | 16 | 62% | 10 | 50% | 2 | 100% | 4 | 100% |
| District Total | | 26 | 100% | 20 | 77% | 2 | 8% | 4 | 15% |

| Juvenile | | Ca | se Type | lt Criminal Co e, e Group | ourt by | | | | | | | |
|---------------|--------------------------|--------------|---------|---------------------------------|---------|--|--|--|--|--|--|--|
| County | Age | All Cases | Traffic | Misdemeanor | Felony | | | | | | | |
| Group # # # # | | | | | | | | | | | | |
| | 14-15 | 8 | 7 | 1 | 0 | | | | | | | |
| Dawson | 16 | 9 | 9 | 0 | 0 | | | | | | | |
| | 17 | 5 | 3 | 0 | 2 | | | | | | | |
| Gosper | 14-15 | 1 | 1 | 0 | 0 | | | | | | | |
| Lincoln | 16 | 2 | 0 | 0 | 2 | | | | | | | |
| 17 1 0 1 0 | | | | | | | | | | | | |
| District T | District Total 26 20 2 4 | | | | | | | | | | | |

| Juvenil | Juveniles Prosecuted in Adult Criminal Court by Case Type, County and Sex | | | | | | | | | | | |
|----------------------|---------------------------------------------------------------------------------|--------------|---------|-------------|--------|--|--|--|--|--|--|--|
| County | Sex | All Cases | Traffic | Misdemeanor | Felony | | | | | | | |
| | | # | # | # | # | | | | | | | |
| Davisan | Female | 10 | 10 | 0 | 0 | | | | | | | |
| Dawson | Male | 12 | 9 | 1 | 2 | | | | | | | |
| Gosper | Male | 1 | 1 | 0 | 0 | | | | | | | |
| Lincoln Male 3 0 1 2 | | | | | | | | | | | | |
| District T | otal | 26 | 20 | 2 | 4 | | | | | | | |

| Juveniles Prosecuted in Adult Criminal Court by Case Type, County and Race/Ethnicity | | | | | | | | | | | |
|--------------------------------------------------------------------------------------|-----------------------|--------------|---------|-------------|--------|--|--|--|--|--|--|
| County | Race | All Cases | Traffic | Misdemeanor | Felony | | | | | | |
| | | # | # | # | # | | | | | | |
| | Black | 1 | 1 | 0 | 0 | | | | | | |
| Dawaan | Hispanic | 7 | 5 | 1 | 1 | | | | | | |
| Dawson | White | 10 | 10 | 0 | 0 | | | | | | |
| | Unknown | 4 | 3 | 0 | 1 | | | | | | |
| Gosper | White | 1 | 1 | 0 | 0 | | | | | | |
| Lincoln | Lincoln White 3 0 1 2 | | | | | | | | | | |
| District T | otal | 26 | 20 | 2 | 4 | | | | | | |

Part (b) Juveniles Prosecuted in Adult Criminal Court - Sentence

Nebraska Revised Statute 24-1007 (b) Juveniles prosecuted in adult criminal court for felonies, misdemeanors, and traffic offenses. The information shall include juveniles sentenced to terms in adult jails and prisons and juveniles placed on adult probation.

Juveniles Prosecuted in Adult Criminal Court tables include criminal and traffic cases in county court and criminal cases in district court that reached the point of sentencing in 2021. All sentencing types are included where multiple sentencing types occur within a case (ex. probation/jail). Youth who are sentenced to probation in Adult Court are supervised by Adult Probation. Average age at judgment is the mean calculated for each cohort at the time of their judgment date.

| | Juveniles Prosecuted in Adult Criminal Court by Sentencing District | | | | | | | | | | | |
|------------------|---------------------------------------------------------------------|--------------------|---------------|--------------------------------|--------------------|----------------|--------------------------------|--------------------|----------------|--------------------------------|--------------------|----------------|
| | | Total C | ases | Probation | | | Jail | | | | Prison | |
| Demographic | Cohort | Number of Cases | % of Total | Average Age at Judgement | Number of Cases | % of Cohort | Average Age at Judgement | Number of Cases | % of Cohort | Average Age at Judgement | Number of Cases | % of Cohort |
| | 14 - 15 | 9 | 35% | 15 | 9 | 100% | 15 | 0 | 0% | 15 | 0 | 0% |
| Age Group | 16 | 11 | 42% | 17 | 9 | 82% | 17 | 0 | 0% | 17 | 2 | 18% |
| | 17 | 6 | 23% | 18 | 4 | 67% | 18 | 1 | 17% | 18 | 1 | 17% |
| Carr | Female | 10 | 38% | 16 | 10 | 100% | 16 | 0 | 0% | 16 | 0 | 0% |
| Sex | Male | 16 | 62% | 17 | 12 | 100% | 17 | 1 | 0% | 17 | 3 | 0% |
| | Black | 1 | 5% | 15 | 1 | 100% | 15 | 0 | 0% | 15 | 0 | 0% |
| D /Fth - : - : t | Hispanic | 7 | 32% | 16 | 7 | 100% | 16 | 0 | 0% | 16 | 0 | 0% |
| Race/Ethnicity | Unknown | 4 | 0% | 17 | 3 | 100% | 17 | 0 | 0% | 17 | 1 | 0% |
| | White | 14 | 64% | 16 | 11 | 100% | 16 | 1 | 0% | 16 | 2 | 0% |
| District Total | | 26 | 100% | 16 | 22 | 100% | 16 | 1 | 0% | 16 | 3 | 0% |

Juveniles Prosecuted in Adult Criminal Court by Sentence, County and Age Group Total Probation Jail Prison Cases Age County Average Average Average Group Number Number Number Number Age at Age at Age at of Cases of Cases of Cases of Cases Judgement Judgement Judgement 14-15 Dawson Gosper 14-15 Lincoln District Total

| | Juveniles Prosecuted in Adult Criminal Court by Sentence, County and Sex | | | | | | | | | | | |
|------------|-----------------------------------------------------------------------------|--------------------|--------------------------------|--------------------|--------------------------------|--------------------|--------------------------------|--------------------|--|--|--|--|
| | | Total Cases | Proba | tion | Jai | l | Prison | | | | | |
| County Sex | | Number of Cases | Average Age at Judgement | Number of Cases | Average Age at Judgement | Number of Cases | Average Age at Judgement | Number of Cases | | | | |
| Dawson | Female | 10 | 16 | 10 | 16 | 0 | 16 | 0 | | | | |
| Dawson | Male | 12 | 16 | 11 | 16 | 0 | 16 | 1 | | | | |
| Gosper | Male | 1 | 15 | 1 | 15 | 0 | 15 | 0 | | | | |
| Lincoln | Male | 3 | 18 | 0 | 18 | 1 | 18 | 2 | | | | |
| District T | otal | 26 | 16 | 22 | 16 | 1 | 16 | 3 | | | | |

Juveniles Prosecuted in Adult Criminal Court by Sentence, County and Race/Ethnicity Total Probation Jail Prison Cases County Race Average Average Average Number Number Number Number Age at Age at Age at of Cases of Cases of Cases of Cases Judgement Judgement Judgement Black 15 15 0 15 0 1 7 Hispanic 7 16 16 0 16 0 Dawson White 10 16 10 0 16 0 16 Unknown 4 3 0 1 17 17 17 White 0 Gosper 1 15 1 15 0 15 White 0 3 18 1 18 2 Lincoln 18 26 16 22 16 District Total 16 1 3

Part (c) Motions to Transfer Cases and Cases Transferred

Nebraska Revised Statute 24-1007 (c) The number of motions to transfer and the number of cases transferred to adult court from juvenile court and from adult criminal court to juvenile court.

The data represents motions to transfer filed in 2021 and transfers between court types which occurred in 2021. Therefore, the exact same subset of cases may not be represented in both columns. There can be multiple motions to transfer within a single case which, if filed in the same calendar year, would all be included in the counts below. Some cases may have a motion to transfer, but no transfer actually occurs.

| | Motions to Transfer Courts and Transfers District | | | | | | | | | | | |
|-----------------|---------------------------------------------------|---------------------------------------------|---------------|------------------------------|---------------|---------------------------------------------|---------------|---------------------------|---------------|--|--|--|
| | | Juveni | le Court | t to Adult C | ourt | Adu | lt Court | to Juvenile Cour | t | | | |
| Demographic | Cohort | Motion to Transfer Juv to Adult | % of Total | Transfers Juv to Adult | % of Total | Motion to Transfer Adult to Juv | % of Total | Transfers Adult to Juv | % of Total | | | |
| | 11-13 | 0 | - | 0 | - | 1 | 12% | 0 | - | | | |
| A == C == := | 14-15 | 0 | - | 0 | - | 2 | 25% | 1 | 50% | | | |
| Age Group | 16 | 0 | - | 0 | - | 2 | 25% | 0 | - | | | |
| | 17 | 0 | - | 0 | - | 3 | 38% | 1 | 50% | | | |
| | Black | 0 | - | 0 | - | 0 | - | 1 | 50% | | | |
| Daga /Ethaiait. | Hispanic | 0 | - | 0 | - | 2 | 33% | 0 | - | | | |
| Race/Ethnicity | White | 0 | - | 0 | - | 4 | 67% | 1 | 50% | | | |
| | Unknown | 0 | - | 0 | - | 2 | - | 0 | - | | | |
| | Female | 0 | - | 0 | - | 1 | 17% | 1 | 100% | | | |
| Sex | Male | 0 | - | 0 | - | 5 | 83% | 0 | - | | | |
| | Unknown | 0 | - | 0 | - | 2 | - | 1 | - | | | |
| District Total | | 0 | - | 0 | - | 8 | - | 2 | - | | | |

| ı | Motions to Transfer Courts and Transfers, County and Age Group | | | | | | | | | | | |
|------------|-------------------------------------------------------------------|--------------------------|------------------------|--------------------------|---------------------------|--|--|--|--|--|--|--|
| | | - | e Court to It Court | | ourt to Juvenile Court | | | | | | | |
| County | Age Group | Motion to Transfer | Cases Transfered | Motion to Transfer | Cases Transfered | | | | | | | |
| Dawaan | 14-15 | 0 | 0 | 1 | 1 | | | | | | | |
| Dawson | 17 | 0 | 0 | 1 | 0 | | | | | | | |
| Furnas | 17 | 0 | 0 | 1 | 0 | | | | | | | |
| | 14-15 | 0 | 0 | 1 | 0 | | | | | | | |
| Keith | 16 | 0 | 0 | 2 | 0 | | | | | | | |
| | 17 | 0 | 0 | 1 | 1 | | | | | | | |
| Logan | 11-13 | 0 | 0 | 1 | 0 | | | | | | | |
| District T | otal | 0 | 0 | 8 | 2 | | | | | | | |

| | Motions to Transfer Courts and Transfers, County and Sex | | | | | | | | | | | |
|------------|-------------------------------------------------------------|--------------------------|------------------------|----------------------------------|---------------------|--|--|--|--|--|--|--|
| | | _ | e Court to It Court | Adult Court to Juvenile Court | | | | | | | | |
| County | Sex | Motion to Transfer | Cases Transfered | Motion to Transfer | Cases Transfered | | | | | | | |
| Dawaan | Male | 0 | 0 | 2 | 0 | | | | | | | |
| Dawson | Unknown | 0 | 0 | 0 | 1 | | | | | | | |
| Furnas | Male | 0 | 0 | 1 | 0 | | | | | | | |
| | Female | 0 | 0 | 1 | 1 | | | | | | | |
| Keith | Male | 0 | 0 | 1 | 0 | | | | | | | |
| | Unknown | 0 | 0 | 2 | 0 | | | | | | | |
| Logan | Male | 0 | 0 | 1 | 0 | | | | | | | |
| District T | otal | 0 | 0 | 8 | 2 | | | | | | | |

| | Motions to Transfer Courts and Transfers, County and Race/Ethnicity | | | | | | | | | | | |
|------------|------------------------------------------------------------------------|---|----------------------------|----------|---------------------------|--|--|--|--|--|--|--|
| | | - | e Court to It Court | Adult Co | ourt to Juvenile Court | | | | | | | |
| County | County Race/ Ethnicity | | Motion to Cases Transfered | | Cases Transfered | | | | | | | |
| | Black | 0 | 0 | 0 | 1 | | | | | | | |
| Dawson | Hispanic | 0 | 0 | 1 | 0 | | | | | | | |
| | White | 0 | 0 | 1 | 0 | | | | | | | |
| Furnas | White | 0 | 0 | 1 | 0 | | | | | | | |
| | Hispanic | 0 | 0 | 1 | 0 | | | | | | | |
| Keith | White | 0 | 0 | 1 | 1 | | | | | | | |
| | Unknown | 0 | 0 | 2 | 0 | | | | | | | |
| Logan | White | 0 | 0 | 1 | 0 | | | | | | | |
| District T | otal | 0 | 0 | 8 | 2 | | | | | | | |

Part (d) Juvenile Probation Activity

Nebraska Revised Statute 24-1007 (d) Juveniles placed on juvenile probation, the number of juveniles on probation in out-of-home care, the number of juveniles completing probation, the number of motions to revoke probation and probation revocations, and the average length of time on probation.

The Juvenile Probation Activity - Youth data is provided from the Administrative Office of Probation's case management system, Nebraska Probation Application for Community Safety (NPACS). The table reports the number and percent of youth with various activity during the year. Youth are counted once in each category, regardless of the number of out-of-home placements, motions to revoke, or cases they may have in the year. Age groups are calculated specific to the activity as footnoted.

| | Juvenile | Proba Distr | | ctivity | | | | |
|----------------|------------------|----------------|------------------------|---------------|------------------------------|---------------|-------------------------|--|
| Demographic | Cohort | | Placed on Probation | | Out-of- home Placement | | Satisfactory Release | |
| | | # of Youth | % of Total | # of Youth | % of Total | # of Youth | % of Total | |
| | 11-13 | 82 | 19% | 20 | 13% | 70 | 14% | |
| | 14-15 | 152 | 35% | 56 | 35% | 168 | 33% | |
| Age Group | 16 | 100 | 23% | 40 | 25% | 120 | 24% | |
| | 17 | 90 | 21% | 36 | 23% | 132 | 26% | |
| | 18 | ω | 2% | 6 | 4% | 18 | 4% | |
| Sex | Female | 166 | 38% | 64 | 41% | 144 | 28% | |
| Sex | Male | 266 | 62% | 94 | 59% | 364 | 72% | |
| | Black | 22 | 5% | 8 | 5% | 18 | 4% | |
| | Indian | 14 | 3% | 6 | 4% | 2 | 0% | |
| Race | Other | 50 | 12% | 24 | 15% | 114 | 22% | |
| | Pacific Islander | 4 | 1% | 0 | 0% | 4 | 1% | |
| | White | 342 | 79% | 120 | 76% | 370 | 73% | |
| Ethnicity | Hispanic | 112 | 26% | 38 | 24% | 164 | 32% | |
| Ethnicity | Not Hispanic | 320 | 74% | 120 | 76% | 344 | 68% | |
| District Total | | 432 | 100% | 158 | 100% | 508 | 100% | |

^{1.} Age at which the probation term began. 2. Age at the first admission to out-of-home placement. 3. Age as of the file date for motion to revoke. 4. Age as of the disposition date for motion to revoke. 5. Age as of the disposition date for discharge from probation.

| | Ju | enile F | Probat Distri | ion Act ct | ivity | | |
|-----------|-------|----------------|------------------|-----------------------|---------------|-----------------|---------------|
| County | Age | Place Proba | | Out- hor Placer | me | Satisfa Rele | - |
| | Group | # of Youth | % of Total | # of Youth | % of Total | # of Youth | % of Total |
| | 14-15 | 4 | 1% | 0 | 0% | 10 | 2% |
| Chase | 16 | 0 | 0% | 0 | 0% | 2 | 0% |
| | 17 | 0 | 0% | 0 | 0% | 2 | 0% |
| | 11-13 | 6 | 1% | 2 | 1% | 16 | 3% |
| | 14-15 | 40 | 9% | 8 | 5% | 78 | 15% |
| Dawson | 16 | 22 | 5% | 2 | 1% | 26 | 5% |
| | 17 | 28 | 6% | 8 | 5% | 44 | 9% |
| | 18 | 2 | 0% | 0 | 0% | 10 | 2% |
| D | 11-13 | 2 | 0% | 0 | 0% | 0 | 0% |
| Dundy | 17 | 0 | 0% | 0 | 0% | 2 | 0% |
| | 11-13 | 4 | 1% | 0 | 0% | 8 | 2% |
| Frontier | 14-15 | 2 | 0% | 4 | 3% | 0 | 0% |
| | 16 | 0 | 0% | 0 | 0% | 2 | 0% |
| | 14-15 | 6 | 1% | 0 | 0% | 4 | 1% |
| Furnas | 16 | 0 | 0% | 0 | 0% | 8 | 2% |
| | 17 | 0 | 0% | 2 | 1% | 2 | 0% |
| | 14-15 | 2 | 0% | 0 | 0% | 0 | 0% |
| Gosper | 17 | 2 | 0% | 0 | 0% | 0 | 0% |
| Hayes | 16 | 0 | 0% | 0 | 0% | 2 | 0% |
| | 14-15 | 2 | 0% | 2 | 1% | 6 | 1% |
| Hitabaaal | 16 | 0 | 0% | 0 | 0% | 2 | 0% |
| Hitchcock | 17 | 0 | 0% | 0 | 0% | 2 | 0% |
| | 18 | 2 | 0% | 0 | 0% | 2 | 0% |
| | 11-13 | 4 | 1% | 0 | 0% | 2 | 0% |
| | 14-15 | 12 | 3% | 6 | 4% | 12 | 2% |
| Keith | 16 | 14 | 3% | 2 | 1% | 22 | 4% |
| | 17 | 6 | 1% | 6 | 4% | 16 | 3% |
| | 18 | 0 | 0% | 2 | 1% | 2 | 0% |
| Lincoln | 11-13 | 36 | 8% | 10 | 6% | 26 | 5% |

| Juvenile Probation Activity District | | | | | | | | | | | |
|-----------------------------------------|-------|----------------|---------------|-----------------------|---------------|-------------------------|---------------|--|--|--|--|
| County | Age | Place Proba | | Out- hor Placer | me | Satisfactory Release | | | | | |
| | Group | # of Youth | % of Total | # of Youth | % of Total | # of Youth | % of Total | | | | |
| | 14-15 | 64 | 15% | 26 | 16% | 44 | 9% | | | | |
| Lincoln | 16 | 40 | 9% | 30 | 19% | 30 | 6% | | | | |
| Lincoln | 17 | 28 | 6% | 12 | 8% | 20 | 4% | | | | |
| | 18 | 2 | 0% | 0 | 0% | 0 | 0% | | | | |
| Logan | 16 | 2 | 0% | 0 | 0% | 0 | 0% | | | | |
| | 11-13 | 0 | 0% | 4 | 3% | 2 | 0% | | | | |
| Perkins | 14-15 | 0 | 0% | 0 | 0% | 2 | 0% | | | | |
| Perkins | 16 | 0 | 0% | 0 | 0% | 6 | 1% | | | | |
| | 17 | 6 | 1% | 0 | 0% | 8 | 2% | | | | |
| | 11-13 | 30 | 7% | 4 | 3% | 16 | 3% | | | | |
| | 14-15 | 20 | 5% | 10 | 6% | 12 | 2% | | | | |
| Red Willow | 16 | 22 | 5% | 6 | 4% | 20 | 4% | | | | |
| | 17 | 20 | 5% | 8 | 5% | 36 | 7% | | | | |
| | 18 | 2 | 0% | 4 | 3% | 4 | 1% | | | | |
| District Tot | al | 432 | 100% | 158 | 100% | 508 | 100% | | | | |

| | Juv | enile Pı I | robatio Distric | | vity | | |
|---------------|--------|------------------------|--------------------|----------------------|---------------|-------------------------|---------------|
| County | Sex | Placed on Probation | | Out- hor Place | me | Satisfactory Release | |
| | | # of Youth | % of Total | # of Youth | % of Total | # of Youth | % of Total |
| Chana | Female | 2 | 0% | 0 | 0% | 4 | 1% |
| Chase | Male | 2 | 0% | 0 | 0% | 10 | 2% |
| Davisan | Female | 42 | 10% | 14 | 9% | 50 | 10% |
| Dawson | Male | 56 | 13% | 6 | 4% | 124 | 24% |
| Dundy | Male | 2 | 0% | 0 | 0% | 2 | 0% |
| Frontier | Female | 4 | 1% | 2 | 1% | 6 | 1% |
| Frontier | Male | 2 | 0% | 2 | 1% | 4 | 1% |
| F | Female | 2 | 0% | 2 | 1% | 6 | 1% |
| Furnas | Male | 4 | 1% | 0 | 0% | 8 | 2% |
| C | Female | 2 | 0% | 0 | 0% | 0 | 0% |
| Gosper | Male | 2 | 0% | 0 | 0% | 0 | 0% |
| Hayes | Male | 0 | 0% | 0 | 0% | 2 | 0% |
| l litabas alc | Female | 2 | 0% | 2 | 1% | 4 | 1% |
| Hitchcock | Male | 2 | 0% | 0 | 0% | 8 | 2% |
| Keith | Female | 10 | 2% | 4 | 3% | 10 | 2% |
| Keith | Male | 26 | 6% | 12 | 8% | 44 | 9% |
| Lincoln | Female | 68 | 16% | 22 | 14% | 30 | 6% |
| Lincoln | Male | 102 | 24% | 56 | 35% | 90 | 18% |
| Logan | Male | 2 | 0% | 0 | 0% | 0 | 0% |
| Dayleire | Female | 0 | 0% | 4 | 3% | 6 | 1% |
| Perkins | Male | 6 | 1% | 0 | 0% | 12 | 2% |
| Ded Willer | Female | 34 | 8% | 14 | 9% | 28 | 6% |
| Red Willow | Male | 60 | 14% | 18 | 11% | 60 | 12% |
| District Tota | l | 432 | 100% | 158 | 100% | 508 | 100% |

| | Juvenil | | ation <i>i</i> | Activity | ′ | | | |
|------------|------------------|----------------|----------------|----------------------|---------------|---------------|-------------------------|--|
| County | Race | Place Proba | d on | Out- hor Place | me | | Satisfactory Release | |
| | | # of Youth | % of Total | # of Youth | % of Total | # of Youth | % of Total | |
| Chase | Other | 2 | 0% | 0 | 0% | 4 | 1% | |
| Cilase | White | 2 | 0% | 0 | 0% | 10 | 2% | |
| | Black | 12 | 3% | 2 | 1% | 6 | 1% | |
| | Other | 12 | 3% | 4 | 3% | 74 | 15% | |
| Dawson | White | 72 | 17% | 12 | 8% | 92 | 18% | |
| | Pacific Islander | 2 | 0% | 0 | 0% | 2 | 0% | |
| | Indian | 0 | 0% | 2 | 1% | 0 | 0% | |
| Dundy | White | 2 | 0% | 0 | 0% | 2 | 0% | |
| Frontier | White | 6 | 1% | 2 | 1% | 10 | 2% | |
| rrontier | Other | 0 | 0% | 2 | 1% | 0 | 0% | |
| Furnas | White | 6 | 1% | 2 | 1% | 14 | 3% | |
| Gosper | White | 4 | 1% | 0 | 0% | 0 | 0% | |
| Hayes | White | 0 | 0% | 0 | 0% | 2 | 0% | |
| Hitchcock | White | 4 | 1% | 0 | 0% | 10 | 2% | |
| HILCHCOCK | Other | 0 | 0% | 2 | 1% | 2 | 0% | |
| | White | 30 | 7% | 16 | 10% | 50 | 10% | |
| Keith | Indian | 4 | 1% | 0 | 0% | 0 | 0% | |
| | Other | 2 | 0% | 0 | 0% | 4 | 1% | |
| | White | 122 | 28% | 56 | 35% | 86 | 17% | |
| | Indian | 8 | 2% | 4 | 3% | 2 | 0% | |
| Lincoln | Black | 8 | 2% | 4 | 3% | 8 | 2% | |
| | Other | 30 | 7% | 14 | 9% | 22 | 4% | |
| | Pacific Islander | 2 | 0% | 0 | 0% | 2 | 0% | |
| Logan | White | 2 | 0% | 0 | 0% | 0 | 0% | |
| Perkins | White | 4 | 1% | 4 | 3% | 18 | 4% | |
| reikins | Indian | 2 | 0% | 0 | 0% | 0 | 0% | |
| | Black | 2 | 0% | 2 | 1% | 4 | 1% | |
| Red Willow | Other | 4 | 1% | 2 | 1% | 8 | 2% | |
| | White | 88 | 20% | 28 | 18% | 76 | 15% | |

| Juvenile Probation Activity District | | | | | | | | | | | |
|-----------------------------------------|------|----------------|---------------|------------------------------|---------------|-------------------------|---------------|--|--|--|--|
| County | Race | Place Proba | | Out-of- home Placement | | Satisfactory Release | | | | | |
| | | # of Youth | % of Total | # of Youth | % of Total | # of Youth | % of Total | | | | |
| District Total | | 432 | 100% | 158 | 100% | 508 | 100% | | | | |

| | Juven | ile Prol Dis | oation strict | Activit | y | | |
|---------------|--------------|-----------------|------------------------|---------------|--------------------|-------------------------|---------------|
| County | Ethnicity | | Placed on Probation | | -of- me ment | Satisfactory Release | |
| | | # of Youth | % of Total | # of Youth | % of Total | # of Youth | % of Total |
| Chase | Hispanic | 2 | 0% | 0 | 0% | 4 | 1% |
| Cilase | Not Hispanic | 2 | 0% | 0 | 0% | 10 | 2% |
| Dawaan | Hispanic | 50 | 12% | 8 | 5% | 106 | 21% |
| Dawson | Not Hispanic | 48 | 11% | 12 | 8% | 68 | 13% |
| Dundy | Not Hispanic | 2 | 0% | 0 | 0% | 2 | 0% |
| Frontier | Hispanic | 2 | 0% | 2 | 1% | 0 | 0% |
| Frontier | Not Hispanic | 4 | 1% | 2 | 1% | 10 | 2% |
| Furnas | Not Hispanic | 6 | 1% | 2 | 1% | 14 | 3% |
| Gosper | Not Hispanic | 4 | 1% | 0 | 0% | 0 | 0% |
| Hayes | Not Hispanic | 0 | 0% | 0 | 0% | 2 | 0% |
| | Hispanic | 0 | 0% | 2 | 1% | 4 | 1% |
| Hitchcock | Not Hispanic | 4 | 1% | 0 | 0% | 8 | 2% |
| 17-11- | Hispanic | 2 | 0% | 4 | 3% | 22 | 4% |
| Keith | Not Hispanic | 34 | 8% | 12 | 8% | 32 | 6% |
| | Hispanic | 46 | 11% | 18 | 11% | 20 | 4% |
| Lincoln | Not Hispanic | 124 | 29% | 60 | 38% | 100 | 20% |
| Logan | Not Hispanic | 2 | 0% | 0 | 0% | 0 | 0% |
| D. dei | Hispanic | 2 | 0% | 0 | 0% | 0 | 0% |
| Perkins | Not Hispanic | 4 | 1% | 4 | 3% | 18 | 4% |
| 5 114611 | Hispanic | 8 | 2% | 4 | 3% | 8 | 2% |
| Red Willow | Not Hispanic | 86 | 20% | 28 | 18% | 80 | 16% |
| District Tota | l | 432 | 100% | 158 | 100% | 508 | 100% |

Part (d) Juvenile Probation - Youth Risk Level and Length of Probation

Nebraska Revised Statute 24-1007 (d) Juveniles placed on juvenile probation, the number of juveniles on probation in out-of-home care, the number of juveniles completing probation, the number of motions to revoke probation and probation revocations, and the average length of time on probation.

Youth Level of Service/Case Management Inventory (YLS/CMI) is an assessment tool used to systematically measure risk for recidivism and appropriate supervision intensity for youth on probation. The following table shows the classification results of youth that entered into Probation in 2021, and another set of youth that discharged from Probation in 2021. Youth that are assessed at low or moderate low risk are matched to JCBR supervision and those assessed at high or moderate high risk are matched to JCBI supervision intensity

| | Youth Risk Levels and Length of Probation District | | | | | | | | | | | | |
|------------------|----------------------------------------------------|----------------------------------|---------------|--------------------|--------------|------------------------------------|--------------------|-----------------------------|-------------------------------|--|--|--|--|
| | Cohort | Youth | Starting | ; Probation | Youth | Discharged t | from Probation | Average Length of Probation | | | | | |
| Demo- graphic | | JCBR/ Low/ Moderate Low | JCBI/ High | No Assessment** | JCBR/ Low | JCBI/ High/ Moderate High | No Assessment** | Total Youth | Avg Length of Probation | | | | |
| | 11-13 | 22 | 58 | 2 | 6 | 14 | 6 | 26 | 7.7 | | | | |
| | 14-15 | 36 | 104 | 12 | 42 | 46 | 10 | 98 | 9.7 | | | | |
| Age Group | 16 | 28 | 66 | 6 | 14 | 30 | 6 | 50 | 12.3 | | | | |
| | 17 | 38 | 40 | 12 | 68 | 50 | 14 | 132 | 9.4 | | | | |
| | 18 | - | 4 | 4 | 34 | 56 | 12 | 102 | 14.4 | | | | |
| Sav | Female | 38 | 110 | 18 | 52 | 64 | 26 | 142 | 9.1 | | | | |
| Sex | Male | 86 | 162 | 18 | 112 | 132 | 22 | 266 | 11.9 | | | | |
| | Am. Indian | 6 | 8 | - | 2 | 4 | - | 6 | 11.3 | | | | |
| | Asian/P.I. | - | 2 | 2 | - | 2 | 2 | 4 | 4.0 | | | | |
| Race | Black | 8 | 10 | 4 | 4 | 10 | 2 | 16 | 13.1 | | | | |
| | White | 100 | 220 | 22 | 132 | 150 | 42 | 324 | 10.3 | | | | |
| | Other | 10 | 32 | 8 | 26 | 30 | 2 | 58 | 14.7 | | | | |
| Ethnisit | Hispanic | 30 | 68 | 14 | 38 | 46 | 18 | 102 | 12.9 | | | | |
| Ethnicity | Not Hispanic | 94 | 204 | 22 | 126 | 150 | 30 | 306 | 10.3 | | | | |
| District Tota | al | 124 | 272 | 36 | 164 | 196 | 48 | 408 | 11.0 | | | | |

| | Youth Risk Levels and Length of Probation by County and Age Group | | | | | | | | | | | | |
|-----------|-------------------------------------------------------------------|----------------------------------|---------------|--------------------|--------------|------------------------------------|--------------------|----------------|-------------------------------|--|--|--|--|
| | | Youth | Starting | g Probation | Youth | Discharged 1 | from Probation | | ge Length robation | | | | |
| County | Age Group | JCBR/ Low/ Moderate Low | JCBI/ High | No Assessment** | JCBR/ Low | JCBI/ High/ Moderate High | No Assessment** | Total Youth | Avg Length of Probation | | | | |
| Chase | 14-15 | 2 | 2 | - | 4 | 4 | - | 8 | 6.5 | | | | |
| Citase | 18 | - | - | - | 4 | 2 | - | 6 | 29.3 | | | | |
| | 11-13 | 4 | 2 | - | - | - | 2 | 2 | 3.0 | | | | |
| | 14-15 | 16 | 16 | 8 | 18 | 4 | 6 | 28 | 9.5 | | | | |
| Dawson | 16 | 8 | 8 | 6 | 2 | 4 | 6 | 12 | 11.8 | | | | |
| | 17 | 8 | 10 | 10 | 20 | 4 | 12 | 36 | 8.8 | | | | |
| | 18 | - | - | 2 | 12 | 14 | 8 | 34 | 15.9 | | | | |
| Dundy | 11-13 | - | 2 | - | - | - | - | 0 | - | | | | |
| Dundy | 18 | - | - | - | - | - | 2 | 2 | 6.0 | | | | |
| | 11-13 | - | 2 | 2 | - | 2 | 2 | 4 | 8.5 | | | | |
| Frontier | 14-15 | - | 2 | - | - | 4 | - | 4 | 8.0 | | | | |
| | 17 | - | - | - | 2 | - | - | 2 | 4.0 | | | | |
| | 14-15 | 4 | 2 | - | - | - | - | 0 | - | | | | |
| Furnas | 16 | - | - | - | 2 | 2 | - | 4 | 10.5 | | | | |
| ruillas | 17 | - | - | - | 4 | 2 | - | 6 | 11.3 | | | | |
| | 18 | - | - | - | - | 2 | - | 2 | 11.0 | | | | |
| 6 | 14-15 | - | - | 2 | - | - | - | 0 | - | | | | |
| Gosper | 17 | 2 | - | - | - | 2 | - | 2 | 11.0 | | | | |
| Hayes | 17 | - | - | - | 2 | - | - | 2 | 9.0 | | | | |
| 11:4-11 | 14-15 | - | 2 | - | 2 | 2 | - | 4 | 10.5 | | | | |
| Hitchcock | 18 | - | - | 2 | 4 | 2 | 2 | 8 | 18.0 | | | | |
| | 11-13 | 2 | 2 | - | - | - | 2 | 2 | 3.0 | | | | |
| | 14-15 | 2 | 8 | 2 | 6 | 4 | 2 | 12 | 7.2 | | | | |
| Keith | 16 | 4 | 10 | - | 2 | - | - | 2 | 15.0 | | | | |
| | 17 | - | 4 | 2 | 6 | 6 | - | 12 | 13.0 | | | | |
| | 18 | - | - | - | 4 | 10 | - | 14 | 10.6 | | | | |
| | 11-13 | 4 | 32 | - | 2 | 10 | - | 12 | 6.7 | | | | |
| Lincoln | 14-15 | 10 | 54 | - | 6 | 20 | 2 | 28 | 11.0 | | | | |
| | 16 | 6 | 34 | - | 4 | 18 | - | 22 | 14.5 | | | | |

| | Youth Risk Levels and Length of Probation by County and Age Group | | | | | | | | | | | | |
|---------------|-------------------------------------------------------------------|----------------------------------|---------------|--------------------|--------------|------------------------------------|--------------------|-----------------------------|-------------------------------|--|--|--|--|
| | | Youth | Starting | g Probation | Youth | Discharged 1 | from Probation | Average Length of Probation | | | | | |
| County | Age Group | JCBR/ Low/ Moderate Low | JCBI/ High | No Assessment** | JCBR/ Low | JCBI/ High/ Moderate High | No Assessment** | Total Youth | Avg Length of Probation | | | | |
| Lincoln | 17 | 14 | 14 | - | 16 | 24 | - | 40 | 10.8 | | | | |
| Lincoth | 18 | - | 2 | - | 4 | 12 | - | 16 | 13.8 | | | | |
| Logan | 16 | - | 2 | - | - | - | - | 0 | - | | | | |
| | 11-13 | - | - | - | 2 | - | - | 2 | 17.0 | | | | |
| Perkins | 16 | - | - | - | - | 2 | - | 2 | 5.0 | | | | |
| reikilis | 17 | 2 | 4 | - | - | - | 2 | 2 | 6.0 | | | | |
| | 18 | - | - | - | 2 | 2 | - | 4 | 13.0 | | | | |
| | 11-13 | 12 | 18 | - | 2 | 2 | - | 4 | 10.0 | | | | |
| | 14-15 | 2 | 18 | - | 6 | 8 | - | 14 | 11.4 | | | | |
| Red Willow | 16 | 10 | 12 | - | 2 | 2 | - | 4 | 7.5 | | | | |
| | 17 | 12 | 8 | - | 16 | 16 | - | 32 | 8.1 | | | | |
| | 18 | - | 2 | - | 6 | 10 | - | 16 | 7.9 | | | | |
| District Tota | l | 124 | 272 | 36 | 162 | 196 | 48 | 406 | 11.0 | | | | |

| | Youth Risk Levels and Length of Probation by County and Sex | | | | | | | | | | | | |
|----------------|----------------------------------------------------------------|----------------------------------|---------------|--------------------|--------------|------------------------------------|--------------------------------|----------------|-------------------------------|--|--|--|--|
| | | Youth | Starting | ; Probation | Youth | Discharged f | Average Length of Probation | | | | | | |
| County | Sex | JCBR/ Low/ Moderate Low | JCBI/ High | No Assessment** | JCBR/ Low | JCBI/ High/ Moderate High | No Assessment** | Total Youth | Avg Length of Probation | | | | |
| Chass | Female | - | 2 | - | - | 4 | - | 4 | 19.5 | | | | |
| Chase | Male | 2 | - | - | 8 | 2 | - | 10 | 15.0 | | | | |
| Dawson | Female | 8 | 22 | 12 | 18 | 10 | 18 | 46 | 9.5 | | | | |
| Dawson | Male | 28 | 14 | 14 | 34 | 16 | 16 | 66 | 12.7 | | | | |
| Dundy | Male | - | 2 | - | - | - | 2 | 2 | 6.0 | | | | |
| Frontier | Female | - | 2 | 2 | - | 4 | 2 | 9 | 8.3 | | | | |
| rrontier | Male | - | 2 | - | 2 | 2 | - | 4 | 6.0 | | | | |
| Furnas | Female | 2 | - | - | 4 | 2 | - | 6 | 10.7 | | | | |
| Furnas | Male | 2 | 2 | - | 2 | 4 | - | 6 | 11.3 | | | | |
| Carner | Female | - | - | 2 | - | - | - | 0 | - | | | | |
| Gosper | Male | 2 | - | - | - | 2 | - | 2 | 11.0 | | | | |
| Hayes | Male | - | - | - | 2 | - | - | 2 | 9.0 | | | | |
| Hitchcock | Female | - | - | 2 | - | 2 | 2 | 4 | 7.0 | | | | |
| HITCHCOCK | Male | - | 2 | - | 6 | 2 | - | 8 | 19.8 | | | | |
| Keith | Female | 2 | 8 | - | 2 | 6 | 2 | 10 | 3.0 | | | | |
| Keith | Male | 6 | 16 | 4 | 16 | 12 | 2 | 30 | 12.9 | | | | |
| Lincoln | Female | 16 | 52 | - | 10 | 22 | - | 32 | 11.1 | | | | |
| Lincoth | Male | 18 | 84 | - | 22 | 62 | 2 | 86 | 11.6 | | | | |
| Logan | Male | - | 2 | - | - | - | - | 0 | - | | | | |
| Dorkins | Female | - | - | - | 2 | 2 | 2 | 6 | 9.3 | | | | |
| Perkins | Male | 2 | 4 | - | 2 | 4 | - | 6 | 10.3 | | | | |
| Dad Willey | Female | 10 | 24 | - | 16 | 12 | - | 28 | 7.0 | | | | |
| Red Willow | Male | 26 | 34 | - | 16 | 26 | - | 42 | 10.0 | | | | |
| District Total | | 124 | 272 | 36 | 162 | 196 | 48 | 406 | 11.0 | | | | |

| | | You | th Risk | Levels and L by County a | | | on | | |
|---------------|------------|----------------------------------|---------------|-----------------------------|--------------|------------------------------------|--------------------|-----------------------------|-------------------------------|
| | | Youth | Starting | ; Probation | Youth | Discharged t | from Probation | Average Length of Probation | |
| County | Race | JCBR/ Low/ Moderate Low | JCBI/ High | No Assessment** | JCBR/ Low | JCBI/ High/ Moderate High | No Assessment** | Total Youth | Avg Length of Probation |
| Cl | White | - | 2 | - | 6 | 4 | - | 10 | 19.6 |
| Chase | Other | 2 | - | - | 2 | 2 | - | 4 | 8.0 |
| | Am. Indian | - | - | - | 2 | - | - | 2 | 5.0 |
| | Asian/P.I. | - | - | 2 | - | - | 2 | 2 | 3.0 |
| Dawson | Black | 2 | 6 | 4 | 4 | - | 2 | 6 | 8.7 |
| | White | 32 | 26 | 14 | 36 | 16 | 28 | 80 | 9.2 |
| | Other | 2 | 4 | 6 | 10 | 12 | 2 | 24 | 20.2 |
| Dundy | White | - | 2 | - | - | - | 2 | 2 | 6.0 |
| Frontier | White | - | 4 | 2 | 2 | 4 | 2 | 8 | 7.2 |
| Furnas | White | 4 | 2 | - | 6 | 6 | - | 12 | 11.0 |
| Gosper | White | 2 | - | 2 | - | 2 | - | 2 | 11.0 |
| Hayes | White | - | - | - | 2 | - | - | 2 | 9.0 |
| | White | - | 2 | 2 | 6 | - | 2 | 8 | 17.5 |
| Hitchcock | Other | - | - | - | - | 2 | - | 2 | 12.0 |
| | Am. Indian | 2 | 2 | - | - | - | - | 0 | - |
| Keith | White | 6 | 22 | 2 | 16 | 18 | 4 | 38 | 9.8 |
| | Other | - | - | 2 | 2 | 2 | - | 4 | 13.5 |
| | Am. Indian | 4 | 4 | - | - | 4 | - | 4 | 14.5 |
| | Asian/P.I. | - | 2 | - | - | 2 | - | 2 | 5.0 |
| Lincoln | Black | 4 | 4 | - | - | 8 | - | 8 | 18.5 |
| | White | 22 | 100 | - | 24 | 60 | 2 | 86 | 11.1 |
| | Other | 4 | 26 | - | 10 | 10 | - | 20 | 10.2 |
| Logan | White | - | 2 | - | - | - | - | 0 | - |
| | Am. Indian | - | 2 | - | - | - | - | 0 | - |
| Perkins | White | 2 | 2 | - | 4 | 4 | 2 | 10 | 10.8 |
| | Black | 2 | - | - | - | 2 | - | 2 | 5.0 |
| Red Willow | White | 32 | 56 | - | 30 | 36 | - | 66 | 8.7 |
| | Other | 2 | 2 | - | 2 | 2 | - | 4 | 13.5 |
| District Tota | l | 124 | 272 | 36 | 164 | 196 | 48 | 408 | 11.0 |

| | | Yout | | Levels and Le | _ | | on | | |
|------------------|--------------|----------------------------------|---------------|--------------------|--------------|------------------------------------|-----------------------------|----------------|-------------------------------|
| | | Youth | Starting | g Probation | Youth | Discharged : | Average Length of Probation | | |
| County | Ethnicity | JCBR/ Low/ Moderate Low | JCBI/ High | No Assessment** | JCBR/ Low | JCBI/ High/ Moderate High | No Assessment** | Total Youth | Avg Length of Probation |
| Chara | Hispanic | 2 | - | - | 2 | 2 | - | 4 | 8.0 |
| Chase | Not Hispanic | - | 2 | - | 6 | 4 | - | 10 | 19.6 |
| Dawasa | Hispanic | 16 | 22 | 12 | 20 | 20 | 18 | 58 | 12.9 |
| Dawson | Not Hispanic | 20 | 14 | 14 | 32 | 8 | 16 | 56 | 9.6 |
| Dundy | Not Hispanic | - | 2 | - | - | - | 2 | 2 | 6.0 |
| F | Hispanic | - | 2 | - | - | - | - | 0 | - |
| Frontier | Not Hispanic | - | 2 | 2 | 2 | 4 | 2 | 8 | 7.2 |
| Furnas | Not Hispanic | 4 | 2 | - | 6 | 6 | - | 12 | 11.0 |
| Gosper | Not Hispanic | 2 | - | 2 | - | 2 | - | 2 | 11.0 |
| Hayes | Not Hispanic | - | - | - | 2 | - | - | 2 | 9.0 |
| I likele e e ele | Hispanic | - | - | - | 2 | 2 | - | 4 | 10.5 |
| Hitchcock | Not Hispanic | - | 2 | 2 | 4 | 2 | 2 | 8 | 18.0 |
| 12-11 | Hispanic | - | - | 2 | 4 | 10 | - | 14 | 15.9 |
| Keith | Not Hispanic | 8 | 24 | 2 | 12 | 8 | 4 | 24 | 6.8 |
| Linea In | Hispanic | 8 | 38 | - | 8 | 10 | - | 18 | 11.9 |
| Lincoln | Not Hispanic | 26 | 98 | - | 26 | 74 | 2 | 102 | 11.4 |
| Logan | Not Hispanic | - | 2 | - | - | - | - | 0 | - |
| Daulsiu - | Hispanic | - | 2 | - | - | - | - | 0 | - |
| Perkins | Not Hispanic | 2 | 2 | - | 6 | 6 | 2 | 14 | 10.7 |
| D. J.M.C. | Hispanic | 4 | 4 | - | 2 | 2 | - | 4 | 13.5 |
| Red Willow | Not Hispanic | 32 | 54 | - | 30 | 36 | - | 66 | 8.5 |
| District Tota | l | 124 | 272 | 36 | 164 | 196 | 48 | 408 | 11.0 |

Part (e) Juveniles Access to Counsel

Nebraska Revised Statute 24-1007 (e) juveniles with and without access to counsel in juvenile and adult court, both appointed and retained.

The Juveniles Access to Counsel table displays the percent of juveniles represented by an attorney in criminal cases from county court and district court and juvenile cases from county court and separate juvenile court. Data includes new cases filed and cases transferred from one county to another during calendar year 2021. Cases filed in 2021 may not have reached the sentencing/adjudication stage of proceedings. Cases for juveniles ages 13 and below must be filed and stay in juvenile court.

| | Juvenile Access to Counsel District | | | | | | | | | | | | |
|----------------|-------------------------------------|-------------------------------------|-------------------------|-------------------|-------------------|-------------------------------------|-------------------------|-------------------|-------------------|--|--|--|--|
| | | | Criminal C | ourt Cases | | | Juvenile C | ourt Cases | | | | | |
| Demographic | Cohort | Total Criminal Court Cases | # Without Counsel | # With Counsel | % With Counsel | Total Juvenile Court Cases | # Without Counsel | # With Counsel | % With Counsel | | | | |
| | 11-13 | 4 | 3 | 1 | 25% | 77 | 29 | 48 | 62% | | | | |
| Age Group | 14-15 | 15 | 10 | 5 | 33% | 142 | 77 | 65 | 46% | | | | |
| Age Group | 16 | 16 | 11 | 5 | 31% | 105 | 59 | 46 | 44% | | | | |
| | 17 | 24 | 12 | 12 | 50% | 84 | 44 | 40 | 48% | | | | |
| | Female | 13 | 7 | 6 | 46% | 162 | 97 | 65 | 40% | | | | |
| Sex | Male | 35 | 22 | 13 | 37% | 241 | 110 | 131 | 54% | | | | |
| | Unknown | 11 | 7 | 4 | 36% | 5 | 2 | 3 | 60% | | | | |
| | Am. Indian | - | - | - | - | 1 | 0 | 1 | 100% | | | | |
| | Asian/P.I. | - | - | - | - | 2 | 1 | 1 | 50% | | | | |
| | Black | 2 | 2 | 0 | 0% | 14 | 6 | 8 | 57% | | | | |
| Race/Ethnicity | Hispanic | 13 | 4 | 9 | 69% | 68 | 34 | 34 | 50% | | | | |
| | White | 31 | 22 | 9 | 29% | 283 | 145 | 138 | 49% | | | | |
| | Other | - | - | - | - | 3 | 1 | 2 | 67% | | | | |
| | Unknown | 13 | 8 | 5 | 38% | 37 | 22 | 15 | 41% | | | | |
| District Total | | 59 | 36 | 23 | 39% | 408 | 209 | 199 | 49% | | | | |

| Juvenile Access to Counsel by County and Age Group | | | | | | | | | | |
|-------------------------------------------------------|--------------|-------------------------------------|-------------------------|-------------------|-------------------|-------------------------------------|-------------------------|-------------------|-------------------|--|
| | | | Criminal C | ourt Cases | | | Juvenile C | ourt Cases | | |
| County | Age Group | Total Criminal Court Cases | # Without Counsel | # With Counsel | % With Counsel | Total Juvenile Court Cases | # Without Counsel | # With Counsel | % With Counsel | |
| | 11-13 | - | - | - | - | 8 | 2 | 6 | 75% | |
| Dawson | 14-15 | 2 | 1 | 1 | 50% | 35 | 20 | 15 | 43% | |
| Dawson | 16 | 1 | 0 | 1 | 100% | 31 | 18 | 13 | 42% | |
| | 17 | 5 | 2 | 3 | 60% | 18 | 12 | 6 | 33% | |
| | 11-13 | 1 | 0 | 1 | 100% | 2 | 0 | 2 | 100% | |
| Dundy | 16 | 1 | 1 | 0 | 0% | - | - | - | - | |
| | 17 | 1 | 1 | 0 | 0% | 1 | 1 | 0 | 0% | |
| Frontier | 11-13 | - | - | - | - | 4 | 1 | 3 | 75% | |
| Frontier | 14-15 | - | - | - | - | 3 | 1 | 2 | 67% | |
| | 14-15 | 2 | 2 | 0 | 0% | 3 | 2 | 1 | 33% | |
| Furnas | 16 | 2 | 1 | 1 | 50% | 1 | 0 | 1 | 100% | |
| | 17 | 1 | 0 | 1 | 100% | - | - | - | - | |
| | 14-15 | - | - | 1 | - | 3 | 1 | 2 | 67% | |
| Gosper | 16 | - | - | 1 | - | 1 | 0 | 1 | 100% | |
| | 17 | - | 1 | 1 | - | 1 | 0 | 1 | 100% | |
| Hayes | 16 | - | - | - | - | 1 | 1 | 0 | 0% | |
| | 14-15 | - | - | - | - | 6 | 5 | 1 | 17% | |
| Hitchcock | 16 | - | - | - | - | 3 | 1 | 2 | 67% | |
| | 17 | - | - | - | - | 7 | 5 | 2 | 29% | |
| | 11-13 | - | - | 1 | - | 7 | 2 | 5 | 71% | |
| Keith | 14-15 | 5 | 1 | 4 | 80% | 22 | 12 | 10 | 45% | |
| Keitii | 16 | 4 | 1 | 3 | 75% | 25 | 15 | 10 | 40% | |
| | 17 | 10 | 2 | 8 | 80% | 18 | 7 | 11 | 61% | |
| | 11-13 | 3 | 3 | 0 | 0% | 42 | 23 | 19 | 45% | |
| Lincoln | 14-15 | 2 | 2 | 0 | 0% | 49 | 31 | 18 | 37% | |
| Lincoln | 16 | 5 | 5 | 0 | 0% | 23 | 15 | 8 | 35% | |
| | 17 | 7 | 7 | 0 | 0% | 17 | 9 | 8 | 47% | |
| Logar | 11-13 | - | - | - | - | 1 | 0 | 1 | 100% | |
| Logan | 16 | - | - | - | - | 1 | 0 | 1 | 100% | |

| Juvenile Access to Counsel by County and Age Group | | | | | | | | | |
|-------------------------------------------------------|--------------|-------------------------------------|-------------------------|-------------------|-------------------|-------------------------------------|-------------------------|-------------------|-------------------|
| | | | Criminal C | ourt Cases | | | Juvenile C | ourt Cases | |
| County | Age Group | Total Criminal Court Cases | # Without Counsel | # With Counsel | % With Counsel | Total Juvenile Court Cases | # Without Counsel | # With Counsel | % With Counsel |
| Mcpherson | 17 | - | - | - | - | 1 | 1 | 0 | 0% |
| | 14-15 | - | - | - | - | 3 | 3 | 0 | 0% |
| Perkins | 16 | - | - | - | - | 1 | 1 | 0 | 0% |
| | 17 | - | - | - | - | 4 | 2 | 2 | 50% |
| | 11-13 | - | - | - | - | 13 | 1 | 12 | 92% |
| Dad Willaw | 14-15 | 4 | 4 | 0 | 0% | 18 | 2 | 16 | 89% |
| Red Willow | 16 | 3 | 3 | 0 | 0% | 18 | 8 | 10 | 56% |
| | 17 | - | - | - | - | 17 | 7 | 10 | 59% |
| District Tota | l | 59 | 36 | 23 | 39% | 408 | 209 | 199 | 49% |

| | | | | e Access County a | | sel | | | |
|---------------|---------|-------------------------------------|-------------------------|----------------------|-------------------|-------------------------------------|-------------------------|-------------------|-------------------|
| | | | Criminal C | ourt Cases | | | Juvenile C | ourt Cases | |
| County | Sex | Total Criminal Court Cases | # Without Counsel | # With Counsel | % With Counsel | Total Juvenile Court Cases | # Without Counsel | # With Counsel | % With Counsel |
| Dawson | Female | - | - | - | - | 35 | 20 | 15 | 43% |
| Dawson | Male | 8 | 3 | 5 | 62% | 57 | 32 | 25 | 44% |
| Dundy | Male | - | - | - | - | 2 | 0 | 2 | 100% |
| Dundy | Unknown | 3 | 2 | 1 | 33% | 1 | 1 | 0 | 0% |
| Frontier | Female | - | - | - | - | 4 | 2 | 2 | 50% |
| rrontier | Male | - | - | - | - | 3 | 0 | 3 | 100% |
| F | Male | 3 | 2 | 1 | 33% | 3 | 2 | 1 | 33% |
| Furnas | Unknown | 2 | 1 | 1 | 50% | 1 | 0 | 1 | 100% |
| Gosper | Male | - | - | - | - | 5 | 1 | 4 | 80% |
| Hayes | Male | - | - | - | - | 1 | 1 | 0 | 0% |
| 1134-11- | Female | - | - | - | - | 12 | 10 | 2 | 17% |
| Hitchcock | Male | - | - | - | - | 4 | 1 | 3 | 75% |
| | Female | 6 | 0 | 6 | 100% | 34 | 21 | 13 | 38% |
| Keith | Male | 7 | 0 | 7 | 100% | 37 | 15 | 22 | 59% |
| | Unknown | 6 | 4 | 2 | 33% | 1 | 0 | 1 | 100% |
| Line also | Female | 7 | 7 | 0 | 0% | 50 | 34 | 16 | 32% |
| Lincoln | Male | 10 | 10 | 0 | 0% | 81 | 44 | 37 | 46% |
| Logan | Male | - | - | - | - | 2 | 0 | 2 | 100% |
| Mcpherson | Female | - | - | - | - | 1 | 1 | 0 | 0% |
| Dankin | Female | - | - | - | - | 2 | 2 | 0 | 0% |
| Perkins | Male | - | - | - | - | 6 | 4 | 2 | 33% |
| | Female | - | - | - | - | 24 | 7 | 17 | 71% |
| Red Willow | Male | 7 | 7 | 0 | 0% | 40 | 10 | 30 | 75% |
| | Unknown | - | - | - | - | 2 | 1 | 1 | 50% |
| District Tota | ι | 59 | 36 | 23 | 39% | 408 | 209 | 199 | 49% |

| Juvenile Access to Counsel by County and Race/Ethnicity | | | | | | | | | | | |
|------------------------------------------------------------|--------------------|-------------------------------------|-------------------------|-------------------|-------------------|-------------------------------------|-------------------------|-------------------|-------------------|--|--|
| | | | Juvenile C | ourt Cases | | | Criminal C | ourt Cases | | | |
| County | Race/ Ethnicity | Total Juvenile Court Cases | # Without Counsel | # With Counsel | % With Counsel | Total Criminal Court Cases | # Without Counsel | # With Counsel | % With Counsel | | |
| | Asian/P.I. | 1 | 0 | 1 | 100% | - | - | - | - | | |
| | Black | 8 | 4 | 4 | 50% | - | - | - | - | | |
| D | Hispanic | 38 | 19 | 19 | 50% | 3 | 1 | 2 | 67% | | |
| Dawson | White | 40 | 28 | 12 | 30% | 5 | 2 | 3 | 60% | | |
| | Other | 2 | 1 | 1 | 50% | - | - | - | - | | |
| | Unknown | 3 | 0 | 3 | 100% | - | - | - | - | | |
| Dundy | White | 3 | 1 | 2 | 67% | - | - | - | 1 | | |
| Dundy | Unknown | - | - | - | - | 3 | 2 | 1 | 33% | | |
| | Hispanic | 1 | 0 | 1 | 100% | - | - | - | - | | |
| Frontier | White | 5 | 1 | 4 | 80% | - | - | - | ı | | |
| | Unknown | 1 | 1 | 0 | 0% | - | - | - | - | | |
| Furnas | White | 1 | 0 | 1 | 100% | 3 | 2 | 1 | 33% | | |
| rurnas | Unknown | 3 | 2 | 1 | 33% | 2 | 1 | 1 | 50% | | |
| Gosper | White | 5 | 1 | 4 | 80% | - | - | - | - | | |
| Hayes | White | 1 | 1 | 0 | 0% | - | - | - | 1 | | |
| Hitchcock | White | 16 | 11 | 5 | 31% | - | - | - | ı | | |
| | Am. Indian | 1 | 0 | 1 | 100% | - | - | - | - | | |
| | Hispanic | 11 | 3 | 8 | 73% | 7 | 0 | 7 | 100% | | |
| Keith | White | 39 | 18 | 21 | 54% | 5 | 0 | 5 | 100% | | |
| | Other | 1 | 0 | 1 | 100% | - | - | - | 1 | | |
| | Unknown | 20 | 15 | 5 | 25% | 7 | 4 | 3 | 43% | | |
| | Asian/P.I. | 1 | 1 | 0 | 0% | - | - | - | - | | |
| | Black | 4 | 2 | 2 | 50% | 2 | 2 | 0 | 0% | | |
| Lincoln | Hispanic | 18 | 12 | 6 | 33% | 3 | 3 | 0 | 0% | | |
| | White | 102 | 61 | 41 | 40% | 12 | 12 | 0 | 0% | | |
| | Unknown | 6 | 2 | 4 | 67% | - | - | - | - | | |
| Lower | White | 1 | 0 | 1 | 100% | - | - | - | - | | |
| Logan | Unknown | 1 | 0 | 1 | 100% | - | - | - | - | | |
| Mcpherson | Unknown | 1 | 1 | 0 | 0% | - | - | - | - | | |

| | Juvenile Access to Counsel by County and Race/Ethnicity | | | | | | | | | | |
|---------------|---------------------------------------------------------|-------------------------------------|-------------------------|-------------------|-------------------|-------------------------------------|-------------------------|-------------------|-------------------|--|--|
| | | | Juvenile C | ourt Cases | | Criminal Court Cases | | | | | |
| County | Race/ Ethnicity | Total Juvenile Court Cases | # Without Counsel | # With Counsel | % With Counsel | Total Criminal Court Cases | # Without Counsel | # With Counsel | % With Counsel | | |
| Dayleina | Black | 1 | 0 | 1 | 100% | - | - | - | - | | |
| Perkins | White | 7 | 6 | 1 | 14% | - | - | - | - | | |
| | Black | 1 | 0 | 1 | 100% | - | - | - | - | | |
| Red Willow | White | 63 | 17 | 46 | 73% | 6 | 6 | 0 | 0% | | |
| | Unknown 2 1 1 50% 1 1 0 0% | | | | | | | | 0% | | |
| District Tota | ι | 408 | 209 | 199 | 49% | 59 | 36 | 23 | 39% | | |

District 12

Part (a) Juvenile Petitions and Adjudications

Nebraska Revised Statute 24-1007 (a) Juveniles prosecuted in juvenile court under subdivision (1), (2), (3)(b), or (4) of section 43-247, including the total number of filings and adjudications.

The Juvenile Petitions and Adjudications tables report the number of new juvenile cases and corresponding percent of adjudications by case type and demographic group for cases filed in 2021. The data consists of both county court and separate juvenile court cases. Only the most serious offense is counted for cases with multiple charges, pleas or findings. Cases are counted in the Admit column if at least one charge was admitted to in court. Supplemental petitions are not included in this data set. Cases filed in 2021 may not have reached the adjudication stage of proceedings. Juvenile cases where the age is unknown, if any, are included in the report.

| | | | Juven | ile Petit | ions ar | nd Adju Distric | | n by Ca | ase Typo | e | | | |
|--------------------|------------|---------|------------------|-----------------------|---------|--------------------|-----------------------|---------|------------------|-----------------------|---------|------------------|-----------------------|
| | | Tra | affic Offe | nse | St | atus Offe | nse | М | isdemea | nor | | Felony | |
| Demo- graphic | Cohort | Filings | Adjudi- cated | % Adjudi- cated | Filings | Adjudi- cated | % Adjudi- cated | Filings | Adjudi- cated | % Adjudi- cated | Filings | Adjudi- cated | % Adjudi- cated |
| | 14-15 | 3 | 3 | 100% | 23 | 20 | 87% | 76 | 58 | 76% | 10 | 7 | 70% |
| Age Group | 16 | 1 | 1 | 100% | 12 | 11 | 92% | 73 | 59 | 81% | 7 | 5 | 71% |
| J. J. J. | 17 | 2 | 2 | 100% | 6 | 4 | 67% | 80 | 65 | 81% | 3 | 2 | 67% |
| | Female | 3 | 3 | 100% | 20 | 15 | 75% | 77 | 64 | 83% | 3 | 2 | 67% |
| Sex | Male | 3 | 3 | 100% | 18 | 17 | 94% | 146 | 115 | 79% | 16 | 11 | 69% |
| | Unknown | 0 | 0 | 0% | 3 | 3 | 100% | 6 | 3 | 50% | 1 | 1 | 100% |
| | Am. Indian | 2 | 2 | 100% | 3 | 2 | 67% | 17 | 14 | 82% | 2 | 1 | 50% |
| | Black | 0 | 0 | 0% | 0 | 0 | 0% | 1 | 1 | 100% | 0 | 0 | 0% |
| Race/ Ethnicity | Hispanic | 1 | 1 | 100% | 1 | 1 | 100% | 31 | 23 | 74% | 2 | 2 | 100% |
| 2 | White | 3 | 3 | 100% | 3 | 1 | 33% | 67 | 54 | 81% | 2 | 2 | 100% |
| | Unknown | 0 | 0 | 0% | 34 | 31 | 91% | 113 | 90 | 80% | 14 | 9 | 64% |
| District Tot | tal | 6 | 6 | 100% | 41 | 35 | 85% | 229 | 182 | 79% | 20 | 14 | 70% |

| | | | Ju | uvenile (| | nd Adjud | | | е Туре, | | | | |
|----------------|--------------|---------|------------------|-----------------------|---------|------------------|-----------------------|---------|------------------|-----------------------|---------|------------------|-----------------------|
| | | Tr | affic Offe | nse | St | atus Offe | nse | N | ⁄lisdemear | nor | | Felony | |
| County | Age Group | Filings | Adjudi- cated | % Adjudi- cated |
| | 14-15 | 0 | 0 | 0% | 1 | 0 | 0% | 4 | 4 | 100% | 0 | 0 | 0% |
| Box Butte | 16 | 0 | 0 | 0% | 3 | 2 | 67% | 7 | 5 | 71% | 1 | 1 | 100% |
| | 17 | 0 | 0 | 0% | 1 | 0 | 0% | 8 | 7 | 88% | 0 | 0 | 0% |
| | 14-15 | 0 | 0 | 0% | 0 | 0 | 0% | 2 | 1 | 50% | 0 | 0 | 0% |
| Cheyenne | 16 | 0 | 0 | 0% | 0 | 0 | 0% | 4 | 3 | 75% | 0 | 0 | 0% |
| | 17 | 0 | 0 | 0% | 0 | 0 | 0% | 12 | 10 | 83% | 0 | 0 | 0% |
| | 14-15 | 3 | 3 | 100% | 2 | 2 | 100% | 10 | 5 | 50% | 1 | 1 | 100% |
| Dawes | 16 | 0 | 0 | 0% | 0 | 0 | 0% | 7 | 6 | 86% | 1 | 0 | 0% |
| | 17 | 0 | 0 | 0% | 0 | 0 | 0% | 7 | 5 | 71% | 1 | 1 | 100% |
| Grant | 16 | 0 | 0 | 0% | 0 | 0 | 0% | 1 | 1 | 100% | 0 | 0 | 0% |
| Kimball | 14-15 | 0 | 0 | 0% | 1 | 0 | 0% | 1 | 1 | 100% | 0 | 0 | 0% |
| | 14-15 | 0 | 0 | 0% | 0 | 0 | 0% | 5 | 4 | 80% | 1 | 1 | 100% |
| Morrill | 16 | 0 | 0 | 0% | 0 | 0 | 0% | 5 | 4 | 80% | 0 | 0 | 0% |
| | 17 | 0 | 0 | 0% | 0 | 0 | 0% | 4 | 4 | 100% | 0 | 0 | 0% |
| | 14-15 | 0 | 0 | 0% | 19 | 18 | 95% | 50 | 40 | 80% | 8 | 5 | 62% |
| Scotts Bluff | 16 | 1 | 1 | 100% | 9 | 9 | 100% | 46 | 37 | 80% | 5 | 4 | 80% |
| | 17 | 1 | 1 | 100% | 5 | 4 | 80% | 45 | 35 | 78% | 2 | 1 | 50% |
| | 14-15 | 0 | 0 | 0% | 0 | 0 | 0% | 4 | 3 | 75% | 0 | 0 | 0% |
| Sheridan | 16 | 0 | 0 | 0% | 0 | 0 | 0% | 3 | 3 | 100% | 0 | 0 | 0% |
| | 17 | 1 | 1 | 100% | 0 | 0 | 0% | 4 | 4 | 100% | 0 | 0 | 0% |
| District Total | | 6 | 6 | 100% | 41 | 35 | 85% | 229 | 182 | 79% | 20 | 14 | 70% |

| | | | Juvei | nile Cas | | Adjudi unty an | | oy Case | e Type, | | | | |
|----------------|---------|---------|------------------|-----------------------|----------------|-------------------|-----------------------|---------|------------------|-----------------------|---------|------------------|-----------------------|
| | | Tı | affic Offe | nse | Status Offense | | | N | /lisdemear | nor | | Felony | |
| County | Sex | Filings | Adjudi- cated | % Adjudi- cated | Filings | Adjudi- cated | % Adjudi- cated | Filings | Adjudi- cated | % Adjudi- cated | Filings | Adjudi- cated | % Adjudi- cated |
| | Female | 0 | 0 | 0% | 2 | 0 | 0% | 7 | 6 | 86% | 0 | 0 | 0% |
| Box Butte | Male | 0 | 0 | 0% | 3 | 2 | 67% | 12 | 10 | 83% | 0 | 0 | 0% |
| | Unknown | 0 | 0 | 0% | 0 | 0 | 0% | 0 | 0 | 0% | 1 | 1 | 100% |
| Chavanna | Female | 0 | 0 | 0% | 0 | 0 | 0% | 5 | 5 | 100% | 0 | 0 | 0% |
| Cheyenne | Male | 0 | 0 | 0% | 0 | 0 | 0% | 13 | 9 | 69% | 0 | 0 | 0% |
| Dawes | Female | 2 | 2 | 100% | 2 | 2 | 100% | 8 | 4 | 50% | 2 | 1 | 50% |
| Dawes | Male | 1 | 1 | 100% | 0 | 0 | 0% | 16 | 12 | 75% | 1 | 1 | 100% |
| Grant | Male | 0 | 0 | 0% | 0 | 0 | 0% | 1 | 1 | 100% | 0 | 0 | 0% |
| Kimball | Female | 0 | 0 | 0% | 1 | 0 | 0% | 0 | 0 | 0% | 0 | 0 | 0% |
| KIIIDall | Male | 0 | 0 | 0% | 0 | 0 | 0% | 1 | 1 | 100% | 0 | 0 | 0% |
| Morrill | Female | 0 | 0 | 0% | 0 | 0 | 0% | 2 | 2 | 100% | 0 | 0 | 0% |
| Morritt | Male | 0 | 0 | 0% | 0 | 0 | 0% | 12 | 10 | 83% | 1 | 1 | 100% |
| | Female | 1 | 1 | 100% | 15 | 13 | 87% | 52 | 44 | 85% | 1 | 1 | 100% |
| Scotts Bluff | Male | 1 | 1 | 100% | 15 | 15 | 100% | 83 | 65 | 78% | 14 | 9 | 64% |
| | Unknown | 0 | 0 | 0% | 3 | 3 | 100% | 6 | 3 | 50% | 0 | 0 | 0% |
| Sheridan | Female | 0 | 0 | 0% | 0 | 0 | 0% | 3 | 3 | 100% | 0 | 0 | 0% |
| Sileridari | Male | 1 | 1 | 100% | 0 | 0 | 0% | 8 | 7 | 88% | 0 | 0 | 0% |
| District Total | | 6 | 6 | 100% | 41 | 35 | 85% | 229 | 182 | 79% | 20 | 14 | 70% |

| | | | Juver | | | Adjudio nd Race | | | Type, | | | | |
|---------------|------------|---------|------------------|-----------------------|---------|--------------------|-----------------------|---------|------------------|-----------------------|---------|------------------|-----------------------|
| | | Tı | raffic Offe | nse | St | tatus Offe | nse | N | ⁄lisdemear | nor | | Felony | |
| County | Race | Filings | Adjudi- cated | % Adjudi- cated | Filings | Adjudi- cated | % Adjudi- cated | Filings | Adjudi- cated | % Adjudi- cated | Filings | Adjudi- cated | % Adjudi- cated |
| | Am. Indian | 0 | 0 | 0% | 1 | 0 | 0% | 1 | 1 | 100% | 0 | 0 | 0% |
| Davi Britta | Hispanic | 0 | 0 | 0% | 0 | 0 | 0% | 1 | 1 | 100% | 0 | 0 | 0% |
| Box Butte | White | 0 | 0 | 0% | 2 | 1 | 50% | 10 | 8 | 80% | 1 | 1 | 100% |
| | Unknown | 0 | 0 | 0% | 2 | 1 | 50% | 7 | 6 | 86% | 0 | 0 | 0% |
| | Hispanic | 0 | 0 | 0% | 0 | 0 | 0% | 1 | 1 | 100% | 0 | 0 | 0% |
| Cheyenne | White | 0 | 0 | 0% | 0 | 0 | 0% | 14 | 11 | 79% | 0 | 0 | 0% |
| | Unknown | 0 | 0 | 0% | 0 | 0 | 0% | 3 | 2 | 67% | 0 | 0 | 0% |
| | Am. Indian | 1 | 1 | 100% | 2 | 2 | 100% | 5 | 3 | 60% | 2 | 1 | 50% |
| Davisa | Hispanic | 0 | 0 | 0% | 0 | 0 | 0% | 1 | 1 | 100% | 0 | 0 | 0% |
| Dawes | White | 2 | 2 | 100% | 0 | 0 | 0% | 12 | 8 | 67% | 0 | 0 | 0% |
| | Unknown | 0 | 0 | 0% | 0 | 0 | 0% | 6 | 4 | 67% | 1 | 1 | 100% |
| Grant | White | 0 | 0 | 0% | 0 | 0 | 0% | 1 | 1 | 100% | 0 | 0 | 0% |
| Kimball | White | 0 | 0 | 0% | 1 | 0 | 0% | 1 | 1 | 100% | 0 | 0 | 0% |
| | Hispanic | 0 | 0 | 0% | 0 | 0 | 0% | 3 | 2 | 67% | 0 | 0 | 0% |
| Morrill | White | 0 | 0 | 0% | 0 | 0 | 0% | 10 | 9 | 90% | 1 | 1 | 100% |
| | Unknown | 0 | 0 | 0% | 0 | 0 | 0% | 1 | 1 | 100% | 0 | 0 | 0% |
| | Am. Indian | 0 | 0 | 0% | 0 | 0 | 0% | 2 | 2 | 100% | 0 | 0 | 0% |
| | Black | 0 | 0 | 0% | 0 | 0 | 0% | 1 | 1 | 100% | 0 | 0 | 0% |
| Scotts Bluff | Hispanic | 1 | 1 | 100% | 1 | 1 | 100% | 25 | 18 | 72% | 2 | 2 | 100% |
| | White | 1 | 1 | 100% | 0 | 0 | 0% | 17 | 14 | 82% | 0 | 0 | 0% |
| | Unknown | 0 | 0 | 0% | 32 | 30 | 94% | 96 | 77 | 80% | 13 | 8 | 62% |
| Sheridan | Am. Indian | 1 | 1 | 100% | 0 | 0 | 0% | 9 | 8 | 89% | 0 | 0 | 0% |
| SHEHUAH | White | 0 | 0 | 0% | 0 | 0 | 0% | 2 | 2 | 100% | 0 | 0 | 0% |
| District Tota | l | 6 | 6 | 100% | 41 | 35 | 85% | 229 | 182 | 79% | 20 | 14 | 70% |

District 12

Part (b) Juveniles Prosecuted in Adult Criminal Court - Case Type

Nebraska Revised Statute 24-1007 (b) Juveniles prosecuted in adult criminal court for felonies, misdemeanors, and traffic offenses. The information shall include juveniles sentenced to terms in adult jails and prisons and juveniles placed on adult probation.

Juveniles Prosecuted in Adult Criminal Court tables consist of criminal and traffic cases in county court and criminal cases in district court that reached the point of sentencing in 2021. Cases with multiple charges are counted once per case and reported as the most severe offense. Cases for juveniles ages 13 and below must be filed and stay in juvenile court; however, judges have the authority to allow these cases in criminal court. Therefore, only juveniles ages 14 through 17 at the time of the offense appear in adult criminal court data.

| Juv | Juveniles Prosecuted in Adult Criminal Court by Case Type District | | | | | | | | | | | |
|----------------|--------------------------------------------------------------------------|----------------|---------------|----------------|-----------------------------------------------|----------------|-----------------------------------------------|--|--|--|--|--|
| | | All C | Cases | Misde | meanor | Fel | lony | | | | | |
| Demographic | Cohort | Total Cases | % of Total | Total Cases | % of Total for Case Type Group | Total Cases | % of Total for Case Type Group | | | | | |
| Age Group | 17 | 7 | 100% | 4 | 100% | 3 | 100% | | | | | |
| Race/Ethnicity | Hispanic | 1 | 33% | 0 | - | 1 | 100% | | | | | |
| | White | 2 | 67% | 2 | 100% | 0 | - | | | | | |
| | Unknown | 4 | - | 2 | - | 2 | - | | | | | |
| Sex | Male | 5 | 100% | 3 | 100% | 2 | 100% | | | | | |
| | Unknown | 2 | - | 1 | - | 1 | - | | | | | |
| District Total | | 7 | 100% | 4 | 57% | 3 | 43% | | | | | |

| Juveniles Prosecuted in Adult Criminal Court by Case Type, County and Age Group | | | | | | | | | | | |
|---------------------------------------------------------------------------------------|-------------------------|--------------|---------|-------------|--------|--|--|--|--|--|--|
| County | Age Group | All Cases | Traffic | Misdemeanor | Felony | | | | | | |
| | Group | # | # | # | # | | | | | | |
| Box Butte | 17 | 1 | 0 | 1 | 0 | | | | | | |
| Scotts Bluff | Scotts Bluff 17 6 0 3 3 | | | | | | | | | | |
| District Total | l | 7 | 0 | 4 | 3 | | | | | | |

| Juveniles Prosecuted in Adult Criminal Court by Case Type, County and Sex | | | | | | | | | | |
|---------------------------------------------------------------------------------|---------|--------------|---------|-------------|--------|--|--|--|--|--|
| County | Sex | All Cases | Traffic | Misdemeanor | Felony | | | | | |
| | | # | # | # | # | | | | | |
| Box Butte | Male | 1 | 0 | 1 | 0 | | | | | |
| C 11 D 11 | Male | 4 | 0 | 2 | 2 | | | | | |
| Scotts Bluff | Unknown | 2 | 0 | 1 | 1 | | | | | |
| District Tota | ι | 7 | 0 | 4 | 3 | | | | | |

Juveniles Prosecuted in Adult Criminal Court by Case Type, County and Race/Ethnicity All Felony Misdemeanor Cases County Race # # # Box Butte Unknown 1 0 1 Hispanic 0 1 Scotts Bluff White 0 Unknown 3 1 2 7 4 3 District Total

District 12

Part (b) Juveniles Prosecuted in Adult Criminal Court - Sentence

Nebraska Revised Statute 24-1007 (b) Juveniles prosecuted in adult criminal court for felonies, misdemeanors, and traffic offenses. The information shall include juveniles sentenced to terms in adult jails and prisons and juveniles placed on adult probation.

Juveniles Prosecuted in Adult Criminal Court tables include criminal and traffic cases in county court and criminal cases in district court that reached the point of sentencing in 2021. All sentencing types are included where multiple sentencing types occur within a case (ex. probation/jail). Youth who are sentenced to probation in Adult Court are supervised by Adult Probation. Average age at judgment is the mean calculated for each cohort at the time of their judgment date.

| | Juveniles Prosecuted in Adult Criminal Court by Sentencing District | | | | | | | | | | | |
|----------------|---------------------------------------------------------------------|--------------------|---------------|--------------------------------|--------------------|----------------|--------------------------------|--------------------|----------------|--------------------------------|--------------------|----------------|
| | | Total C | ases | Р | robation | | | Jail | | Prison | | |
| Demographic | Cohort | Number of Cases | % of Total | Average Age at Judgement | Number of Cases | % of Cohort | Average Age at Judgement | Number of Cases | % of Cohort | Average Age at Judgement | Number of Cases | % of Cohort |
| Age Group | 17 | 7 | 100% | 18 | 4 | 57% | 18 | 3 | 43% | 18 | 0 | 0% |
| C | Male | 5 | 100% | 18 | 4 | 57% | 18 | 1 | 43% | 18 | 0 | 0% |
| Sex | Unknown | 2 | 0% | 18 | 0 | 57% | 18 | 2 | 43% | 18 | 0 | 0% |
| | Hispanic | 1 | 33% | 20 | 0 | 57% | 20 | 1 | 43% | 20 | 0 | 0% |
| Race/Ethnicity | Unknown | 4 | 0% | 19 | 2 | 57% | 19 | 2 | 43% | 19 | 0 | 0% |
| | White | 2 | 67% | 17 | 2 | 57% | 17 | 0 | 43% | 17 | 0 | 0% |
| District Total | District Total 7 100% 18 4 57% 18 3 43% 18 0 0% | | | | | | | | 0% | | | |

| | Juveniles Prosecuted in Adult Criminal Court by Sentence, County and Age Group | | | | | | | | | | | |
|-------------------------------|-----------------------------------------------------------------------------------|----------------|--------------------------------|--------------------|--------------------------------|--------------------|--------------------------------|--------------------|--|--|--|--|
| | ^ | Total Cases | Proba | tion | Jai | l | Prison | | | | | |
| County | County Age Group | | Average Age at Judgement | Number of Cases | Average Age at Judgement | Number of Cases | Average Age at Judgement | Number of Cases | | | | |
| Box Butte | 17 | 1 | 18 | 1 | 18 | 0 | 18 | 0 | | | | |
| Scotts Bluff 17 6 18 3 18 3 0 | | | | | | | | 0 | | | | |
| District Tota | l | 7 | 18 | 4 | 18 | 3 | 18 | 0 | | | | |

| | Juveniles Prosecuted in Adult Criminal Court by Sentence, County and Sex | | | | | | | | | | | |
|---------------|-----------------------------------------------------------------------------|--------------------|--------------------------------|--------------------|--------------------------------|--------------------|--------------------------------|--------------------|--|--|--|--|
| | | Total Cases | Proba | tion | Jai | l | Prison | | | | | |
| County | Sex | Number of Cases | Average Age at Judgement | Number of Cases | Average Age at Judgement | Number of Cases | Average Age at Judgement | Number of Cases | | | | |
| Box Butte | Male | 1 | 18 | 1 | 18 | 0 | 18 | 0 | | | | |
| Scotts Bluff | Male | 4 | 18 | 3 | 18 | 1 | 18 | 0 | | | | |
| Scotts Bluff | Unknown | 2 | 18 | 0 | 18 | 2 | 18 | 0 | | | | |
| District Tota | l | 7 | 18 | 4 | 18 | 3 | 18 | 0 | | | | |

| | Juveniles Prosecuted in Adult Criminal Court by Sentence, County and Race/Ethnicity | | | | | | | | | | | |
|----------------|----------------------------------------------------------------------------------------|--------------------|--------------------------------|--------------------|--------------------------------|--------------------|--------------------------------|--------------------|--|--|--|--|
| County Race | | Total Cases | Probation | | Jai | l | Prison | | | | | |
| | | Number of Cases | Average Age at Judgement | Number of Cases | Average Age at Judgement | Number of Cases | Average Age at Judgement | Number of Cases | | | | |
| Box Butte | Unknown | 1 | 18 | 1 | 18 | 0 | 18 | 0 | | | | |
| | Hispanic | 1 | 20 | 0 | 20 | 1 | 20 | 0 | | | | |
| Scotts Bluff | Scotts Bluff White | | 17 | 2 | 17 | 0 | 17 | 0 | | | | |
| | Unknown | 3 | 19 | 1 | 19 | 2 | 19 | 0 | | | | |
| District Total | l | 7 | 18 | 4 | 18 | 3 | 18 | 0 | | | | |

District 12

Part (c) Motions to Transfer Cases and Cases Transferred

Nebraska Revised Statute 24-1007 (c) The number of motions to transfer and the number of cases transferred to adult court from juvenile court and from adult criminal court to juvenile court.

The data represents motions to transfer filed in 2021 and transfers between court types which occurred in 2021. Therefore, the exact same subset of cases may not be represented in both columns. There can be multiple motions to transfer within a single case which, if filed in the same calendar year, would all be included in the counts below. Some cases may have a motion to transfer, but no transfer actually occurs.

| | Motions to Transfer Courts and Transfers District | | | | | | | | | | | |
|----------------|---------------------------------------------------|---------------------------------------------|---------------|------------------------------|---------------|---------------------------------------------|---------------|---------------------------|---------------|--|--|--|
| | | Juvenile Court to Adult Court | | | | Adu | lt Court | to Juvenile Cour | t | | | |
| Demographic | Cohort | Motion to Transfer Juv to Adult | % of Total | Transfers Juv to Adult | % of Total | Motion to Transfer Adult to Juv | % of Total | Transfers Adult to Juv | % of Total | | | |
| | 14-15 | 0 | - | 0 | - | 0 | - | 4 | 40% | | | |
| Age Group | 16 | 0 | - | 0 | - | 1 | 25% | 3 | 30% | | | |
| | 17 | 0 | - | 0 | - | 3 | 75% | 3 | 30% | | | |
| | Hispanic | 0 | - | 0 | - | 0 | - | 7 | 70% | | | |
| Race/Ethnicity | White | 0 | - | 0 | - | 2 | 100% | 3 | 30% | | | |
| | Unknown | 0 | - | 0 | - | 2 | - | 0 | - | | | |
| | Female | 0 | - | 0 | - | 0 | - | 5 | 50% | | | |
| Sex | Male | 0 | - | 0 | - | 2 | 100% | 5 | 50% | | | |
| | Unknown | 0 | - | 0 | - | 2 | - | 0 | - | | | |
| District Total | | 0 | - | 0 | - | 4 | - | 10 | - | | | |

| М | Motions to Transfer Courts and Transfers, County and Age Group | | | | | | | | | |
|---------------|-------------------------------------------------------------------|--------------------------|------------------------|----------------------------------|---------------------|--|--|--|--|--|
| | | - | e Court to It Court | Adult Court to Juvenile Court | | | | | | |
| County | Age Group | Motion to Transfer | Cases Transfered | Motion to Transfer | Cases Transfered | | | | | |
| Cheyenne | 17 | 0 | 0 | 1 | 0 | | | | | |
| | 14-15 | 0 | 0 | 0 | 4 | | | | | |
| Scotts Bluff | 16 | 0 | 0 | 1 | 3 | | | | | |
| | 17 | 0 | 0 | 2 | 3 | | | | | |
| District Tota | l | 0 | 0 | 4 | 10 | | | | | |

| ı | Motions to Transfer Courts and Transfers, County and Sex | | | | | | | | | |
|---------------|-------------------------------------------------------------|--------------------------|------------------------|----------------------------------|---------------------|--|--|--|--|--|
| | | _ | e Court to It Court | Adult Court to Juvenile Court | | | | | | |
| County | Sex | Motion to Transfer | Cases Transfered | Motion to Transfer | Cases Transfered | | | | | |
| Cheyenne | Unknown | 0 | 0 | 1 | 0 | | | | | |
| | Female | 0 | 0 | 0 | 5 | | | | | |
| Scotts Bluff | Male | 0 | 0 | 2 | 5 | | | | | |
| | Unknown | 0 | 0 | 1 | 0 | | | | | |
| District Tota | l | 0 | 0 | 4 | 10 | | | | | |

| ١ | Motions to Transfer Courts and Transfers, County and Race/Ethnicity | | | | | | | | | | |
|---------------|------------------------------------------------------------------------|---|------------------------|----------------------------------|----|--|--|--|--|--|--|
| | | | e Court to It Court | Adult Court to Juvenile Court | | | | | | | |
| County | Race/ Ethnicity | | | | | | | | | | |
| Cheyenne | Unknown | 0 | 0 | 1 | 0 | | | | | | |
| | Hispanic | 0 | 0 | 0 | 7 | | | | | | |
| Scotts Bluff | Scotts Bluff White | | 0 | 2 | 3 | | | | | | |
| | Unknown | 0 | 0 | 1 | 0 | | | | | | |
| District Tota | l | 0 | 0 | 4 | 10 | | | | | | |

District 12

Part (d) Juvenile Probation Activity

Nebraska Revised Statute 24-1007 (d) Juveniles placed on juvenile probation, the number of juveniles on probation in out-of-home care, the number of juveniles completing probation, the number of motions to revoke probation and probation revocations, and the average length of time on probation.

The Juvenile Probation Activity - Youth data is provided from the Administrative Office of Probation's case management system, Nebraska Probation Application for Community Safety (NPACS). The table reports the number and percent of youth with various activity during the year. Youth are counted once in each category, regardless of the number of out-of-home placements, motions to revoke, or cases they may have in the year. Age groups are calculated specific to the activity as footnoted.

| | Juvenile Probation Activity District | | | | | | | | | | |
|----------------|--------------------------------------|----------------|---------------|----------------------|---------------|-------------------------|---------------|--|--|--|--|
| Demographic | Cohort | Place Proba | | Out- hor Place | ne | Satisfactory Release | | | | | |
| | | # of Youth | % of Total | # of Youth | % of Total | # of Youth | % of Total | | | | |
| | 11-13 | 44 | 14% | 12 | 12% | 56 | 13% | | | | |
| | 14-15 | 84 | 28% | 30 | 29% | 150 | 34% | | | | |
| Age Group | 16 | 80 | 26% | 20 | 19% | 102 | 23% | | | | |
| | 17 | 78 | 26% | 28 | 27% | 114 | 26% | | | | |
| | 18 | 18 | 6% | 14 | 13% | 18 | 4% | | | | |
| Sex | Female | 108 | 36% | 38 | 37% | 132 | 30% | | | | |
| Sex | Male | 196 | 64% | 66 | 63% | 308 | 70% | | | | |
| | Black | 8 | 3% | 6 | 6% | 16 | 4% | | | | |
| Dana | Indian | 56 | 18% | 24 | 23% | 110 | 25% | | | | |
| Race | Other | 104 | 34% | 22 | 21% | 118 | 27% | | | | |
| | White | 136 | 45% | 52 | 50% | 196 | 45% | | | | |
| Ethnicity | Hispanic | 142 | 47% | 46 | 44% | 168 | 38% | | | | |
| Ethnicity | Not Hispanic | 162 | 53% | 58 | 56% | 272 | 62% | | | | |
| District Total | | 304 | 100% | 104 | 100% | 440 | 100% | | | | |

^{1.} Age at which the probation term began. 2. Age at the first admission to out-of-home placement. 3. Age as of the file date for motion to revoke. 4. Age as of the disposition date for motion to revoke. 5. Age as of the disposition date for discharge from probation.

| | Juvenile Probation Activity District | | | | | | | | | | |
|-----------------|--------------------------------------|----------------|---------------|-----------------------|---------------|-----------------|---------------|--|--|--|--|
| County | Age | Place Proba | | Out- hor Placer | me | Satisfa Rele | - | | | | |
| | Group | # of Youth | % of Total | # of Youth | % of Total | # of Youth | % of Total | | | | |
| | 11-13 | 4 | 1% | 2 | 2% | 4 | 1% | | | | |
| Pov Putto | 14-15 | 4 | 1% | 6 | 6% | 2 | 0% | | | | |
| Box Butte | 16 | 2 | 1% | 0 | 0% | 0 | 0% | | | | |
| | 17 | 4 | 1% | 2 | 2% | 2 | 0% | | | | |
| | 14-15 | 0 | 0% | 0 | 0% | 8 | 2% | | | | |
| Chavanna | 16 | 8 | 3% | 4 | 4% | 4 | 1% | | | | |
| Cheyenne | 17 | 8 | 3% | 2 | 2% | 6 | 1% | | | | |
| | 18 | 4 | 1% | 0 | 0% | 2 | 0% | | | | |
| | 11-13 | 0 | 0% | 0 | 0% | 4 | 1% | | | | |
| | 14-15 | 6 | 2% | 0 | 0% | 34 | 8% | | | | |
| Dawes | 16 | 4 | 1% | 6 | 6% | 4 | 1% | | | | |
| | 17 | 2 | 1% | 0 | 0% | 4 | 1% | | | | |
| | 18 | 2 | 1% | 2 | 2% | 0 | 0% | | | | |
| Deuel | 16 | 0 | 0% | 0 | 0% | 2 | 0% | | | | |
| Deuel | 17 | 0 | 0% | 2 | 2% | 0 | 0% | | | | |
| Garden | 11-13 | 6 | 2% | 0 | 0% | 4 | 1% | | | | |
| | 14-15 | 4 | 1% | 0 | 0% | 4 | 1% | | | | |
| Kimball | 17 | 0 | 0% | 0 | 0% | 4 | 1% | | | | |
| | 18 | 0 | 0% | 2 | 2% | 2 | 0% | | | | |
| | 11-13 | 2 | 1% | 0 | 0% | 2 | 0% | | | | |
| | 14-15 | 2 | 1% | 0 | 0% | 0 | 0% | | | | |
| Morrill | 16 | 2 | 1% | 0 | 0% | 8 | 2% | | | | |
| | 17 | 2 | 1% | 0 | 0% | 2 | 0% | | | | |
| | 18 | 0 | 0% | 0 | 0% | 2 | 0% | | | | |
| | 11-13 | 32 | 11% | 10 | 10% | 42 | 10% | | | | |
| | 14-15 | 68 | 22% | 24 | 23% | 98 | 22% | | | | |
| Scotts Bluff | 16 | 62 | 20% | 10 | 10% | 70 | 16% | | | | |
| 2.0 | 17 | 62 | 20% | 22 | 21% | 96 | 22% | | | | |
| | 18 | 12 | 4% | 10 | 10% | 12 | 3% | | | | |

| | Juvenile Probation Activity District | | | | | | | | | | |
|----------------------------------|-----------------------------------------|----------------|---------------|------------------------------|---------------|-------------------------|---------------|--|--|--|--|
| County | Age | Place Proba | | Out-of- home Placement | | Satisfactory Release | | | | | |
| | Group | # of Youth | % of Total | # of Youth | % of Total | # of Youth | % of Total | | | | |
| Sheridan | 14-15 | 0 | 0% | 0 | 0% | 4 | 1% | | | | |
| Sileridan | 16 | 2 | 1% | 0 | 0% | 14 | 3% | | | | |
| District Total 304 100% 104 100% | | | | | | | 100% | | | | |

| | Juvenile Probation Activity District | | | | | | | | | | |
|----------------|--------------------------------------|------------------------|---------------|------------------------------|---------------|-------------------------|---------------|--|--|--|--|
| County | Sex | Placed on Probation | | Out-of- home Placement | | Satisfactory Release | | | | | |
| | | # of Youth | % of Total | # of Youth | % of Total | # of Youth | % of Total | | | | |
| Box Butte | Female | 4 | 1% | 2 | 2% | 0 | 0% | | | | |
| box butte | Male | 10 | 3% | 8 | 8% | 8 | 2% | | | | |
| Chavanna | Female | 8 | 3% | 2 | 2% | 8 | 2% | | | | |
| Cheyenne | Male | 12 | 4% | 4 | 4% | 12 | 3% | | | | |
| Dawas | Female | 6 | 2% | 4 | 4% | 12 | 3% | | | | |
| Dawes | Male | 8 | 3% | 4 | 4% | 34 | 8% | | | | |
| Deuel | Female | 0 | 0% | 2 | 2% | 2 | 0% | | | | |
| Garden | Male | 6 | 2% | 0 | 0% | 4 | 1% | | | | |
| Kimball | Female | 2 | 1% | 2 | 2% | 2 | 0% | | | | |
| Kimball | Male | 2 | 1% | 0 | 0% | 8 | 2% | | | | |
| Morrill | Male | 8 | 3% | 0 | 0% | 14 | 3% | | | | |
| Caatta Diviff | Female | 88 | 29% | 26 | 25% | 108 | 25% | | | | |
| Scotts Bluff | Male | 148 | 49% | 50 | 48% | 210 | 48% | | | | |
| Sheridan | Male | 2 | 1% | 0 | 0% | 18 | 4% | | | | |
| District Total | l | 304 | 100% | 104 | 100% | 440 | 100% | | | | |

| | Juv | enile P | robati Distric | | ivity | | |
|----------------|--------|----------------|-------------------|----------------------|---------------|-----------------|---------------|
| County | Race | Place Proba | | Out- hor Place | me | Satisfa Rele | |
| | | # of Youth | % of Total | # of Youth | % of Total | # of Youth | % of Total |
| | Indian | 6 | 2% | 4 | 4% | 4 | 1% |
| Box Butte | White | 8 | 3% | 4 | 4% | 4 | 1% |
| | Black | 0 | 0% | 2 | 2% | 0 | 0% |
| Cheyenne | White | 20 | 7% | 6 | 6% | 20 | 5% |
| | Indian | 8 | 3% | 8 | 8% | 34 | 8% |
| Dawes | Other | 2 | 1% | 0 | 0% | 2 | 0% |
| | White | 4 | 1% | 0 | 0% | 10 | 2% |
| Deuel | White | 0 | 0% | 2 | 2% | 2 | 0% |
| Garden | White | 6 | 2% | 0 | 0% | 4 | 1% |
| Kimball | Other | 0 | 0% | 0 | 0% | 2 | 0% |
| Kimball | White | 4 | 1% | 2 | 2% | 8 | 2% |
| N.A. aurill | Other | 4 | 1% | 0 | 0% | 8 | 2% |
| Morrill | White | 4 | 1% | 0 | 0% | 6 | 1% |
| | Black | 8 | 3% | 4 | 4% | 16 | 4% |
| Scotts Bluff | Indian | 40 | 13% | 12 | 12% | 54 | 12% |
| SCOULS BLUTT | Other | 98 | 32% | 22 | 21% | 106 | 24% |
| | White | 90 | 30% | 38 | 37% | 142 | 32% |
| Sheridan | Indian | 2 | 1% | 0 | 0% | 18 | 4% |
| District Total | l | 304 | 100% | 104 | 100% | 440 | 100% |

| | Juven | ile Prol Dis | oation trict | Activit | у | | |
|---------------|--------------|-----------------|-----------------|----------------------|---------------|-------------------------|---------------|
| County | Ethnicity | Place Proba | | Out- hor Place | me | Satisfactory Release | |
| | | # of Youth | % of Total | # of Youth | % of Total | # of Youth | % of Total |
| Box Butte | Hispanic | 2 | 1% | 4 | 4% | 0 | 0% |
| BOX Butte | Not Hispanic | 12 | 4% | 6 | 6% | 8 | 2% |
| Chavana | Hispanic | 2 | 1% | 0 | 0% | 2 | 0% |
| Cheyenne | Not Hispanic | 18 | 6% | 6 | 6% | 18 | 4% |
| Dawas | Hispanic | 2 | 1% | 0 | 0% | 2 | 0% |
| Dawes | Not Hispanic | 12 | 4% | 8 | 8% | 44 | 10% |
| Deuel | Hispanic | 0 | 0% | 2 | 2% | 2 | 0% |
| Caudan | Hispanic | 2 | 1% | 0 | 0% | 0 | 0% |
| Garden | Not Hispanic | 4 | 1% | 0 | 0% | 4 | 1% |
| Kimball | Hispanic | 0 | 0% | 0 | 0% | 2 | 0% |
| Kimball | Not Hispanic | 4 | 1% | 2 | 2% | 8 | 2% |
| Morrill | Hispanic | 4 | 1% | 0 | 0% | œ | 2% |
| MOTTILL | Not Hispanic | 4 | 1% | 0 | 0% | 6 | 1% |
| Scotts Bluff | Hispanic | 128 | 42% | 40 | 38% | 152 | 35% |
| SCOLLS BIUTT | Not Hispanic | 108 | 36% | 36 | 35% | 166 | 38% |
| Sheridan | Hispanic | 2 | 1% | 0 | 0% | 0 | 0% |
| Sileridan | Not Hispanic | 0 | 0% | 0 | 0% | 18 | 4% |
| District Tota | l | 304 | 100% | 104 | 100% | 440 | 100% |

District 12

Part (d) Juvenile Probation - Youth Risk Level and Length of Probation

Nebraska Revised Statute 24-1007 (d) Juveniles placed on juvenile probation, the number of juveniles on probation in out-of-home care, the number of juveniles completing probation, the number of motions to revoke probation and probation revocations, and the average length of time on probation.

Youth Level of Service/Case Management Inventory (YLS/CMI) is an assessment tool used to systematically measure risk for recidivism and appropriate supervision intensity for youth on probation. The following table shows the classification results of youth that entered into Probation in 2021, and another set of youth that discharged from Probation in 2021. Youth that are assessed at low or moderate low risk are matched to JCBR supervision and those assessed at high or moderate high risk are matched to JCBI supervision intensity

| | Youth R | | and Le | | of Probatio | on | | |
|------------------|--------------|----------------------------------|---------------|--------------|------------------------------------|-------------------------------------------------------------------------------------------------------------------------------------------------|-------------------------------|--|
| | | Youth Sta Probati | _ | | Discharged Probation | Average Length of Probation | | |
| Demo- graphic | Cohort | JCBR/ Low/ Moderate Low | JCBI/ High | JCBR/ Low | JCBI/ High/ Moderate High | Total Youth | Avg Length of Probation | |
| | 11-13 | 14 | 30 | 14 | 14 | 28 | 4.6 | |
| | 14-15 | 30 | 54 | 36 | 44 | 80 | 7.0 | |
| Age Group | 16 | 26 | 54 | 24 | 42 | 66 | 8.4 | |
| | 17 | 28 | 50 | 52 | 42 | 94 | 10.0 | |
| | 18 | 8 | 10 | 38 | 30 | ation of Probati CBI/ igh/ derate Youth Prob 14 28 44 80 42 66 42 94 30 68 62 112 110 224 38 62 6 12 84 160 44 102 72 142 100 194 | 8.4 | |
| Sav | Female | 38 | 70 | 50 | 62 | 112 | 9.0 | |
| Sex | Male | 68 | 128 | 114 | 110 | 224 | 7.8 | |
| | Am. Indian | 20 | 36 | 24 | 38 | 62 | 10.5 | |
| Dana | Black | 4 | 4 | 6 | 6 | 12 | 6.3 | |
| Race | White | 38 | 98 | 76 | 84 | 160 | 7.6 | |
| | Other | 44 | 60 | 58 | 44 | 102 | 7.9 | |
| Ethnisit. | Hispanic | 52 | 90 | 70 | 72 | 142 | 8.1 | |
| Ethnicity | Not Hispanic | 54 | 108 | 94 | 100 | 194 | 8.3 | |
| District Tota | ıl | 106 | 198 | 164 | 172 | 336 | 8.2 | |

| | Youth | Risk Leve by Cou | | | h of Proba Group | tion | |
|----------------|--------------|----------------------------------|---------------|--------------|------------------------------------|----------------|-------------------------------|
| | | Youth Sta Probati | _ | | Discharged Probation | | ge Length robation |
| County | Age Group | JCBR/ Low/ Moderate Low | JCBI/ High | JCBR/ Low | JCBI/ High/ Moderate High | Total Youth | Avg Length of Probation |
| | 11-13 | - | 4 | - | 2 | 2 | 2.0 |
| Box Butte | 14-15 | 2 | 2 | 2 | 2 | 4 | 4.0 |
| box butte | 16 | - | 2 | - | - | 0 | - |
| | 17 | - | 4 | - | 2 | 2 | 5.0 |
| | 14-15 | 1 | - | - | 2 | 2 | 2.0 |
| Chavanna | 16 | - | 8 | 2 | 6 | 8 | 8.0 |
| Cheyenne | 17 | 4 | 4 | 6 | - | 6 | 8.0 |
| | 18 | - | 4 | - | 4 | 4 | 13.0 |
| | 14-15 | - | 6 | 2 | 2 | 4 | 6.0 |
| D | 16 | 4 | - | 4 | 4 | 8 | 8.2 |
| Dawes | 17 | 2 | - | 4 | 2 | 6 | 23.0 |
| | 18 | - | 2 | - | 2 | 2 | 31.0 |
| Deuel | 17 | - | - | - | 2 | 2 | 10.0 |
| Garden | 11-13 | 2 | 4 | 2 | 2 | 4 | 5.5 |
| IZi | 14-15 | - | 4 | 2 | 2 | 4 | 3.0 |
| Kimball | 18 | - | - | 4 | 2 | 6 | 10.7 |
| | 11-13 | - | 2 | - | 2 | 2 | 6.0 |
| | 14-15 | 2 | - | - | - | 0 | - |
| Morrill | 16 | - | 2 | - | 2 | 2 | 6.0 |
| | 17 | - | 2 | - | 2 | 2 | 4.0 |
| | 18 | - | - | 2 | - | 2 | 6.0 |
| | 11-13 | 12 | 20 | 12 | 8 | 20 | 4.6 |
| | 14-15 | 26 | 42 | 30 | 36 | 66 | 7.6 |
| Scotts Bluff | 16 | 22 | 40 | 16 | 32 | 48 | 8.7 |
| | 17 | 22 | 40 | 44 | 26 | 70 | 7.7 |
| | 18 | 8 | 4 | 30 | 24 | 54 | 7.7 |
| al 1: | 16 | - | 2 | 2 | - | 2 | 3.0 |
| Sheridan | 17 | - | - | - | 4 | 4 | 33.0 |
| District Total | l | 106 | 198 | 164 | 172 | 336 | 8.2 |

| | Youth Risk Levels and Length of Probation by County and Sex | | | | | | | | | | |
|----------------|-------------------------------------------------------------|------------------------------|---------------|--------------|--------------------------------|--------------------------------|----------------------------|--|--|--|--|
| | | _ | | | scharged from obation | Average Length of Probation | | | | | |
| County | Sex | JCBR/Low/ Moderate Low | JCBI/ High | JCBR/ Low | JCBI/High/ Moderate High | Total Youth | Avg Length of Probation | | | | |
| Box Butte | Female | - | 4 | - | - | 0 | - | | | | |
| BOX Butte | Male | 2 | 8 | 2 | 6 | 8 | 3.8 | | | | |
| Chayanna | Female | 2 | 6 | 6 | 2 | 8 | 5.8 | | | | |
| Cheyenne | Male | 2 | 10 | 2 | 10 | 12 | 10.2 | | | | |
| Dawes | Female | 2 | 4 | 4 | 4 | 8 | 13.2 | | | | |
| Dawes | Male | 4 | 4 | 6 | 6 | 12 | 15.3 | | | | |
| Deuel | Female | - | - | - | 2 | 2 | 10.0 | | | | |
| Garden | Male | 2 | 4 | 2 | 2 | 4 | 5.5 | | | | |
| Kimball | Female | - | 2 | - | 2 | 2 | 8.0 | | | | |
| Kimball | Male | - | 2 | 6 | 2 | 8 | 7.5 | | | | |
| Morrill | Male | 2 | 6 | - | 6 | 6 | 5.3 | | | | |
| Cootto Diviff | Female | 34 | 54 | 40 | 50 | 90 | 9.0 | | | | |
| Scotts Bluff | Male | 56 | 92 | 94 | 74 | 168 | 6.9 | | | | |
| Sheridan | Male | - | 2 | 2 | 4 | 6 | 23.0 | | | | |
| District Total | , | 106 | 198 | 164 | 170 | 334 | 8.2 | | | | |

| | Youth R | lisk Levels by Cou | | | of Probati e | on | | |
|---------------|------------|-------------------------------------------------------------|---------------|--------------|------------------------------------|-----------------------------|-------------------------------|--|
| | | Youth Starting Youth Discharged Probation from Probation | | | | Average Length of Probation | | |
| County | Race | JCBR/ Low/ Moderate Low | JCBI/ High | JCBR/ Low | JCBI/ High/ Moderate High | Total Youth | Avg Length of Probation | |
| Box Butte | Am. Indian | - | 6 | - | 4 | 4 | 3.5 | |
| box butte | White | 2 | 6 | 2 | 2 | 4 | 4.0 | |
| Cheyenne | White | 4 | 16 | 8 | 12 | 20 | 8.4 | |
| | Am. Indian | 2 | 6 | 4 | 8 | 12 | 19.7 | |
| Dawes | White | 2 | 2 | 4 | 2 | 6 | 8.0 | |
| | Other | 2 | - | 2 | - | 2 | 3.0 | |
| Deuel | White | - | - | - | 2 | 2 | 10.0 | |
| Garden | White | 2 | 4 | 2 | 2 | 4 | 5.5 | |
| Kimball | White | - | 4 | 4 | 4 | 8 | 4.2 | |
| KIIIDall | Other | 1 | - | 2 | - | 2 | 21.0 | |
| Morrill | White | 2 | 2 | - | 4 | 4 | 5.0 | |
| MOTTILL | Other | - | 4 | 2 | 2 | 4 | 9.5 | |
| | Am. Indian | 18 | 22 | 18 | 22 | 40 | 6.6 | |
| Scotts Bluff | Black | 4 | 4 | 6 | 6 | 12 | 6.3 | |
| SCOULS BLUTT | White | 26 | 64 | 56 | 56 | 112 | 8.0 | |
| | Other | 42 | 56 | 52 | 42 | 94 | 7.6 | |
| Sheridan | Am. Indian | - | 2 | 2 | 4 | 6 | 23.0 | |
| District Tota | l | 106 | 198 | 164 | 172 | 336 | 8.2 | |

| | Y | outh Risk Leve by Co | | ength of P Ethnicity | | | | |
|----------------|--------------|------------------------------|---------------|-------------------------|--------------------------------|--------------------------------|----------------------------|--|
| | | Youth Starting | ; Probation | | scharged from obation | Average Length of Probation | | |
| County | Ethnicity | JCBR/Low/ Moderate Low | JCBI/ High | JCBR/ Low | JCBI/High/ Moderate High | Total Youth | Avg Length of Probation | |
| Box Butte | Hispanic | - | 2 | - | - | 0 | - | |
| BOX Butte | Not Hispanic | 2 | 10 | 2 | 6 | 8 | 3.8 | |
| Cheyenne | Hispanic | - | 2 | 2 | - | 2 | 5.0 | |
| Cheyenne | Not Hispanic | 4 | 14 | 6 | 12 | 18 | 8.8 | |
| Dawes | Hispanic | 2 | - | 2 | - | 2 | 3.0 | |
| Dawes | Not Hispanic | 4 | 8 | 8 | 10 | 18 | 15.8 | |
| Deuel | Hispanic | - | - | - | 2 | 2 | 10.0 | |
| Garden | Hispanic | - | 2 | - | - | 0 | - | |
| Garden | Not Hispanic | 2 | 2 | 2 | 2 | 4 | 5.5 | |
| Kimball | Hispanic | - | - | 2 | - | 2 | 21.0 | |
| KIMDall | Not Hispanic | - | 4 | 4 | 4 | 8 | 4.2 | |
| Morrill | Hispanic | - | 4 | 2 | 2 | 4 | 9.5 | |
| Morrill | Not Hispanic | 2 | 2 | 2 | 4 | 6 | 5.3 | |
| Scotts Bluff | Hispanic | 50 | 78 | 62 | 68 | 130 | 7.9 | |
| Scotts Bluff | Not Hispanic | 40 | 68 | 68 | 58 | 126 | 7.2 | |
| Sheridan | Hispanic | - | 2 | - | - | 0 | - | |
| Sneridan | Not Hispanic | - | - | 2 | 4 | 6 | 23.0 | |
| District Total | | 106 | 198 | 164 | 172 | 336 | 8.2 | |

District 12

Part (e) Juveniles Access to Counsel

Nebraska Revised Statute 24-1007 (e) juveniles with and without access to counsel in juvenile and adult court, both appointed and retained.

The Juveniles Access to Counsel table displays the percent of juveniles represented by an attorney in criminal cases from county court and district court and juvenile cases from county court and separate juvenile court. Data includes new cases filed and cases transferred from one county to another during calendar year 2021. Cases filed in 2021 may not have reached the sentencing/adjudication stage of proceedings. Cases for juveniles ages 13 and below must be filed and stay in juvenile court.

| | | | Juvenile . | Access to District | | el | | | | |
|-------------------|------------|-------------------------------------|-------------------------|-----------------------|-------------------|-------------------------------------|-------------------------|-------------------|-------------------|--|
| | | | Criminal C | ourt Cases | | Juvenile Court Cases | | | | |
| Demographic | Cohort | Total Criminal Court Cases | # Without Counsel | # With Counsel | % With Counsel | Total Juvenile Court Cases | # Without Counsel | # With Counsel | % With Counsel | |
| | 11-13 | 4 | 4 | 0 | 0% | 62 | 19 | 43 | 69% | |
| Aga Graup | 14-15 | 7 | 7 | 0 | 0% | 171 | 68 | 103 | 60% | |
| Age Group | 16 | 13 | 9 | 4 | 31% | 131 | 45 | 86 | 66% | |
| | 17 | 57 | 35 | 22 | 39% | 127 | 46 | 81 | 64% | |
| | Female | 17 | 16 | 1 | 6% | 163 | 65 | 98 | 60% | |
| Sex | Male | 50 | 32 | 18 | 36% | 310 | 106 | 204 | 66% | |
| | Unknown | 14 | 7 | 7 | 50% | 18 | 7 | 11 | 61% | |
| | Am. Indian | 5 | 5 | 0 | 0% | 49 | 15 | 34 | 69% | |
| | Black | - | - | - | - | 1 | 1 | 0 | 0% | |
| Daga (Ethaniaita) | Hispanic | 19 | 10 | 9 | 47% | 57 | 17 | 40 | 70% | |
| Race/Ethnicity | White | 38 | 28 | 10 | 26% | 120 | 43 | 77 | 64% | |
| | Other | - | - | - | - | 2 | 0 | 2 | 100% | |
| | Unknown | 19 | 12 | 7 | 37% | 262 | 102 | 160 | 61% | |
| District Total | | 81 | 55 | 26 | 32% | 491 | 178 | 313 | 64% | |

| | | | | ile Acces ounty an | | | | | |
|--------------|--------------|-------------------------------------|-------------------------|-----------------------|-------------------|-------------------------------------|-------------------------|---------------------------------------------------------------------------------------------------------------------------------------------------------------------------------------------------------------------------------------------------------------------------------------------------------------------------------------------------------------------------------------------------------------------------------------------------|-------------------|
| | | | Criminal C | | | | Juvenile C | ourt Cases | |
| County | Age Group | Total Criminal Court Cases | # Without Counsel | # With Counsel | % With Counsel | Total Juvenile Court Cases | # Without Counsel | # With Counsel | % With Counsel |
| Banner | 17 | 2 | 2 | 0 | 0% | - | - | - | 1 |
| | 11-13 | 1 | 1 | 0 | 0% | 7 | 3 | 4 | 57% |
| Box Butte | 14-15 | - | - | - | - | 18 | 4 | 14 | 78% |
| Box Butte | 16 | 2 | 2 | 0 | 0% | 21 | 5 | 16 | 76% |
| | 17 | 2 | 2 | 0 | 0% | 14 | 6 | 8 | 57% |
| | 11-13 | - | - | - | - | 1 | 0 | 1 | 100% |
| Cl | 14-15 | - | - | - | - | 2 | 0 | 2 | 100% |
| Cheyenne | 16 | - | - | - | - | 5 | 0 | 5 | 100% |
| | 17 | 7 | 3 | 4 | 57% | 12 | 0 | 12 | 100% |
| | 11-13 | 1 | 1 | 0 | 0% | 5 | 2 | 3 | 60% |
| _ | 14-15 | - | - | - | - | 21 | 9 | 12 | 57% |
| Dawes | 16 | - | - | - | - | 8 | 6 | 2 | 25% |
| | 17 | 2 | 2 | 0 | 0% | 13 | 7 | 6 | 46% |
| Deuel | 16 | 1 | 1 | 0 | 0% | 1 | 0 | 1 | 100% |
| | 11-13 | - | - | - | - | 3 | 0 | 3 | 100% |
| Garden | 14-15 | 1 | 1 | 0 | 0% | - | - | - | - |
| | 17 | 1 | 1 | 0 | 0% | - | - | - | - |
| Grant | 16 | - | - | - | - | 1 | 1 | 0 | 0% |
| | 14-15 | - | - | - | - | 2 | 0 | 2 | 100% |
| Kimball | 17 | 4 | 4 | 0 | 0% | - | - | - | - |
| | 11-13 | 1 | 1 | 0 | 0% | 3 | 1 | 2 | 67% |
| | 14-15 | - | - | - | - | 8 | 1 | 7 | 88% |
| Morrill | 16 | - | - | - | - | 6 | 2 | 4 | 67% |
| | 17 | 1 | 1 | 0 | 0% | 6 | 3 | 3 | 50% |
| | 11-13 | - | - | - | - | 40 | 11 | 29 | 72% |
| | 14-15 | 6 | 6 | 0 | 0% | 113 | 50 | 63 | 56% |
| Scotts Bluff | 16 | 9 | 5 | 4 | 44% | 86 | 28 | 58 | 67% |
| | 17 | 37 | 19 | 18 | 49% | 76 | 27 | 4 14 5 16 6 8 0 1 0 2 0 5 0 12 2 3 9 12 6 2 7 6 0 1 0 3 - - 1 0 0 2 - - 1 2 1 7 2 4 3 3 11 29 50 63 28 58 | 64% |
| Sheridan | 11-13 | 1 | 1 | 0 | 0% | 3 | 2 | 1 | 33% |

| | Juvenile Access to Counsel by County and Age Group | | | | | | | | | | | |
|----------------------|----------------------------------------------------|-------------------------------------|-------------------------|-------------------|-------------------|-------------------------------------|-------------------------|-------------------|-------------------|--|--|--|
| | | | Criminal C | ourt Cases | | | Juvenile C | ourt Cases | | | | |
| County | Age Group | Total Criminal Court Cases | # Without Counsel | # With Counsel | % With Counsel | Total Juvenile Court Cases | # Without Counsel | # With Counsel | % With Counsel | | | |
| | 14-15 | - | - | - | - | 7 | 4 | 3 | 43% | | | |
| Sheridan | 16 | 1 | 1 | 0 | 0% | 3 | 3 | 0 | 0% | | | |
| 17 1 1 0 0% 6 3 3 50 | | | | | | | | | | | | |
| District Tota | l | 81 | 55 | 26 | 32% | 491 | 178 | 313 | 64% | | | |

| | | | | e Access County a | | sel | | | |
|----------------|---------|-------------------------------------|-------------------------|----------------------|-------------------|-------------------------------------|-------------------------|-------------------|-------------------|
| | | | Criminal C | ourt Cases | | | Juvenile C | ourt Cases | |
| County | Sex | Total Criminal Court Cases | # Without Counsel | # With Counsel | % With Counsel | Total Juvenile Court Cases | # Without Counsel | # With Counsel | % With Counsel |
| Banner | Male | 2 | 2 | 0 | 0% | - | - | - | - |
| | Female | 2 | 2 | 0 | 0% | 23 | 5 | 18 | 78% |
| Box Butte | Male | 3 | 3 | 0 | 0% | 36 | 13 | 23 | 64% |
| | Unknown | - | - | - | - | 1 | 0 | 1 | 100% |
| | Female | 2 | 1 | 1 | 50% | 6 | 0 | 6 | 100% |
| Cheyenne | Male | - | - | - | - | 14 | 0 | 14 | 100% |
| | Unknown | 5 | 2 | 3 | 60% | - | - | - | - |
| | Female | - | - | - | - | 21 | 10 | 11 | 52% |
| Dawes | Male | 3 | 3 | 0 | 0% | 26 | 14 | 12 | 46% |
| Deuel | Male | 1 | 1 | 0 | 0% | 1 | 0 | 1 | 100% |
| Canalan | Male | 1 | 1 | 0 | 0% | 3 | 0 | 3 | 100% |
| Garden | Unknown | 1 | 1 | 0 | 0% | - | - | - | - |
| Grant | Male | - | - | - | - | 1 | 1 | 0 | 0% |
| Kinah all | Female | 2 | 2 | 0 | 0% | 1 | 0 | 1 | 100% |
| Kimball | Male | 2 | 2 | 0 | 0% | 1 | 0 | 1 | 100% |
| N.4!!! | Female | - | - | - | - | 3 | 1 | 2 | 67% |
| Morrill | Male | 2 | 2 | 0 | 0% | 20 | 6 | 14 | 70% |
| | Female | 9 | 9 | 0 | 0% | 102 | 44 | 58 | 57% |
| Scotts Bluff | Male | 36 | 18 | 18 | 50% | 196 | 65 | 131 | 67% |
| | Unknown | 7 | 3 | 4 | 57% | 17 | 7 | 10 | 59% |
| | Female | 2 | 2 | 0 | 0% | 7 | 5 | 2 | 29% |
| Sheridan | Male | - | - | - | - | 12 | 7 | 5 | 42% |
| | Unknown | 1 | 1 | 0 | 0% | - | - | - | - |
| District Total | l | 81 | 55 | 26 | 32% | 491 | 178 | 313 | 64% |

| | | | Juvenile by Count | Access ty and Ra | | | | | |
|---------------|--------------------|-------------------------------------|-------------------------|---------------------|-------------------|-------------------------------------|-------------------------|-------------------|-------------------|
| | | | Criminal C | ourt Cases | | | Juvenile C | ourt Cases | |
| County | Race/ Ethnicity | Total Criminal Court Cases | # Without Counsel | # With Counsel | % With Counsel | Total Juvenile Court Cases | # Without Counsel | # With Counsel | % With Counsel |
| Banner | White | 1 | 1 | 0 | 0% | - | - | - | - |
| Danner | Unknown | 1 | 1 | 0 | 0% | - | - | - | - |
| | Am. Indian | 1 | 1 | 0 | 0% | 12 | 1 | 11 | 92% |
| Box Butte | Hispanic | - | - | - | - | 3 | 1 | 2 | 67% |
| box butte | White | 3 | 3 | 0 | 0% | 26 | 9 | 17 | 65% |
| | Unknown | 1 | 1 | 0 | 0% | 19 | 7 | 12 | 63% |
| | Hispanic | - | - | - | - | 1 | 0 | 1 | 100% |
| Cheyenne | White | 2 | 1 | 1 | 50% | 16 | 0 | 16 | 100% |
| | Unknown | 5 | 2 | 3 | 60% | 3 | 0 | 3 | 100% |
| | Am. Indian | 1 | 1 | 0 | 0% | 18 | 2 | 16 | 89% |
| Dawes | Hispanic | - | - | - | - | 1 | 1 | 0 | 0% |
| Davves | White | 1 | 1 | 0 | 0% | 17 | 13 | 4 | 24% |
| | Unknown | 1 | 1 | 0 | 0% | 11 | 8 | 3 | 27% |
| Deuel | White | 1 | 1 | 0 | 0% | 1 | 0 | 1 | 100% |
| Garden | White | - | - | - | - | 2 | 0 | 2 | 100% |
| Garden | Unknown | 2 | 2 | 0 | 0% | 1 | 0 | 1 | 100% |
| Grant | White | - | - | - | - | 1 | 1 | 0 | 0% |
| Kimball | Hispanic | 1 | 1 | 0 | 0% | - | - | - | - |
| KIITIDAU | White | 3 | 3 | 0 | 0% | 2 | 0 | 2 | 100% |
| | Hispanic | - | - | - | - | 5 | 0 | 5 | 100% |
| Morrill | White | 2 | 2 | 0 | 0% | 17 | 7 | 10 | 59% |
| | Unknown | - | - | - | - | 1 | 0 | 1 | 100% |
| | Am. Indian | 2 | 2 | 0 | 0% | 6 | 2 | 4 | 67% |
| | Black | - | - | - | - | 1 | 1 | 0 | 0% |
| Sootte Divisi | Hispanic | 18 | 9 | 9 | 50% | 47 | 15 | 32 | 68% |
| Scotts Bluff | White | 25 | 16 | 9 | 36% | 34 | 12 | 22 | 65% |
| | Other | - | - | - | - | 1 | 0 | 1 | 100% |
| | Unknown | 7 | 3 | 4 | 57% | 226 | 86 | 140 | 62% |
| Sheridan | Am. Indian | 1 | 1 | 0 | 0% | 13 | 10 | 3 | 23% |

| Juvenile Access to Counsel by County and Race/Ethnicity | | | | | | | | | |
|------------------------------------------------------------|--------------------|-------------------------------------|-------------------------|-------------------|-------------------|-------------------------------------|-------------------------|-------------------|-------------------|
| | | Criminal Court Cases | | | | Juvenile Court Cases | | | |
| County | Race/ Ethnicity | Total Criminal Court Cases | # Without Counsel | # With Counsel | % With Counsel | Total Juvenile Court Cases | # Without Counsel | # With Counsel | % With Counsel |
| Sheridan | White | - | - | - | - | 4 | 1 | 3 | 75% |
| | Other | - | - | - | - | 1 | 0 | 1 | 100% |
| | Unknown | 2 | 2 | 0 | 0% | 1 | 1 | 0 | 0% |
| District Total | | 81 | 55 | 26 | 32% | 491 | 178 | 313 | 64% |

Appendix I Nebraska Revised Statute 24-1007

Revised Statutes » Chapter 24 » 24-1007

24-1007. State Court Administrator; compile judicial workload statistics; how; juveniles in Nebraska's justice system; annual report; contents.

- (1) The State Court Administrator shall compile uniform and accurate statistics which will assist in the evaluation of judicial workloads. The judicial workload statistics shall be based on caseload numbers weighted by category of case. The judicial workload statistics shall be compiled annually for each district, county, and separate juvenile court judicial district in the state.
- (2) The State Court Administrator shall develop and provide an annual report to the Legislature and the Governor on juveniles in Nebraska's justice system. The report to the Legislature shall be provided electronically. For purposes of this section, juvenile has the same meaning as in section 43-245. The report shall include, but not be limited to, geographic and demographic information on the following:
- (a) Juveniles prosecuted in juvenile court under subdivision (1), (2), (3)(b), or (4) of section 43-247, including the total number of filings and adjudications;
- (b) Juveniles prosecuted in adult criminal court for felonies, misdemeanors, and traffic offenses. The information shall include juveniles sentenced to terms in adult jails and prisons and juveniles placed on adult probation;
- (c) The number of motions to transfer and the number of cases transferred to adult court from juvenile court and from adult criminal court to juvenile court;
- (d) Juveniles placed on juvenile probation, the number of juveniles on probation in out-of-home care, the number of juveniles completing probation, the number of motions to revoke probation and probation revocations, and the average length of time on probation;
- (e) Juveniles with and without access to counsel in juvenile and adult court, both appointed and retained; and
- (f) Rates of recidivism.

Source:

Laws 1995, LB 189, § 5;

Laws 2014, LB464, § 3.

Appendix II Probation Definitions

The Probation information was collected from the Nebraska Probation Application for community Safety (NPACS) case management system. Traditional probationers and Problem Solving Court probationers are included in this analysis. The following are explanations of the data.

- 1. Youth Level of Service/ Case Management Inventory (YLS/CMI) score: Youth Placed on Probation Initial Classification based on YLS/CMI Level provides an analysis of the number of youth whose first YLS/CMI score would place them in the Juvenile Community-Based Resource (JCBR) classification, or the Juvenile Community-Based Intervention (JCBI) classification. JCBR are commonly referred to as the low risk youth and their cases are managed accordingly, while the JCBI youth have scores of moderate high, high or very high. JCBI youth have more supervision requirements to address their high risk. Some youth do not have an YLS/CMI assessment completed before their probation is terminated. This can be due to a brief probation term, or successful completion of preadjudicated services.
- 2. Placed on Probation: the count of all youth that were formally placed on Probation between January 1 and December 31 of the previous year.
- 3. Placed Out of Home: this information is a count of all youth who were placed in an out of home placement (OHP) at some point during the calendar year. This information represents the number of youth that were out of home, not the number of placements. For example, one youth may be out of home in detention, move to a shelter and eventually transition home. The youth would be counted once even though they had two different OHP. If a youth is placed in OHP on their 19th birthday prior to being released from Probation, the youth is included in the placed at 18 years old age bracket and the appropriate gender, race and ethnicity group.
- 4. Motion to Revoke: the count of all youth that received a motion to revoke on any of their active cases in the report year. A youth may have multiple court cases being processed concurrently, but the youth would only be counted once in this report.
- 5. Revocations Only: the number of youth that had probation revoked on one or more cases. Individual youth are counted and not the number of cases that were revoked. When a motion to revoke is filed, the court has several options that they can pursue including: revoking the probation case and terminating the probation term, extending the probation term, sending the youth to YRTC and continuing probation after that placement, or dismissing the motion to revoke. For this category, only those youth whose cases were revoked and terminated in the reporting period are included. Further details regarding revocations can be found in the Juvenile Probation's Detailed Analysis.
- 6. Successful Discharge: the number of youth who were successfully discharged from Probation, during the year, on one or more court cases. Successful completion includes completion of pre-adjudication, pre-disposition, traditional probation, early release and YRTC probation. Length of Probation is provided in months. Some youth may be listed as discharged from probation without an official start date. These are youth that may have completed pre-adjudication or pre-dispositional services. These youth are not officially disposed to probation but there is a court case completion/discharge date entered because the court case is closed. Some youth will also appear to be discharged at 19 or later due to the time lapse between court proceeding and case closure. Youth can also be discharged past 19 years old if Nebraska Probation is providing interstate probation supervision.
- 7. All Discharges YLS: this information contains a listing of youth that were discharged during the report year. Age is presented at time of probation start (which may be prior to the report year), and age at time of discharge. Length of probation is displayed in months. Some youth may be listed as discharged from probation without an official start date. These are youth that may have completed pre-adjudication or pre-dispositional services. These

youth are not officially disposed to probation but there is a court case completion/discharge date entered because the court case is closed. A final YLS/CMI score and classification is also provided for any analysis on the number of youth that were discharged at each level. It is not uncommon for there to be more youth at a JCBR level discharged as opposed to JCBI. This is due to the process of stepping high risk youth down to a lower supervision level before discharging them from probation.

Age calculations

- 1. Youth placed on probation: age at which their probation term began during that calendar year.
- 2. Out of home placement: age at the first admission to out of home placement during that calendar year.
- 3. Motions to Revoke: age at which the motion to revoke was filed/created during that calendar year.
- 4. Probation Revoked: age on the date which the disposition for the motion to revoke was applied during that calendar year.
- 5. Satisfactory Release: age on the date which the disposition for discharge from probation occurred during that calendar year.
- 6. Initial Risk Level: age at which their probation term began during that calendar year. Youth are assessed just prior to or after they begin their probation term. For consistency, the age when they began their probation term was calculated.
- 7. Final Risk Level: age on the date which the disposition for discharge from probation occurred during that calendar year. Youth may be assessed within six months of their release. For consistency, the age when they were discharged from probation was calculated and reported in regards to their final risk assessment level.
- 8. Length of Probation: age on the date which the disposition for discharge from probation occurred during that calendar year.

Appendix III § 1-1001. Uniform definitions of recidivism for Nebraska State Probation and Nebraska Problem-Solving Courts

For the purpose of accurately assessing post-program recidivism across justice programs, Nebraska State Probation and Nebraska Problem-Solving Courts shall utilize the following uniform definitions of recidivism for all adults and juveniles within their respective programs.

(A) Adults:

As applied to adults, recidivism shall mean a final conviction of a Class I or II misdemeanor, a Class IV felony or above, or a Class W misdemeanor based on a violation of state law or an ordinance of any city or village enacted in conformance with state law, within 3 years of being successfully released.

(B) Juveniles:

- (1) As applied to juveniles, recidivism shall mean that within 1 year of being successfully released from a probation or problem-solving court program the juvenile has:
 - (a) an adjudication pursuant to Neb. Rev. Stat. § 43-247(1) or (2).
- (b) for a juvenile 14 years or older, a final conviction for a Class W misdemeanor based on a violation of state traffic laws or ordinances of any city or village enacted in conformance with state law; or
 - (c) a prosecution and final conviction as an adult for any crimes set forth in subsection (A) above.
- (2) For juveniles that age out of the juvenile system within 1 year of program exit and who did not recidivate post-program as juveniles, the adult definition of post-program recidivism, including any drug-related or alcohol-related conviction, shall apply.
- § 1-1001 adopted September 25, 2013.